

# **Product Catalogue 2019**







# Contents

CORPORATE SETUP	The Emak Group Outdoor Power Equipment	4 6
LOW-LEVEL ENVIRONMENTAL IMPACT WORK	Battery-powered products	14
CUTTING AND PRUNING	Chainsaws and Pruners Hedgetrimmers	22 38
CUTTING GRASS	Brushcutters Lawnmowers Flail mowers Garden Tractors	44 74 88 92
TREATMENTS AND IRRIGATION	Water Pumps Backpack Mistblowers Backpack Sprayers	104 108 112
PREPARING THE GROWN	Rotary Tillers Earth Augers	118 122
CLEANING	Blowers and Vacuum Cleaners High-pressure Washers	126 130
TRANSPORTING	Transporters	138
SAFETY AND ACCESSORIES	Protective Clothing Lubricant and sundry Accessories	142 152

# Symbols

Easy	EasyOn User-friendly starting system ensures a smooth pick-up of the engine with no kickback, and limits the number of pulls required.	<i><b>₽iK-GO</b></i>	<b>iK-GO</b> Emak engine with electric starter running on a rechargeable battery.
	Decompressor The compression ratio in the cylinder reduces when the starter is pushed in, allowing the engine to be started with less effort.		InstartIS Briggs & Stratton engine with electric starter running on a rechargeable battery.
and the second sec	Lateral chain tensioner This device simplifies tensioning adjustments while avoiding any contact with the chain.	REAL START	ReadyStart System that automatically detects the engine temperature and feeds the optimal quantity of fuel to the carburettor. No need for primer or closing of the choke.
<b>OnBoard</b>	OnBoard Clutch Reduces the risk of the clutch jamming and simplifies routine maintenance while also making for easier chain replacements.		3-cutting device Versatile cutting system that includes mulching, pick-up and deflector for rear discharge rear discharge (optional).
Vib Cut	VibCut An antivibration system that isolates the engine from the handles and the body of the machine, considerably reducing the vibrations transmitted to the user during operation so as to guarantee maximum comfort and easy handling.		4-cutting device Versatile cutting system that includes mulching, collection and side discharge as standard, with optional deflector for rear discharge.
SRS	SRS Safety Release System Innovative quick release system allowing the operator to step away from the machine in an instant, for maximum protection and safety.	Deck	Deck Wash Quick-fit connector for washing the cutting deck after use. Convenient and practical, it helps keeps the deck in tip-top condition at all times.
(A) Stroke	<b>4-Stroke</b> Four-stroke engines that reduce unburned hydrocarbon emissions by up to 85% and nitrogen oxide emissions by up to 65%. Tiltable through 360°, they run smoothly in any position.	Powensharp	Power Sharp Practical system that enables the chain to be sharpened in just 5 seconds without the use of tools. Simply attach the sharpening stone device onto the guide bar and operate the chain saw at maximum speed, pressing hard against the device for several seconds.
(t) AlwaysOn	AlwaysOn On/off switch that returns automatically to the "on" position after each stop, thus eliminating the risk of flooding the carburettor.	Premium Safety	Premium Safety A complete line of protective work clothing. Ensures maximum safety without restricting movement.
plus <sub>Gut</sub>	Pluscut Multifunction lawnmowers with collection or mulching system (in mulching operation the grass cuttings are finely shredded and distributed over the lawn surface where they decompose rapidly to become an efficient natural fertiliser).	ortigat Antistarius Ispare parts	Original accessories and spare parts Quality mark identifying original Emak parts and accessories. Designed to the most stringent quality standards, these items guarantee smoother operation of the machine and longer service life.

#### **Our Vision**

#### "Innovative solutions for the best customer value"

We aim to operate as one of the world's foremost players in the development, production and distribution of machines, components and accessories for gardening, agriculture, forestry and industry, with an offering of innovative products and services designed to make the work of our clients in the consumer and professional markets efficient and enjoyable, guaranteeing that they always receive the highest possible value.



#### Structure

The **Emak Group** is active in the development, production and worldwide sale of an extensive range of products for three business segments:

#### **Outdoor Power Equipment**

 products for gardening, forestry and agriculture, including brushcutters, lawnmowers, garden tractors, chainsaws, rotary tillers and rotary cultivators.

#### **Pumps and High Pressure Water Jetting**

- products for agriculture, including centrifugal and diaphragm pumps for crop spraying and weed control;
- products for industry, including pumps for industrial applications and high and very-high pressure systems;
- products for cleaning, namely professional and semiprofessional high-pressure washers, floor scrubber-dryers and vacuum sweepers.

#### **Components and Accessories**

• products such as strimmer line and line heads for brushcutters, accessories for chainsaws, guns, valves and nozzles for high-pressure washers and for agricultural applications, plus precision farming products (sensors and computers).

The group has approximately 2,000 employees overall and generates annual sales of more than EUR 400 million.





## **The Emak Group**

#### **Divisions and Product Range**

#### **Outdoor Power Equipment**



Product range			
			******
ø		No.	
	- AND	-	
Dleo-Mac	efco	BERTOLINI	BNIBBI

#### **Pumps and High Pressure Water Jetting**



Product range



### **Components and Accessories**







#### **Our Passion**

Emak's green ethos is made up of certainty, innovation and completeness. Our green credentials are based on care, respect, passion and design focus. That's why, with our Efco, Oleo-Mac, Bertolini and Nibbi brands, Emak stands as a benchmark in groundcare and garden maintenance for professionals and amateurs alike. A passion that has been all-Italian for more than 50 years. There's an Emak for everyone.



#### Structure

**Emak** operates in the **Outdoor Power Equipment** segment through **10** companies engaged in the development, production and sale of **products for gardening and forestry, and small agricultural machines**, including brushcutters, lawnmowers, garden tractors, chainsaws, rotary tillers and rotary cultivators.

EMAK UK LTD. Burntwood, United Kingdom

EMAK FRANCE SAS Rixheim, France

EMAK SUMINISTROS ESPAÑA SA Madrid, Spain

> EMAK DO BRASIL INDUSTRIA LTDA Ribeirão Preto, Brazil

PRODUCTION SITES

- BRANCHES
- PRODUCTION SITES AND BRANCHES

#### **Facts and Figures**

- 4 brands
- 4 production units
- 8 foreign sales branches
- ~800 personnel
- ~170 € mln sales
- 150 distributors
- countries servedproduct families
- 250 models



EMAK DEUTSCHLAND GmbH Fellbach-Oeffingen, Germany VICTUS-EMAK Sp.z o.o. Poznan, Poland

JIANGMEN EMAK OUTDOOR

POWER EQUIPMENT Co.Ltd

TAILONG (ZHUHAI) MACHINERY MANUFACTURING EQUIPMENT Co.Ltd

Zhuhai - Guangdong, China

Jiangmen, China

**EPICENTER Ltd** 

Kiev, Ukraine

EMAK S.P.A. Bagnolo in Piano, Italy Isernia, Italy



## **Outdoor Power Equipment**

#### Certifications

#### Yes, we care.

We were the world's first company in our field to obtain certifications in three crucial areas of business sustainability:


- Ethics
- Environment
- Quality

we care

Certified Quality Ethics Environment

#### **Products and Accessories Range**





Gardening, farming and forestry tools for home users and professionals. **Oleo-Mac** covers all shades of green. With different models to meet each user's needs but all sharing the same exceptional quality standards in terms of performance, reliability, comfort and safety.

The accessories range is offered as an extension and completion of the product range. Ergonomics, quality and styling are essential ingredients of the development of **Oleo-Mac**'s products: primarily designed to meet the needs of professionals whilst also taking care of the requirements of less expert users who insist on the very best. A truly comprehensive range of superb quality products at highly competitive prices – that's the **Oleo-Mac** formula.





#### Home-plus

A range of machines aimed at the home user, for tidying and cleaning the garden, cutting hedges and small trunks or stems, and DIY jobs in general. Characterized by lightweight and compact construction, to make the task of the operator that much simpler. Easy to start, easy to use, easy to maintain: these are the ideal tools for getting things done quickly and neatly around the home.



#### Tough-tech


Solid and dependable, these are machines designed for heavy and frequent use in countryside environments: clearing overgrown and uncultivated areas, pruning and cutting firewood, crop irrigation and disinfestation tasks. Designed adopting solutions certain to ensure high work rates and maximum durability over time.



Sharp-pro

No-nonsense everyday tools for the busy professional, these are machines that stand out for the toughness of their components, their high performance and their matchless long-term durability. Specific materials used in construction guarantee unwavering quality even when tackling the most severe and lengthy of tasks, like forestry work and the clearance of uncultivated areas or scrub and undergrowth.







#### Battery-powered products

Battery-powered Chainsaws GSi 30	16
Battery-powered Hedgetrimmers HCi 45	16
Battery-powered Brushcutters BCi 30	17
Battery-powered Blowers BVi 60	17
Battery-powered Lawnmowers Gi 44 P Gi 48 P Gi 48 T	18 18 18
Chainsaws and Pruners	
Chainsaws and Pruners H series medium power petrol engine Chainsaws GSH 51 / GSH 510 GSH 56 / GSH 560	27 27
H series medium power petrol engine Chainsaws GSH 51 / GSH 510	
H series medium power petrol engine Chainsaws GSH 51 / GSH 510 GSH 56 / GSH 560 Professional petrol engine Chainsaws	27

#### Brushcutters

H series medium power petrol engine Brushcutters	
BCH 400 S	53
BCH 40 T / BCH 400 T	53
BCH 40 BP / BCH 400 BP	53

#### Lawnmowers

COMFORT PLUS self-propelled Lawnmowers G 48 TKE COMFORT PLUS G 53 TKE COMFORT PLUS	79 80
ALLROAD PLUS 4 self-propelled Lawnmowers G 48 TKE ALLROAD PLUS 4	81
Garden Tractors	
Rear-discharge Garden Tractors OM 93/16 K OM 93/16,5 OM 103/16 K OM 103/21 OM 103/22 V OM 123/22 V	97 97 97 97 98 98
Backpack Mistblowers	
MB 900	110
Rotary Tillers	
Compact Rotary Tillers MH 155 K	120
Medium power Rotary Tillers MH 175 RKS MH 198 RKS	120 120
Blowers and Vacuum Cleaners	

Backpack Blowers	
BV 901	129

LOW-LEVEL ENVIRONMENTAL IMPACT WORK	CUTTING WOOD FOR FIREPLACES, SMALL PRUNING, DIY JOBS WITH A BATTERY- POWERED CHAINSAW CUTTING HEDGES WITH SMALL STEMS WITH A BATTERY-POWERED HEDGETRIMMER FINISHING THE LAWN ON SMALL AND FLAT GROUND WITH A BATTERY-POWERED BRUSHCUTTER CLEAR LEAVES WITH A BATTERY-POWERED BLOWER CUTTING THE GARDEN LAWN WITH A BATTERY-POWERED LAWNMOWER	Battery-powered products
CUTTING AND PRUNING	CUTTING WOOD FOR FIREPLACES, SMALL PRUNINGS, DIY JOBS LIMBING UP, CUTTING OF SMALL PLANTS AND FIREWOOD CUTTING DOWN AND CUTTING UP LARGE TREES PRUNING TREES	Chainsaws and Pruners
	CUTTING HEDGES WITH SMALL STEMS CUTTING LARGE HEDGES WITH DENSE VEGETATION	Hedgetrimmers
	FINISHING OFF THE LAWN ON SMALL AND FLAT GROUND FINISHING OFF THE LAWN ON LARGE TRACTS OF LAND FINISHING OFF THE LAWN ON WIDE AND DISCORDANT TERRAIN CUTTING RUSHES, CLEANING THE UNDERGROWTH	Brushcutters
CUTTING GRASS	CUTTING THE GARDEN LAWN	Lawnmowers
	TRIMMING AND MOWING GRASS, WEEDS, INVASIVE VEGETATION	Flail mowers
	CUTTING THE LAWN GRASS ON A LARGE SCALE	Garden Tractors
	IRRIGATING PLANTS, VINEYARDS, ORCHARDS	Water Pumps
TREATMENTS AND	DISINFESTING PLANTS, VINEYARDS, ORCHARDS	Backpack Mistblowers
	SPRAYING PLANTS, VINEYARDS, ORCHARDS	Backpack Sprayers
PREPARING THE	SOWING AND CULTIVATING	Rotary Tillers
GROWN	DRILLING THE SOIL	Earth Augers
	BLOWING AND COLLECTING LEAVES	Blowers and Vacuum Cleaners
CLEANING	BLOWING OLIVES, HAZELNUTS	
	WASHING THE CAR, WASHING THE OUTSIDE FLOORING	High-pressure Washers
TRANSPORTING	TRANSPORTING LOADS, WOOD, SOIL	Transporters



## **Product Range**

#### **Battery-powered Chainsaws**

**Battery-powered Hedgetrimmers** 

**Battery-powered Brushcutters** 

Battery-powered Blowers Battery-powered Lawnmowers

#### **Electric Chainsaws**

Battery-powered Chainsaws Compact petrol engine Chainsaws Medium power petrol engine Chainsaws H series medium power petrol engine Chainsaws Professional petrol engine Chainsaws Petrol engine pruning Chainsaws Telescopic pruners Electric Hedgetrimmers Battery-powered Hedgetrimmers Professional petrol engine Hedgetrimmers Petrol engine shaft Hedgetrimmers

#### **Electric Trimmers**

Battery-powered Brushcutters Lightweight Brushcutters Multifunction petrol engine Brushcutters 4-stroke petrol engine Brushcutters Medium power petrol engine Brushcutters H series medium power petrol engine Brushcutters Professional petrol engine Brushcutters

Backpack petrol engine Brushcutters Electric Lawnmowers Battery-powered Lawnmowers

COMFORT PLUS push-type Lawnmowers

COMFORT PLUS self-propelled Lawnmowers

ALLROAD PLUS 4 self-propelled Lawnmowers

ALLROAD EXA 4 self-propelled Lawnmowers

ALLROAD ALUMINIUM self-propelled Lawnmowers

ALUIMINIUM PRO self-propelled Lawnmowers LUX 55 self-propelled professional Lawnmowers Professional Flail mowers Rider Mowers

Side-discharge Garden Tractors

Rear-discharge Garden Tractors

Professional all-terrain Garden Tractors

Self-priming Water Pumps Not self-priming Water Pumps Backpack Mistblowers

**Backpack Sprayers** 

Compact Rotary Tillers Medium power Rotary Tillers Medium power Earth Augers

Battery-powered Blowers Handheld Blowers and Vacuum Cleaners Backpack Blowers Cold water High-pressure Washers Hot water High-pressure Washers

Compact Transporters
Professional Transporters








# Low-level environmental impact work



# The evolution of eco-friendly tools: quiet, practical and versatile.

# **Technology and comfort**

The Oleo-Mac battery-powered range constitutes the evolution of DIY gardening power tools. These tools combine efficiency and performance akin to that of their medium power petrol engine counterparts, with the practicality and ease of use typical of a battery-powered tool. Switching to Oleo-Mac battery-powered products removes the hassle of preparing fuel/oil mixture, making sure it doesn't deteriorate, and dealing with oil and fuel spills. The battery used is a high-tech device, compatible with a huge number of charging cycles equivalent to many years of use, whether fully charged or partially charged. The battery is also completely interchangeable, functioning like an energy store that's always ready for use with any application in the range. Finally, Oleo-Mac battery-powered tools deliver the allimportant guarantee of environmental respect, thanks to the absence of combustible fuel and the elimination of noise pollution. The attractive styling of Oleo-Mac battery-powered products makes them absolutely unique and iconic in the field of garden maintenance equipment.



1 Exterior mounted battery to reduce structural bulk without reducing ruggedness or increasing

2 Machines designed for optimal balance and

3 Fully interchangeable batteries rated 2.5 or 5 Ah, compatible with all applications in the range.

4 High quality blades for high precision cutting

5 Oregon 12" guide bar. Automatic chain lubrication system. Knob system for fast chain adjustment system without requiring tools.

6 Easy refill Load&Go head with 2 mm diameter

7 Adjustable speed blower to provide exactly the

8 Steel deck lawnmower, cutting diameter of 41 or 46 cm, with facility to operate also with a double battery for the utmost flexibility and to mow areas



## **Battery-powered products**



## **Guide to selection**

		HOME	COUNTRYSIDE
CUTTING WOOD FOR FIREPLACES, SMALL PRUNING, DIY JOBS WITH A BATTERY-POWERED CHAINSAW	Battery-powered Chainsaws	GS	30
CUTTING HEDGES WITH SMALL STEMS WITH A BATTERY-POWERED HEDGETRIMMER	Battery-powered Hedgetrimmers	HCi 45	
FINISHING THE LAWN ON SMALL AND FLAT GROUND WITH A BATTERY-POWERED BRUSHCUTTER	Battery-powered Brushcutters	BCi 30	
CLEAR LEAVES WITH A BATTERY-POWERED BLOWER	Battery-powered Blowers	BVi 60	
CUTTING THE GARDEN LAWN WITH A BATTERY-POWERED LAWNMOWER	Battery-powered Lawnmowers	Gi 44 P Gi 48 P Gi 48 T	

## **Proper maintenance**

- Keep batteries away from heat sources and out of reach of children.
- Once the required charge level has been reached, unplug the charger from the mains outlet.
- Ensure the battery compartment is clean. Make sure the compartment is free of obstructions before fitting the battery.

#### battery-powered chainsaw

- Check the chain brake lever and replace it if necessary (chainsaw).
- Check the chain oil level and ensure the reservoir is full.
- Check correct chain tensioning and secure fastening of the guide bar to the tool body.

#### battery-powered hedgetrimmer

- Periodically check the blade to ensure it is sharp.
- Clean and oil the blades to avoid a reduction in cutting capacity and running time due to the build-up of residual material and dirt.

#### battery-powered brushcutter

- Periodically check the line head filling level to ensure you have sufficient line for your cutting requirements.
- Keep the line head and guard clean to prevent clumps of dry grass from interfering with operation of the tool.

#### battery-powered blower

- Check that the blower tube is correctly inserted and free of obstructions.
- Make sure the rear air vents are unobstructed.

#### battery-powered lawnmower

- Periodically check the blade to ensure it is sharp
- Check that the duct carrying the cuttings to the grass catcher is not clogged with dry grass.
- Make sure the battery housings are unobstructed and clean.

## **Battery-powered Chainsaws**

The cordless battery-powered chainsaw is the perfect tool for pruning, cutting branches and small and medium-sized firewood. The battery-powered chainsaw stands out for its compact and ergonomic design for more comfortable use of the tool. Equipped with a top notch Oregon cutting tool with high-strength thin chain for optimal penetration, the **GSi 30** battery-powered chainsaw is ideal for DIY duties, eliminating the exhaust fumes and noise of a petrol engine tool with no compromise in terms of performance and reliability.

	CHOMP Plus
	GSi 30
Motor type	Brushless
Voltage	40 V
Operating batteries	Bi 2,5 OM / Bi 5,0 OM
Maximum motor power	800 W
Bar type	Oregon, sprocket-nose
Bar length	30 cm / 12"
Chain pitch	3/8" x .050"
Chain speed	16 m/s
Oiler	automatic/zero oil flow with motor stopped
Oil reservoir capacity	0.2 I
Chain tensioner	tool-free, knob system
Running time, light use	30' (2.5 Ah) / 60' (5.0 Ah)
Running time, intensive use	15' (2.5 Ah) / 30' (5.0 Ah)
Weight without battery	3.3 Kg
Charging time	110' (2.5 Ah) / 220' (5.0 Ah)
	* available from spring 2019.

## **Battery-powered Hedgetrimmers**

-

The freedom of movement allowed by the absence of a power cable makes battery-powered hedgetrimmers ideal for duties around the garden. Equipped with high quality laser-treated blades to ensure high cutting precision without damaging vegetation, battery-powered hedgetrimmers are the perfect solution thanks to their ergonomic design and total absence of exhaust emissions. The rugged gearbox ensures reliability and long life, while the batteries provide up to 2 hours of continuous operation so that jobs can be completed on a single charge.

	PUB	
	HCi 45	
Motor type	Brush	
Voltage	40 V	
Operating batteries	Bi 2,5 OM / Bi 5,0 OM	
Maximum motor power	340 W	
Blade type	dual action	
Blade length	45 cm	
Blade tooth spacing	20 mm	
Sound pressure/power level	82.7/92,2 dB(A)	
Lh/rh vibration level	< 2.5 m/s <sup>2</sup>	
Running time, light use	60' (2.5 Ah) / 120' (5.0 Ah)	
Running time, intensive use	45' (2.5 Ah) / 90' (5.0 Ah)	
Weight without battery	3.0 Kg	
Charging time	110' (2.5 Ah) / 220' (5.0 Ah)	



## **Battery-powered Brushcutters**

The **BCi 30** is an irreplaceable tool for working around the garden. Combines the low weight and ease of use typical of battery powered tools with the practicality of a Load&Go line head, easily refillable without the use of tools. Performance is fully comparable with that of a medium power petrol engine brushcutter, with 30 cm cutting diameter and 2 mm diameter "Pro-Silent" line.



## **Battery-powered Blowers**

With the leaf blower having become an essential piece of equipment for clearing work in the yard and garden, the **BVi 60** is the most modern and practical version thanks to its battery operation, ideal power output for various duties, and air velocity control.

	Home Plus
	BVi 60
Motor type	Brushless
Voltage	40V
Operating batteries	Bi 2,5 OM / Bi 5,0 OM
Maximum motor power	620 W
Max outlet air velocity	40 m/s
Adjustable air velocity	yes, specific command (roller)
Sound pressure/power level	81/94.1 dB(A)
Vibration level	< 2.5 m/s <sup>2</sup>
Running time, maximum speed	15' (2.5 Ah) / 30' (5.0 Ah)
Running time, minimum speed	40' (2.5 Ah) / 90' (5.0 Ah)
Weight without battery	3.3 Kg
Charging time	110' (2.5 Ah) / 220' (5.0 Ah)

## **Battery-powered Lawnmowers**

The transition to a battery power source has produced significant benefits also for lawnmowers, leaving little to be desired with respect to classic petrol engine machines. With the **Gi 44** and **Gi 48**, this latter model available also in a self-propelled version, mowing duties benefit from ease of use, reduced noise levels and the complete elimination of exhaust gas. The need to empty the fuel tank to prepare for winter storage, replace the spark plug, clean the air filter, and the possible deterioration of stored fuel-oil mixture are nothing more than a distant memory with a modern battery-powered motor, with all the power needed to ensure high performance levels. The **Gi 44** and **Gi 48** are both equipped with a double battery housing, making it possible to extend running time with up to two 5 Ah batteries to tackle larger mowing surface areas. Both machines feature a steel deck, with centralised cutting height adjustment, generously sized grass catcher and, for **Gi 48** models, 4 in 1 cutting function, for cutting without pick-up, with mulching system or side discharge.



	500-800 m <sup>2</sup>	Contraction of the second seco	Home 100 500-1000 m²
	Gi 44 P	Gi 48 P	Gi 48 T
Motor type	Brushless	* ** Brushless	** Brushless
Voltage	40 V	40 V	40 V
Max no. of batteries	up to 2	up to 2	up to 2
Operating batteries	Bi 2,5 OM / Bi 5,0 OM	Bi 5,0 OM	Bi 5,0 OM
Maximum motor power	750 W	1250 W	1250 W
Deck material	steel	steel	steel
Propulsion	push-type	push-type	self-propelled
Cutting diameter	41 cm	46 cm	46 cm
Cutting height	from 28 to 75 mm	from 28 to 75 mm	from 28 to 75 mm
Grass catcher capacity	70	70	701
Mulching mode	no	yes	yes
Side discharge	no	yes	yes
Operation without grass catcher	yes	yes	yes
Wheels diameter	200/200 mm	200/280 mm	200/280 mm
Sound pressure / power level	80/91.6 dB(A)	80/91.6 dB(A)	80/91.6 dB(A)
Lh/rh vibration level	$< 2.5 \text{ m/s}^2$	< 2.5 m/s <sup>2</sup>	< 2.5 m/s <sup>2</sup>
Running time			
AREA 1 x 2.5 Ah	≤ 200 m²	-	-
AREA 2 x 2.5 Ah	≤ 400 m²	-	-
AREA 1 x 5.0 Ah	≤ 400 m²	≤ 600 m <sup>2</sup>	≤ 500 m <sup>2</sup>
AREA 2 x 5.0 Ah	≤ 800 m²	≤ 1200 m <sup>2</sup>	≤ 1000 m <sup>2</sup>
Weight without batteries	23 Kg	27 Kg	29 Kg
Charging time	110' (2.5 Ah) / 220' (5.0 Ah)	110' (2.5 Ah) / 220' (5.0 Ah)	110' (2.5 Ah) / 220' (5.0 Ah)
0	available from spring 2019.	** available from summer 2019.	** available from summer 2019.



## **Bi Batteries**

The **Oleo-Mac** range of batteries comprises two power ratings: 2.5 and 5 Ah, both of which are the same dimensions and perfectly interchangeable in all applications.



	Bi 2,5 OM	Bi 5,0 OM			
	*				
Charging time	110 min	220 min			
Voltage	40 V	40 V			
Current	2.5 Ah	5 Ah			
Technology	Lithium Ion cells	Lithium Ion cells			
Charge levels	4 LEDs	4 LEDs			
Weight	0.7 Kg	1.3 Kg			
	* cannot be used on the Gi 48 lawnmower.				

## **CRG Battery chargers**

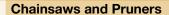
For charging **Bi 2,5 OM** and **Bi 5,0 OM** batteries and keeping them in perfect condition. Use of the latest electronics means batteries are charged in complete safety to maximise their working life and minimise mains power consumption. The batteries feature a sturdy ABS body to protect them from accidental impact. In addition, the **CRG** battery charger body is designed so it can be hung on a wall.







# **Cutting and pruning**



- CUTTING WOOD FOR FIREPLACES, SMALL PRUNINGS, DIY JOBS
- LIMBING UP, CUTTING OF SMALL PLANTS AND FIREWOOD
- CUTTING DOWN AND CUTTING UP LARGE TREES
- PRUNING TREES

**CUTTING HEDGES WITH SMALL STEMS** 

CUTTING LARGE HEDGES WITH DENSE VEGETATION



ceret-dila

# Powerful, versatile and easy to use: your indispensable helpmates for cutting and pruning.

## Technology and comfort

Pruning, felling, limbing and DIY: there's an **Oleo-Mac** chainsaw to meet the needs of every task, whether in the garden or in the woods. Albeit with different characteristics, all the models share quality, ease of use and maintenance, and reliable top performance. Top-quality bars and chains ensure clean and accurate cuts, without damaging the vegetation. Even in the event of prolonged use, our chainsaws offer superior performance and maximum efficiency thanks to the low fuel consumption and smooth and constant engine torque. The high standards of technical equipment fitted as standard ensure the maximum safety which, in the electric models, is attested to by our international certifications, including GS and IMQ.



**1** The cylinder of model **GS 451** allows exhaust gas recirculation and is optimized to allow appreciable reductions of fuel consumption.

2 The "EasyOn" starting system ensures any user can set the machine running simply and effortlessly, with a minimal number of pulls on the cord (**GS 371, GS 441, GS 451, GST 250, GST 360**).

**3** The "Primer" facilitates starting even in the harshest climates (**GS 350 C, GS 371, GS 411, GS 451, 947, GS 520, 956, 962, GST 250, GST 360**).

**4** Chain tensioning by means of a simple knob, without the use of tools (**GSi 30**).

**5** "AlwaysOn" switch: rapid engine stopping and, thanks to the autoreset function, always ready to restart (**GST 250, GST 360**).

6 "OnBoard" clutch: quick installation of cutting tool, cleaner clutch for constant performance through time (GS 350 C, GS 650, GST 250, GST 360).

7 Fuel tank with externally visible level; easy management of refueling intervals (GS 371, GS 411, GS 451).

8 Aluminium oil pump: ensures zero flow with engine idling and long, durable service.



## **Chainsaws and Pruners**



## **Guide to selection**

		HOME	COUNTRYSIDE	WOODLAND	URBAN
CUTTING WOOD FOR	Electric Chainsaws	GS 200 E			
FIREPLACES, SMALL PRUNINGS, DIY JOBS	Battery-powered Chainsaws	GSi 30			
	Compact petrol engine Chainsaws	GS 35 C / GS 350 C GS 37 / GS 371 GS 41 / GS 411			
LIMBING UP, CUTTING OF SMALL PLANTS AND FIREWOOD	Medium power petrol engine Chainsaws	GS 45 / GS 451 947 952 / GS 520			
	H series medium power petrol engine Chainsaws	GSH 51 / GSH 510 GSH 56 / GSH 560			
CUTTING DOWN AND CUTTING UP LARGE TREES	Professional petrol engine Chainsaws			956 / GS 650 / GS	
PRUNING TREES	Petrol engine pruning Chainsaws	GST 250 GST 360			
	Telescopic Pruners	PPX 271			

## **Proper maintenance**

- After every 10 hours of operation, remove the cover and clean the **air filter**, replace if damaged or excessively soiled.
- Check the condition of the **fuel filter** periodically.
- Clean the **cylinder fins** periodically by brushing, or blasting with compressed air.
- Inspect and clean the **spark plug** periodically.
- Check the **electrode gap** periodically.
- After every 30 hours of operation, remove the screw on the bevel drive and check the grease level (pruner).
- Check and, if necessary, replace the **chain safety stop** (chainsaw).
- Turn the guide bar and make sure that the **lubrication holes** are free from impurities (chainsaw).

## **Electric Chainsaws**

Electric chainsaws are the ideal tool for quick and easy jobs around the home and minor pruning tasks: from cutting firewood for stoves and fireplaces to pruning trees around the garden and DIY activities. Model **GS 200 E** model is a compact, extremely easy to handle chainsaw, with an easy starting procedure and minimal maintenance requirements: it's the perfect combination of superior performance and practicality.

	GS 200 E
Power	2.0 kW
Voltage/Frequency	230 V / 50 Hz
Bar length (nose)	41 cm/16" (sprocket)
Chain (pitch x gauge)	3/8" x .050"
Oil pump	automatic/zero oil flow with engine stopped
Oil tank capacity	0.35 L
Sound pressure/power level	84.3/106.5 dB(A)
Lh/rh vibration level	3.9/4.4 m/s <sup>2</sup>
Dry weight without bar and chain	4.4 Kg

## **Battery-powered Chainsaws**

The cordless battery-powered chainsaw is the perfect tool for pruning, cutting branches and small and medium-sized firewood. The battery-powered chainsaw stands out for its compact and ergonomic design for more comfortable use of the tool. Equipped with a top notch Oregon cutting tool with high-strength thin chain for optimal penetration, the **GSi 30** battery-powered chainsaw is ideal for DIY duties, eliminating the exhaust fumes and noise of a petrol engine tool with no compromise in terms of performance and reliability.

	Plus
	GSi 30
Motor type	Brushless
Voltage	40 V
Operating batteries	Bi 2,5 OM / Bi 5,0 OM
Maximum motor power	800 W
Bar type	Oregon, sprocket-nose
Bar length	30 cm / 12"
Chain pitch	3/8" × .050"
Chain speed	16 m/s
Oiler	automatic/zero oil flow with motor stopped
Oil reservoir capacity	0.2
Chain tensioner	tool-free, knob system
Running time, light use	30' (2.5 Ah) / 60' (5.0 Ah)
Running time, intensive use	15' (2.5 Ah) / 30' (5.0 Ah)
Weight without battery	3.3 Kg
Charging time	110' (2.5 Ah) / 220' (5.0 Ah)

\* available from spring 2019.





## **Compact petrol engine Chainsaws**

The compact chainsaws are designed incorporating the technology used in higher power models: they guarantee performance at the top of their category, ensuring the maximum efficiency and minimum expenditure of time and energy. Occasional minor pruning tasks or cutting small diameter firewood can be carried out using practical and easy-to-use tools. The devices specifically designed for incorporation on these models make for extremely practical use and routine maintenance.

6		
		Harre Eusyca -
	GS 35 C	GS 37
	GS 350 C	GS 371
Power/Displacement	2.0 HP – 1.5 kW/38.9 cm <sup>3</sup>	2.4 HP - 1.8 kW/35.2 cm <sup>3</sup>
Bar length (nose)	35 - 41 cm/14" - 16" '(sprocket)	35-41 cm/14"-16" (sprocket)
Chain (pitch x gauge)	3/8" x .050"	3/8" x .050" Special
Oil pump	automatic/zero flow rate at idle speed	automatic/zero flow rate at idle speed
Oil/fuel tank capacity	0.26 L/0.36 L	0.22 L/0.32 L
Sound pressure/power level	99.6/110.4 dB(A)	100.4/110.9 dB(A)
Lh/rh vibration level	6.0/6.7 m/s <sup>2</sup>	5.2/6.5 m/s <sup>2</sup>
Dry weight without bar and chain	4.6 Kg	4.3 Kg



Oil/fuel tank capacity

Power/Displacement Bar length (nose)

Chain (pitch x gauge)

Oil pump

Sound pressure/power level

Lh/rh vibration level

Dry weight without bar and chain

4.4 Kg

## Medium power petrol engine Chainsaws

The medium power petrol engine chainsaws are sufficiently compact for intensive use and compatible with frequent use. Designed to accommodate the needs of the most demanding users on farmland, woodland, as well as in the garden. The versatility combined with an excellent power-weight ratio guarantee optimal cutting performance in all types of applications, such as limbing, pruning and cutting of medium-size trunks. These chainsaws are designed to offer exceptional performance for demanding tasks, from gardening to agriculture.

	GS 45	947
	GS 451	
Power/Displacement	2.9 HP - 2.1 kW/42.9 cm <sup>3</sup>	3.1 HP - 2.3 kW/45 cm <sup>3</sup>
Bar length (nose)	41-46 cm/16"-18" (sprocket - microlite)	41-46 cm/16"-18" (sprocket)
Chain (pitch x gauge)	.325" × .050"	.325" x .058"
Oil pump	automatic/adjustable/ zero flow rate at idle speed	automatic/adjustable/ zero flow rate at idle speed
Oil/fuel tank capacity	0.22 L/0.32 L	0.27 L/0.5 L
Sound pressure/power level	103/114 dB(A)	101/110.5 dB(A)
Lh/rh vibration level	4.3/4.8 m/s <sup>2</sup>	5.5/6.0 m/s <sup>2</sup>
Dry weight without bar and chain	4.5 Kg	5.2 Kg

**GS 520** 3.4 HP - 2.5 kW/51.7 cm<sup>3</sup> 41-46 cm/16"-18" (sprocket) .325" x .058" automatic/adjustable/ zero flow rate at idle speed 0.27 L/0.5 L 104.4/112.9 dB(A) 5.2/5.5 m/s<sup>2</sup>

5.4 Kg

Power/Displacement Bar length (nose) Chain (pitch x gauge) Oil pump Oil/fuel tank capacity Sound pressure/power level Lh/rh vibration level

Dry weight without bar and chain



## H series medium power petrol engine Chainsaws

"H" series chainsaws are the entry models in the Oleo-Mac range, designed to provide the perfect compromise of performance and economy, for jobs around the home and on smallholdings.

- State		
	GSH 51	GSH 56
	GSH 510	GSH 560
Power/Displacement	3.0 HP - 2.2 kW/50.9 cm <sup>3</sup>	3.5 HP - 2.6 kW/54.5 cm <sup>3</sup>
Bar length (nose)	46-51 cm/18"-20"	46-51 cm/18"-20"
Chain (pitch x gauge)	Oregon .325" - 3/8"	Oregon .325" - 3/8"
Oil pump	automatic/adjustable/ zero flow rate at idle speed	automatic/adjustable/ zero flow rate at idle speed
Oil/fuel tank capacity	0.27 L/0.5 L	0.27 L/0.5 L
Sound pressure/power level	110/113 dB(A)	113/116 dB(A)
Lh/rh vibration level	5.2/4.8 m/s <sup>2</sup>	7.2/7.0 m/s <sup>2</sup>
Dry weight without bar and chain	5.1 Kg	5.2 Kg

## **Professional petrol engine Chainsaws**

Professional chainsaws are powerful machines built for felling, cutting and sectioning large trees. All the professional models are fitted with a variable advance digital coil with rpm limiter: the result is a smooth-running engine and improved cooling, even in difficult weather conditions. The handle and fuel tank are separate from the body of the machine, to reduce the fuel/oil mixture temperature and minimise the transmission of vibration. The aluminium oil pump is automatic and adjustable, so that the flow rate can be adapted in accordance with the task to be performed, thus avoiding wastage.

	956	962
Power/Displacement	4.1 HP - 3.1 kW/56.5 cm <sup>3</sup>	4.7 HP - 3.5 kW/61.5 cm <sup>3</sup>
Bar length (nose)	41-46-51 cm/16"-18"-20" (replaceable sprocket)	46-51 cm/18"-20" (replaceable sprocket)
Chain (pitch x gauge)	.325" x .058"	3/8" x .058"
Oil pump	automatic/adjustable/ zero flow rate at idle speed	automatic/adjustable/ zero flow rate at idle speed
Oil/fuel tank capacity	0.35 L/0.70 L	0.35 L/0.70 L
Sound pressure/power level	100/111 dB(A)	101/112 dB(A)
Lh/rh vibration level	5.0/7.0 m/s <sup>2</sup>	5.0/7.0 m/s <sup>2</sup>
Dry weight without bar and chain	5.6 Kg	5.6 Kg



Power/Displacement Bar length (nose)

Chain (pitch x gauge)

Oil pump

Oil/fuel tank capacity Sound pressure/power level Lh/rh vibration level Dry weight without bar and chain

GS 65 1	
4.7 HP – 3.5 kW/63.4 cm <sup>3</sup>	5.4 HP - 4.0 kW/70.8 cm <sup>3</sup>
46-51 cm /18"-20" (replaceable sprocket) 51-61-71 cm /20"-24"-28" (stellite)	51 cm/20" (replaceable sprocket) 64-76 cm/25"-30" (stellite)
3/8" x .058"	3/8" x .058"
automatic/adjustable/ zero flow rate at idle speed	automatic/adjustable/ zero flow rate at idle speed
0.45 L/0.80 L	0.45 L/0.80 L
103.3/112 dB(A)	102/114.6 dB(A)
5.3/5.3 m/s <sup>2</sup>	6.1/6.1 m/s <sup>2</sup>
6.5 Kg	6.8 Kg

24"-28" only Extra CE



## Petrol engine pruning Chainsaws

Power/Displacement

Chain (pitch x gauge)

Oil/fuel tank capacity Sound pressure/power level

Lh/rh vibration level

Bar length (nose)

Oil pump

The power, manoeuvrability and accuracy required during pruning and tending of plants, olive groves and orchards are guaranteed by the quality of the GST 250 pruning chainsaw, the flagship model in this category owing to its manoeuvrability, low weight and superior power. The combination of these three aspects in a single product make the GST 250 the perfect tool for efficient, quick and safe pruning operations. Some of the main characteristics of this chainsaw, which is designed to turn your passion or your job into genuine pleasure, are its low weight, perfect balance in all conditions, ergonomic design and high cutting speed.

Power, ergonomics and balance are the distinguishing features of the GST 360 chainsaw. Compact and with an excellent power to weight ratio, it's the ideal chainsaw for pruning tasks at height on tall trees, for limbing and for felling. Its ability to handle the toughest jobs makes it the perfect tool in the hands of professional tree-climbers. The low-emission eco-friendly engine is protected by a double air filter in foam and nylon, and the high-speed high-power chain guarantees clean and accurate cuts without damaging the bark.

The range of GST professional pruning chainsaw models features AlwaysOn and EasyOn devices, snap hook and easy opening of the filter cover.

Models GST 250 and GST 360 are designed by Giugiaro, a world leading brand in the industrial design field. GTS 250 available also with 1.1 mm chain and sprocket-nose bar (0.043" thickness).



_
SIC

## **Telescopic pruners**

Model **PPX 271** is designed to solve your cutting and limbing problems at a height with ease, while at the same time guaranteeing a constantly comfortable and safe working position. Suitable for use in woodland, in rural surroundings and in urban open spaces, this tool eliminates the need for access solutions such as ladders and platforms of various types once and for all. Thanks to the telescopic pole that can be extended up to 3.12 metres, this chainsaw can reach branches up to 5 metres from the ground. The pruner can be adjusted to 5 intermediate angles from 0° to 90°, thanks to a device that allows excellent performance in any working position and allows a far clearer view of the cutting area. The aluminium engine shroud affords superior mechanical strength. The professional oil pump ensures constant lubrication of the bar and chain.



Overall length of machine Sound pressure/power level

Lh/rh vibration level

Dry weight of complete tool without bar and chain

 1.3 HP – 1.0 kW/27.0 cm³

 from 0° to 90° (5 positions)

 25 cm/10" (microlite sprocket)

 3/8" x .043"

 2.60 m/3.80 m

 97.0/107.5 dB(A)

 4.2/5.9 m/s²

 7.9 Kg



# Accessories for Chainsaws and Pruners - Guide bars description and key

						-			
	Bar	Bar type	Nose	Bar length	Pitch	.043" 1.1 mm		.058"	.063" 1.6 mm
Caller Mar	Microlite® Thanks to their reduced thickness and low engine power absorption, Micro-Lite bars are ideal for all types	Laminated	Sprocket	10"-12"- 16"-18" / 25-30-	.3/8"	•			
D minister (1)	of DIY applications. These guide-bars ensure the maximum lightweight, low vibration, and reduced kickback			41-46 cm	.325"		•		
Clice.Mar -	Laminated with Sprocket nose Designed for DIY and semi-professional use, are ideal for lightweight, versatile, and highly reliable chain saws. Equipped with a special barrier dam	Laminated	Sprocket	12"-14"-16"- 18"-20" /	.3/8"		•		
CHICAGO	that prevents the loss of oil, these guide-bars ensure perfect lubrication, top performance, and longer working life of both bar and chain.		. 30-35-4	30-35-41- 46-51 cm	.325"			•	
angled oilway hole	Solid with Replaceable Sprocket Nose. (Power Match®) Nose Designed for professional applications, are equipped with an efficient oiling		Replaceable	15"-16"-18"- 20"-22"-24"-	.3/8"			•	
.3/8" .325"	system (Lubrijet <sup>®</sup> ) thanks to an angled hole on the bar that is kept clear by the transit of the chain drive links. The replaceable nose is available for .325" and .3/8" pitch chains.	Solid	Sprocket Nose	25"-28" / 38-41-46-51- 56-61-64-71 cm	.325"			•	
angled oilway hole	Solid with Stellite Nose For professional use, guarantee excellent performance and lifetime even in the most adverse conditions and when subjected to prolonged stress. The stellite bar nose offers the	Solid	Stellite	10"-18"-20"- 24"-25"-28"- 30" /	.1/4"		•		
<u>r</u>	maximum wear resistance. The chains are equipped with an efficient oiling system (Lubrijet <sup>®</sup> ) that features an angled hole on the bar that is kept clear by the transit of the chain drive links.			25-46-51-61- 64-71-76 cm	.3/8"			•	
	Solid with Stellite Nose For professional use, guarantee excellent performance and a long working lifetime even in the most adverse conditions and when subjected to prolonged stress. The stellite bar nose offers the maximum wear resistance.	Solid	Stellite	30"-36" / 76-91 cm	.404"				•
	Power Sharp Practical system consisting of a sharpening stone, guide bar and a special chain that can be sharpened in just 5 seconds without the use of tools. Simply attach the sharpening stone device onto the guide bar and operate the chain saw at maximum speed, pressing the foot of the device hard against a solid object for several seconds. At this point the chain is sharpened and the operator can resume work immediately.	Laminated	Sprocket	16" / 41 cm	.3/8"		•		

Chainsaws and Pruners

# Accessories for Chainsaws and Pruners - Description of chains

			Tooth		Gau				
	Chain type	Chain type Pitch design		.043"	.050"	.058"	.063"	Bar length	
C-00-06-00-05	Micro Chisel	3/8	7	1.1 mm N143C-K	1.3 mm	1.5 mm	1.6 mm	12" (30 cm)	
000000000000	Micro Chisel	1/4	7	E143MC-K				10" (25 cm)	
000000000000	Micro Chisel	1/4	7		E650MC-K			up to 16" (40 cm)	
05.00000000000000000000000000000000000	Semi Chisel	3/8 LOW PRO	7	N143C-K					
10000000000000000000000000000000000000	Semi Chisel	3/8 LOW PRO	7		N150C-N			from 12" to 16" (from 30 to 40 cm)	
Contraction of the second	Semi Chisel	3/8 LOW PRO	7		N150C-K				
000000000000000000000000000000000000000	Semi Chisel	.325	7		K250C-N				
00000000000000000000000000000000000000	Semi Chisel	.325	7		K250C-K				
000000000000000000000000000000000000000	Semi Chisel	.325	7			K258C-N		from 11" to 20" (from 28 to 50 cm)	
000000000000000000000000000000000000000	Semi Chisel	.325	7			K258C-K			
Q= 4000000000000000000000000000000000000	Semi Chisel	.325	7				K263C-N		
	Semi Chisel	.325	7		K250NK-K			from 13" to 18" (from 33 to 45 cm)	
000000000000000000000000000000000000000	Chisel	.325	7		K250L-N	K258L-N	K263L-N	from 11" to 20" (from 28 to 50 cm)	
00000000000	Semi Chisel	3/8	7		A350EP-N				
00000000000000000000000000000000000000	Semi Chisel	3/8	7			A358EP-N		up to 36" (up to 90 cm)	
A the second of the	Semi Chisel	3/8	7				A363EP-N		
000000000000000000000000000000000000000	Pro-Chisel	3/8	7			A358EP-K			
00000000000000000000000000000000000000	Pro-Chisel	3/8	7			A358LM-N		from 13" to 24" (from 33 to 60 cm)	
00000000000	Pro-Chisel	3/8	7				A363LM-N		
00000 00000	Semi Chisel	404	7				B463EP-N		

			K		50		С		K	072		EOM
Z		<b>F</b>							$\mathbf{\Phi}$	# <b>\$ ()</b>		
CHAIN			.325"		.050"		Semi-Chisel	Anti-	kickback tooth	N° links reel length	L	oop boxes, reels
4	۲	ļ	Pitch		Gauge		Tooth type		i-kickback rotection			
IDENTIFY		Α	3/8"	50	.050" (1.3 mm)	C	Semi-Chisel	К	•		EOM	
		В	.404	58	.058" (1.5 mm)	EP	Type "E" professional (Semi-Chisel)	Ν	<b>(</b>		LOW	
OF W		Ε	1/4"	63	.063" (1.6 mm)	LM	Magna Chisel (PRO-CHISEL)				EEF	
MOH		Κ	.325"	43	.043" (1.1 mm)	MC	Micro Chisel					
		N	3/8"Lo Pro			NK	Narrow Kerf				REM	



# Accessories for Chainsaws and Pruners - Description of chains

		<del>(</del>						>		
			Electric		Р	etrol ch	nainsaw	/S		Description
			chainsaws	< 35 cc	35 - 4	45 cc	45 -	60 cc	> 60 cc	
•	•		•	•	•					Recommended for small and medium displacement chainsaws. Clean cut, high performance. Installed on pruner chainsaws.
•			•	•	•					Compact, lightweight and strong. The bar-chain combination offers a weight reduction of around 15% compared to a traditional chain.
•	•		•	•	•					Maximum performance level. Ideal for intensive pruning work.
•			•	•	•					Developed for DIY applications. Guarantees low vibration and maximum safety thanks to the anti-kickback tooth.
	•	•			•	•	•	•		Lightweight and high performance. This chain was developed for professionals who need an .325" pitch chainsaw.
	•	•			•	•	•			Developed for lightweight chainsaws, guarantees optimal performance and low power absorption.
	•	•			•	•	•			Developed for professional users requiring an .325" pitch chainsaw.
		٠				•	•	•	•	Featuring high performance and strength, this chain is specifically designed for demanding professional applications.
		٠				•	•	•	•	The 3/8 chisel chain has always been the benchmark for professional users.
		•						•	•	Designed to handle the heaviest duty applications. Unstoppable and super strong.

Pitch	EMAK	OREGON	CARLTON	WINDSOR	we for	T		5)		÷
1/4	E650MC-K	25AP	E1MC-BL	50K	90°	30°	.025	85° - 90°	60°	5/32"- 4.0 mm
3/8 LP	N143C-K	90SG	N4C-BL	43RG						
3/8 LP	N150C-N	91VXL	N1C	50R	90°	35°	.025	85° - 90°	60°	5/32"- 4.0 mm
3/8 LP	N150C-K	91VG	N1C-BL	50RG						
.325	K250C-N/K	20BPX	K1C-K1C-BL	50J - 50JG						
.325	K258C-N/K	21BPX	K2C-K2C-BL	58J - 58JG	90°	30°	.025	80° - 90°	60°	3/16"- 4.8 mm
.325	K263C-N	22BPX	K3C	63J - 63JG	90	30	.025	00 - 90	00	3/10 - 4.0 11111
.325	K250NK	95VPX	K1NK-BL	50JSG						
.325	K250L-N	20LPX	K1L	50JL						
.325	K258L-N	21LPX	K2L	58JL	80°	30°	.025	85° - 90°	60°	11/64"- 4.5 mm
.325	K263L-N	22LPX	K3L	63JL						
3/8	A350EP-N	72D - 72DP	A1EP	50A						
3/8	A358EP-N	73D - 73DP	A2EP	58A	90°	35°	.025	85° - 90°	60°	7/32"- 5.5 mm
3/8	A363EP-N	75D - 75DP	A3EP	63A	90.	30	.025	00 90.	60.	//32 - 5.5 11111
3/8	A358EP-K	73V	A2EP-GL							
3/8	A358LM-N	73LGX	A2LM	58APL	80°	30°	.025	80° - 90°	60°	7/32"- 5.5 mm
3/8	A363LM-N	75LGX	A3LM	63APL	00	50	.020	00 - 90	00	1/32 - 3.3 11111

# Accessories for Chainsaws and Pruners - Guide-bars and chains

4		Disc Her	1	3		~	Contraction of the second	~ 0			0		
	Guide	bars	Ch	ains		Reel Emak 1		Reels Emak 2		Oleo-I new refe		Machin	es
	Length	Part code	Pitch x gauge	N. links Type	Part code	Type	Part code	N. links Type	Part code	Type	Part code	GS 220 Li-lon 65i 30 65i 30 657 360 657 360 657 360 937 - 65 370 - 65 371 937 - 65 370 - 65 371 937 75 - 65 370 - 65 31 937 75 - 65 310 - 65 31 937 75 - 65 310 - 65 31 941 CS - 65 410 - 65 41 65 44 - 65 440 - 55 45 - 65 451 65 44 - 65 440 - 55 45 - 65 451	947 - 992 - 655 - 500 6581 51 - 6581 560 - 6581 560 956 962 65 650 - 656 651 65 770 - 65
is 🗋		50180029R*	.3/8" x .050" (1.3mm)	56-91 PS	3063006*	•							,
	10" - cm 25	63090030R	.3/8" x .043" (1.1mm)	39-90 SG	000000	N143C-K-100REM	3063037A	N143C-K-025REM	3063023A	N143C-K-039E	30629019A		
	12" - cm 30	54050043	.3/8" x .043" (1.1mm)	45-90 PX		N143C-K-100REM	3063037A	N143C-K-025REM	3063023A	N143C-K-045E	30629041	•	
	10" - cm 30	3061025R	.1/4" x .043" (1.1mm)	A4SMB	3062055R							•	
	10" - cm 30	3061026R	.1/4" x .043" (1.1mm)	A4SMB	3062055R							•	
										N150C-K-045E	30629013A	• •	
	12" - cm 30	50030232R	.3/8" x .050" (1.3mm)	45-91 VG						N150C-N-045E	30629031A	o o	
	14" 05	0005000405	0/01 x 05011 /4 0	E0.04.10						N150C-K-050E	30629036A		
	14" - cm 35	093000313K	.3/8" x .050" (1.3mm)	50-91 VG						N150C-N-050E	30629032A		
	14" om 05	50020100D	2/0" v 050" (1 0mm)	ED 01 VC						N150C-K-052E	30629015A	• • • • •	
	14" - cm 35	50030190R	.3/8" x .050" (1.3mm)	52-91 VG						N150C-N-052E	30629033A	0 0 0 0	
$\square$	14" - cm 35	50030190R	.3/8" x .050" (1.3mm)	53-91 VG						N150C-K-053E	30629016A	•	
										N150C-N-055E	30629034A		
$\square$										N150C-K-056E	30629017A		
										N150C-N-056E	30629035A		
	16" - cm 41	50052012R	.3/8" x .050" (1.3mm)	57-91 VG						N150C-K-057E	30629018A	••••	
	16" - cm 41	004001108R	.3/8" x .050" (1.3mm)	57-91 VG						N150C-K-057E	30629018A		
D	16" - cm 41	50062006R	.325" x .050" (1.3mm)	66-95 VP						K250C-K-066E	30629004A		
	107	00000005	005"							K250C-K-066E	30629004A	••	
	16" - cm 41	093800065	.325" x .050" (1.3mm)	66-95 VP		K250C-K-100REM K250C-N-100REM	3063015A 3063014A	K250C-N-025REM	3063030A	K250C-K-066E K250C-K-072E	30629004A 30629027A	0	•
	18" - cm 46	50230058R	.325" x .050" (1.3mm)	72-95 VP		NEODO IN TOUNEM	000001111			K250C-K-072E	30629027A	•	
	18" - cm 46	50310206R	.325" x .050" (1.3mm)	72-95 VP						K250C-K-072E	30629027A		•
	16" - cm 41		.325" x .058" (1.5mm)		001000710R						0002002		•
	18" - cm 46									K258C-K-072E	30629007A		•
	20" - cm 51		.325" x .058" (1.5mm)	78-21 BP						K258C-K-078E	30629008A		0 0 0
	20" - cm 51	50310207R	.325" x .058" (1.5mm)	78-21 BP		K258C-N-100REM	3063017A		0000000	K258C-K-078E	30629008A		•
	15" - cm 38	50012051*	.325" x .058" (1.5mm)	64-21 LP		K258L-N-100REM K258C-K-100REM	3063019A 3063018A	K258C-N-025REM	3063032A	K258C-K-064E	30629039A		0 0 0
$\square$	16" - cm 41	50012035R	.325" x .058" (1.5mm)	66-21 BP	001000710R	12000-IV-100DEIW	00000104						• 0
	18" - cm 46	50012036R	.325" x .058" (1.5mm)	72-21 BP						K258C-K-072E	30629007A		• 0
	20" - cm 51	50012037R	.325" x .058" (1.5mm)	78-21 BP						K258C-K-078E	30629008A		• 0
	18" - cm 46		.3/8" x .058" (1.5mm)							A358EP-K-068E			0 0
	18" - cm 46	50022010R	.3/8" x .058" (1.5mm)	68-73 DP						A358EP-K-068E			0 •
	20" - cm 51	50022011R	.3/8" x .058" (1.5mm)	72-73 DP						A358EP-K-072E			0 •
					00400077-17					A358LM-N-072E	30629022*		0 0
	22" - cm 56		.3/8" x .058" (1.5mm)		001000/54R*								0 0
	18" - cm 46	00200106K	.3/8" x .058" (1.5mm)	68-73 DP			00000000			1250ED K 070	20600000		•
$\square$	20" - cm 51	50250107R	.3/8" x .058" (1.5mm)	72-73 DP		A358EP-K-100REM A358EP-N-100REM		A358LM-N-025REM	3063035*	A358EP-K-072 A358LM-N-072E	30629002		•
	24" - cm 61	50250108B	.3/8" x .058" (1.5mm)	84-73 DP		A358LM-N-100REM		AUDULINI'N-UZUNEINI	0000020	AUJULINI-N-U/ZE	00020022		•
			.3/8" x .058" (1.5mm)	68-73 DP									•
Б		50310221R	.3/8" x .058" (1.5mm)							A358EP-K-068E	30629001A		•
Б	20" - cm 51		.3/8" x .058" (1.5mm)							A358LM-N-072E			•
										A358EP-K-072E			
	20" - cm 51	097000245R	.3/8" x .058" (1.5mm)	72-73 DP						A358LM-N-072E			
	25" - cm 64	500220/1D*	.3/8" x .058" (1.5mm)	00 70 00						A358EP-K-088E			0



## Accessories for Chainsaws and Pruners - Guide-bars and chains











	<b>.</b>																		
	Guide	e bars	Ch	ains		Reels Emak 1		Reel Emak 2		Oleo-l new refe		Machines							
	Length	Part code	Pitch x gauge	N. links Type	Part code	Type	Part code	N. links Type	Part code	Type	Part code	GS 220 Li-lon GSI 30 GST 360 GST 360 GST 360 GST 360 GST 360 GS 36 C GS 370 GS 371 S37 - GS 370 - GS 371 S37 - GS 370 - GS 371 S47 - GS 410 C - GS 41 - GS 411 941 C - GS 410 C - GS 41 - GS 411 941 C - GS 410 C - GS 45 - GS 451 941 - 952 - GS 520 956 956 966 966 966 966 966 966 962 966 962 962							
	10" - cm 25	50030352R	.1/4" x .050" (1.3mm)	60-25 AP		E650MC-K-100REM	3063013A	E650MC-K-025REM	3063029A	E650MC-K-060E	30629021A								
	18" - cm 46	50022014*	.3/8" x .058" (1.5mm)	68-73 DP								0 0							
	20" - cm 51	50022015R*	.3/8" x .058" (1.5mm)	72-73 DP						A358EP-K-072E	30629002A	0 0							
	20 01101	COULEUTON		12 10 01						A358LM-N-072E	30629022*	0 0							
•	24" - cm 61	50090039R*	.3/8" x .058" (1.5mm)	80-73 LP								0							
stellite nose	20" - cm 51	50250111R	.3/8" x .058" (1.5mm)	72-73 DP													A358EP-K-072E	30629002A	•
			. ,			A358EP-K-100REM	3063009*			A358LM-N-072E	30629022*	0							
	24" - cm 61	50250112R	.3/8" x .058" (1.5mm)	84-73 DP		A358EP-N-100REM	3063008A	A358LM-N-025REM	3063025*			•							
	28" - cm 71	50250113R	.3/8" x .058" (1.5mm)	92-73 DP		A358LM-N-100REM	3063010A					•							
ga	30" - cm 76	50250110R*	.3/8" x .058" (1.5mm)	102-73 DP								0							
	18" - cm 46		.3/8" x .058" (1.5mm)	68-73 DP						A358EP-K-068E	30629001A	0							
	20" - cm 51	097000247R*	.3/8" x .058" (1.5mm)	72-73 DP						A358EP-K-072E	30629002A	•							
_											A358LM-N-072E	30629022*	0						
		097000249R	.3/8" x .058" (1.5mm)	88-73 DP						A358EP-K-088E	30629003A								
	30" - cm 76	098000014R*	.3/8" x .058" (1.5mm)	98-73 DP								•							

(1) Non-European countries only. • Standard cutting systems. • Compatible cutting systems. • While stocks last

	20E" v 062" (1 6mm)	67-22PBX		K263C-N-100REM	3063020A		2062022*	K263C-N-067E	30629029A
	.325" x .063" (1.6mm)	74-22PBX			3003020A	K263C-N-025REM	3063033*	K263C-N-074E	30629030A
	.325" x .063" (1.6mm)					K263L-N-025REM	3063034*		
Supplementary	.3/8" x .063" (1.6mm)	66-75LGX		A363LM-N-100REM	3063012	A363LM-N-025REM	3063027*	A363LM-N-066E	30629025*
chains	.3/0 X.003 (1.01111)	72-75LGX				ADODLINI-IN-UZOREINI	3003027	A363LM-N-072E	30629026*
	0/011-00011 (4.0	66-75D-DP			3063011A	A363EP-N-025REM		A363EP-N-066E	30629023*
	.3/8" x .063" (1.6mm)	72-75D-DP		A363EP-N-100REM	3003011A	AJOJEP-IN-UZJREINI		A363EP-N-072E	30629024*
	.3/8" x .050" (1.3mm)	72D-DP		A350EP-N-100REM	3063007A				

		Pitch	100" roll	25" roll
		3/8"	1640 links	412 links
	Number of chain links	.325"	1848 links	464 links
	in chain roll sizes	.404"	1484 links	372 links
		.1/4"	2392 links	600 links

## Accessories for Chainsaws and Pruners - Range of shears, loppers and pruning saws

#### **COMFORT / UNIVERSAL models**

Professional pruning shears with a curved cutting head to prevent shock loads on the wrist and designed to hold the branch steady while making the cut. Hot forged lightweight aluminium handle and anvil and blade in high carbon steel. Cutting capacity: 25 mm. Suitable for all types of cutting duties: vineyards, orchards, olive groves and gardening. Pack: carton (6 pcs.).

**COMFORT** model with ergonomic handgrip and cutting head aligned with the branch. Weight: 215 g.

**UNIVERSAL** model with specific handle for user comfort for both right-handed and left-handed operators. Weight: 210 g.

	COMFORT pruning shears	3063066
	UNIVERSAL pruning shears	3063069
	COMFORT pruning shears replacement blade	3063218
10	UNIVERSAL pruning shears replacement blade	3063215
	COMFORT and UNIVERSAL pruning shears replacement spring	3063216
> miliji	COMFORT and UNIVERSAL pruning shears replacement lock	3063217

#### Models TR80 / TR80M

Model **TR80** professional loppers with curved anvil and model **TR80M** with straight anvil, with lever-assisted movement (the S-shaped tie-bar, allows lopping of larger diameter branches with reduced force and without the transmission of shock loads to the operator). Oval section reinforced aluminium handles with ergonomic non-slip grips. Hot forged blades in high carbon steel and anvil in lightweight aluminium alloy. Length: 80 cm. Suitable for all types of cutting duties: orchards, olive groves and gardening. Pack: carton (4 pcs.). Model **TR80** Weight: 800 g, Cutting capacity: 40 mm.

Model **TR80M** Weight: 1050 g, Cutting capacity: 45 mm.

	TR80 lopper	3063073
	TR80M lopper	3063076
	TR80 loppers replacement blade	3063221
T 00 🕾	TR80 loppers replacement pivot pin	3063219
	TR80M loppers replacement blade	3063222
<b>**</b>	TR80M loppers replacement pivot pin	3063220
6.0	TR80M loppers replacement anvil	3063223

#### Models SRM18R / SRM30 / SRM35T4

Professional pruning saws with 35 cm curved blade, 18 cm straight blade, folding blade with click-lock closing system and 30 cm blade with sheath with adjustable buckle. Replaceable blades made of high carbon steel with a hard chrome coating that also provides anticorrosion performance. Teeth ground on 3 sides with pulse-hardened tips and hollow ground finish for easier penetration and reduced friction. Ergonomic rubber-clad handle. Recommended for pruning vines and for general gardening duties.

Model SRM18R blade length: 18 cm, Weight: 210 g, Pack: carton (10 pcs.).

Model SRM30 blade length: 30 cm, Weight: 240 g, Pack: carton (10 pcs.).

Model SRM35T4 35 cm blade, 4 m telescopic pole (extension: 250-450 cm), Weight: 1500 g.

The saw features a double blade: upper blade for cuts of up to 10 cm and the lower side to use as a stroke limiter.

	SRM18R pruning saw	3063063
	SRM30 pruning saw	3063067
	SRM35T4 pruning saw	3063047R
1	Telescopic pole	3063056R
CI and a company of the company of t	SRM18R pruning saw replacement blade	3063224
	SRM30 pruning saw replacement blade	3063225
	SRM35T4 pruning saw replacement blade	3063047R



### **Accessories for Chainsaws and Pruners - Sundry**

Part number												Μ	ac	hir	nes	;											
	GS 220 Li-lon	GSi 30	0M 1800 E - GS 180 E	0M 2000 E - GS 200 E	GS 35 – GS 350 GS 35 C - GS 350 C	937 - GS 370 - GS 37 - GS 371	941 C - GS 410 C - GS 41 - GS 411	941 CX - GS 410 CX	GS 44 - GS 440 - GS 45 - GS 451	GS 940	947	952 - GS 520	GSH 51 - GSH 510 - GSH 56 - GSH 560	956	962	GS 650 - GS 651	971	GS 720	981	GS 820	965 HD	985 HD	999 F	925 - GS 260 - GST 250	932 C - 932 CK - GST 360	PP 250 - PPX 250	PP 270 - PPX 270 - PPX 271

#### **Round bars**

Special files for sharpening chain cutting edges. Available with various diameters in accordance with the chain to be sharpened. All bars are 8"/200 mm in length. Packing: carton. Quantity per carton: 6. Minimum order: 1 carton.

Ø 5/32" - 4.0 mm suitable for chain type 91VG, 91S, 90VG, 25AP, 91PL	001000605	0	0	0	0	0	0	0			0													0	0		
Ø 11/64" - 4.5 mm suitable for chain type 90SG	001000606																									0	0
Ø 3/16" - 4.8 mm suitable for chain type 20BP, 95VP, 21BP, 21LP									0	0		0	0	0	0												
 Ø 7/32" - 5.6 mm suitable for chain type 59AC, 73DX, 73LP, 73DP													0	0	0	0	0	0	0	0	0	0	0				
Ø 13/64" - 5.2 mm suitable for chain type 59AC, 73DX, 73LP, 73DP as above, for significantly worn chains	001000592													0	0	0	0	0	0	0	0	0	0				

#### Bar cover

The bar cover is indispensable for operator safety and to prevent chain damage during transport.

Length 25 cm	W000139																									0	0
Length 25-30 cm	1144033	0	0																					0	0	0	0
Length 35 cm	1144038R			0		0	0	0					0												0		
Length 40 cm	1144043R				0	0	0	0	0	0	0	0	0	0	0	0											
Length 45 cm	1144048R									0		0	0	0	0	0		0	0			0					
Length 50 cm	1144053													0	0	0	0	0	0	0	0	0	0				

#### Flat files

Files required for sharpening of the depth limiter and to keep it at the correct distance from the cutting edge. Packing: carton. Quantity per carton: 12. Minimum order: 1 carton.


#### Harness

Single harness designed for pruners.

# Precision, safety and freedom of movement: all the ingredients of the perfect cut.

### **Technology and comfort**

With their high performance engine and top-quality blades, **Oleo-Mac** hedgetrimmers are a guarantee of excellence. Lightweight, powerful and easy to use, these tools are perfect for tackling all types of hedges with clean and accurate cutting action, essential for the aesthetic results of the job and to protect the health of the plants. Ease of use of **Oleo-Mac** hedgetrimmers is assured also by the Primer and EasyOn devices, designed to facilitate engine starting, even in cold weather conditions.



**1** High quality blades with top cutting edge ensure a clean and precise cut that will not damage vegetation. Equipped with adjustment system for adaptability to any type of foliage.

**2** Professional grade aluminium gear case, drive linkage with pinion carried in bearings and rods with rollers, combining to guarantee long life, low noise and minimal vibration.

**3** "EasyOn" system to guarantee reduced effort and speed of starting.

**4** Model with double-edged blade has 180° swivel handle for easy trimming even when working at an angle (**HC 246 P, HC 247 P**).

**5** Large paper air filter for higher filtration capacity and more effective engine protection, even in dusty conditions.

**6** Anti-vibration system utilizing 4 springs guaranteeing total isolation from the operator's hands (**HC 246 P, HC 247 P**).

7 On models BC 241 H and BC 241 HL the blade can be adjusted through 12 different positions from 0° to 180° to ensure the best working position at all times.

8 Electric models with double safety switch on the grip for maximum operator safety.



### **Hedgetrimmers**



### **Guide to selection**

		HOME	COUNTRYSIDE	WOODLAND	URBAN
CUTTING HEDGES WITH	Electric Hedgetrimmers	HC 605 E HC 750 E			
SMALL STEMS	Battery-powered Hedgetrimmers	HCi 45			
CUTTING LARGE HEDGES	Professional petrol engine Hedgetrimmers		HC 2 HC 2 HCS	247 P	
WITH DENSE VEGETATION	Petrol engine shaft Hedgetrimmers		BC 2 BC 24		

### **Proper maintenance**

- Check the condition of the blade. If excessive wear is evident, contact a service centre.
- After each session, free the blade of any debris that has collected; when clean, spray the blade with a light coating of thin oil to prevent rust.
- Sharpen the blade periodically with the special tool provided.
- **Clean the machine** regularly with a soft brush or a cloth.
- Periodically, inspect the **air and fuel filter** (models with petrol engine), and replace if necessary.
- **Clean the cylinder fins** regularly, using a brush or compressed air (models with petrol engine).
- Periodically, inspect the spark plug, check the electrode gap (0.5 mm) and verify the condition of the exhaust silencer (models with petrol engine).
- Grease the speed reduction/drive mechanism every 20 working hours.

#### **Electric Hedgetrimmers**

Lightweight, compact and agile: the practical electric hedgetrimmers are equipped with a motor that offers performance comparable to the petrol engine models. Electric hedgetrimmers, designed to handle smaller occasional jobs with ease, are the ideal tools for amateur gardeners. Suitable for trimming and pruning medium size hedges or bushes and relatively sparse vegetation, these tools are fitted with a quiet running motor that makes them suitable for use around residential areas.

	HC 605 E	HC 750 E
Power	0.60 kW	0.70 kW
Voltage	230 V	230 V
Frequency	50 Hz	50 Hz
Type/Blade	double	double
Length/Blade	570 mm	700 mm
Pitch/Blade	30 mm	35 mm
Maximum cutting thickness	15 mm	20 mm
Sound pressure/power level	78/95.4 dB(A)	86/94.9 dB(A)
Lh/rh vibration level	2.3/2.9 m/s <sup>2</sup>	< 2.5 m/s <sup>2</sup>
Weight	3.6 Kg	4.3 Kg

#### **Battery-powered Hedgetrimmers**

The freedom of movement allowed by the absence of a power cable makes battery-powered hedgetrimmers ideal for duties around the garden. Equipped with high quality laser-treated blades to ensure high cutting precision without damaging vegetation, battery-powered hedgetrimmers are the perfect solution thanks to their ergonomic design and total absence of exhaust emissions. The rugged gearbox ensures reliability and long life, while the batteries provide up to 2 hours of continuous operation so that jobs can be completed on a single charge.

	Atome Plus
	HCi 45
Motor type	Brush
Voltage	40 V
Operating batteries	Bi 2,5 OM / Bi 5,0 OM
Maximum motor power	340 W
Blade type	dual action
Blade length	45 cm
Blade tooth spacing	20 mm
Sound pressure/power level	82.7/92,2 dB(A)
Lh/rh vibration level	< 2.5 m/s <sup>2</sup>
Running time, light use	60' (2.5 Ah) / 120' (5.0 Ah)
Running time, intensive use	45' (2.5 Ah) / 90' (5.0 Ah)
Weight without battery	3.0 Kg
Charging time	110' (2.5 Ah) / 220' (5.0 Ah)





#### **Professional petrol engine Hedgetrimmers**

The professional hedgetrimmers have all the features needed to prune very large and thickly vegetated hedges without problems. Powerful and rugged and yet still light enough to be easily manageable, these models have steel blades and an aluminium gearbox: top quality components that ensure consistently high efficiency through time.

Accessories for HCS 247 P			*
Deflector Useful for collecting foliage to ensure it doesn't remain lodged in the hedge, hindering the progress of the operator. Single blade deflector			Contraction of the second
58040150	shanp (Ecsycin	stanp (Easych	Strange Eusyca AlwaysOn
	HC 246 P	HC 247 P	HCS 247 P
ower	1.0 HP - 0.75 kW	1.0 HP - 0.75 kW	1.0 HP - 0.75 kW
isplacement	21.7 cm <sup>3</sup>	21.7 cm <sup>3</sup>	21.7 cm <sup>3</sup>
ype/Blade	double	double	single
ength/Blade	600 mm	750 mm	750 mm
itch/Blade	35 mm	35 mm	35 mm
ound pressure/power level	98,8/108 dB(A)	98,8/108 dB(A)	98,8/108 dB(A)
n/rh vibration level	3,8/4,5 m/s <sup>2</sup>	3,8/4,5 m/s <sup>2</sup>	6.6/8.6 m/s <sup>2</sup>
/eight	5.2 Kg	5.4 Kg	5.2 Kg

#### Petrol engine shaft Hedgetrimmers

Uneven or steeply sloping terrain and hard-to reach vegetation are no longer a problem for pruning work thanks to the shaft hedgetrimmers. The ergonomic and comfortable handles are equipped with safety switches designed to stop the tool if the operator releases it. High cutting quality is achieved thanks to the double-edge blade, adjustable through 180° with 12 intermediate positions.



8.0/6.5 m/s<sup>2</sup>

7.1 Kg

93.4/104.7 dB(A) 8.0/6.5 m/s<sup>2</sup>

6.8 Kg

Lh/rh vibration level

Weight





## **Cutting grass**

#### **Brushcutters**

FINISHING OFF THE LAWN ON SMALL AND FLAT GROUND

FINISHING OFF THE LAWN ON LARGE TRACTS OF LAND

FINISHING OFF THE LAWN ON WIDE AND DISCORDANT TERRAIN

CUTTING RUSHES, CLEANING THE UNDERGROWTH



Lawnmowers



**Flail mowers** 



**Garden Tractors** 



**CUTTING THE GARDEN LAWN** 


TRIMMING AND MOWING GRASS, WEEDS, INVASIVE VEGETATION

CUTTING THE LAWN GRASS ON A LARGE SCALE

# Lawns, ditches, undergrowth: a perfect cut knows no obstacles.

### **Technology and comfort**

**Oleo-Mac** has designed a brushcutter for all types of cutting and finishing work. **Oleo-Mac** models are equipped with engines that deliver a high torque even at low speed. The many features of these models, including the self-lubricating bushes and ergonomic handles, ensure the maximum user comfort when working with these tools. Other aspects, such as the generous size of the clutch, the steel composition of the crankshaft or the two piston rings, make our brushcutters safe and reliable workmates that are guaranteed to endure through time. The safety devices provided make **Oleo-Mac** tools suitable for both professional and home use.



1 Forged steel crankshaft and piston with two rings: guarantees longer working life (BC 241, BC 270, BC 300, BC 350, BC 400, 741, 746, 753, BC 530, BC 550 MASTER, SPARTA 381, SPARTA 441, SPARTA 441 BP).

2 Ergonomic loop and handles: clad in soft rubber to provide an anatomic and comfortable grip of the tool in all operating conditions (**BC 241, BC 270, BC 300, BC 350, BC 360, BC 400, BC 530, BC 550 MASTER, BCF 530**).

**3** "AlwaysOn" on/off system: returns automatically to the start position after each stop, avoiding flooding of the engine (**BC 241, BC 270, BC 300, BC 350, BC 400, BC 530, BC 550 MASTER, BCF 530, SPARTA 381, SPARTA 441**).

**4** Adjustable anti-vibration system allowing adaptation of ergonomic machine features (handles, harness) to any height and build of operator.

**5** Filter support with anti-backflow element (Emak patent): prevents the filter from becoming fouled by fuel and guarantees longer operation between filter maintenance procedures (**BC 241, BC 270, BC 300, BC 350, 741, BC 400, BCF 430, BC 530, BC 550 MASTER, BCF 530**).

**6** User-friendly starting "EasyOn" system that ensures smooth engine pick-up with no kickback and a limited number of pulls.

7 Models **BC 241 D** and **BC 300 D** characterised by lightweight engines and user comfort, can be used to drive various applications thanks to the "no tools" quick coupling system.

8 Large size paper air filter for higher filtration capacity, guaranteeing excellent protection of the engine also in very dusty conditions (BC 270, BC 300, BC 350, BC 400, BCF 430, 741, 746, 446 BP ERGO, 753, 755 MASTER, 453 BP ERGO, BC 530, BC 550 MASTER, BCF 530, SPARTA 381, SPARTA 441, SPARTA 441 BP).



### **Brushcutters**



### **Guide to selection**

		HOME	COUNTRYSIDE	WOODLAND	URBAN
	Electric Trimmers	TR 61 E / TR 91 E			
FINISHING OFF THE LAWN ON	Battery-powered Brushcutters	BCi 30			
SMALL AND FLAT GROUND	Lightweight Brushcutters	SPART SPARTA 25 / S	SPARTA 250 TR A 250 S SPARTA 250 T / BC 241 T		BC 241 S / BC 241 T
	Multifunction petrol engine Brushcutters		BC 241 D	/ BC 300 D	
FINISHING OFF THE LAWN ON	4-stroke petrol engine Brushcutters	BC 360 4S	/ BC 360 4T		BC 360 4S / BC 360 4T
LARGE TRACTS OF LAND	Medium power petrol engine Brushcutters	SPARTA 441 S / BC 270 S / BC 2	/ SPARTA 381 T / SPARTA 441 T 270 T / BC 300 S 350 S / BC 350 T		
	H series medium power petrol engine Brushcutters		40 T / BCH 400 T BCH 400 BP		
FINISHING OFF THE LAWN ON WIDE AND DISCORDANT TERRAIN	Professional petrol engine Brushcutters		746 S / 7	400 S / BC 400 746 T / 753 T / / BC 530 T / BC	
CUTTING RUSHES, CLEANING THE UNDERGROWTH	Backpack petrol engine Brushcutters			1 BP / BCF 430 3 BP ERGO / B	) / 446 BP ERGO SCF 530

### **Proper maintenance**

- Clean the **air filter** after every 10 hours of operation, replace if excessively soiled or damaged.
- Inspect the **fuel filter** periodically, replace if damaged or excessively soiled.
- Clean the **cylinder fins** by brushing, or blasting with compressed air.
- Clean the **spark plug** periodically and **check the electrode gap**.
- Check the **grease level** on the bevel drive after every 30 hours of use.
- Grease the end of the flexible pipe after every 20 hours of use, and the joint of the rigid pipe (backpack models) after every 100 hours.
- Clean the machine and the cutter assembly at the end of every job.
- Sharpen the **blade** periodically.

### **Electric Trimmers**

Electric trimmers are the perfect tool for clearing small plots of land, combining high performance with easy use. Ranging in power from 600 to 850W, these tools are particularly indicated for occasional jobs at home, such as tidying the lawn and finishing the edges.

	D d d	2001
	Home Plue	Home Flue
	TR 61 E	TR 91 E
Power	600 W	850 W
Voltage/Frequency	120-230 V/50-60 Hz	120-230 V/50-60 Hz
Tube diameter	22 mm	22 mm
Grip	single	single
Cutting components	105 mm dia. Tap&Go head with 1.65 mm dia. line	109 mm dia. Tap&Go head with 1.60 mm dia. line
Harness	optional	single
Sound pressure/power level	86/95 dB(A)	87/95 dB(A)
Lh/rh vibration level	5.4/3.1 m/s <sup>2</sup>	6.4/6.0 m/s <sup>2</sup>
Dry weight without cutting tools	3.2 Kg	3.5 Kg

#### **Battery-powered Brushcutters**

The BCi 30 is an irreplaceable tool for working around the garden. Combines the low weight and ease of use typical of battery powered tools with the practicality of a Load&Go line head, easily refillable without the use of tools. Performance is fully comparable with that of a medium power petrol engine brushcutter, with 30 cm cutting diameter and 2 mm diameter "Pro-Silent" line.

	Plus
	BCi 30
Motor type	Brush
Voltage	40 V
Operating batteries	Bi 2,5 OM / Bi 5,0 OM
Maximum motor power	340 W
Cutting diameter	30 cm
Cutting equipment	103 mm dia. Load&Go line head with 2 mm dia. nylon line
Handle	single, adjustable
Sound pressure/power level	81/94.1 dB(A)
Lh/rh vibration level	< 2.5 m/s <sup>2</sup>
Running time, light use	30' (2.5 Ah) / 60' (5.0 Ah)
Running time, intensive use	20' (2.5 Ah) / 40' (5.0 Ah)
Weight without battery	2.9 Kg
Charging time	110' (2.5 Ah) / 220' (5.0 Ah)





#### **Lightweight Brushcutters**

Lightweight brushcutters are recommended for tending the lawn and finishing the edges, both around the home and in larger open spaces. Our models offer different solutions and characteristics that make them suitable for all types of users, from beginners to groundcare professionals. Compactness, easy handling and power are the distinctive features of these tools, which combine high performance with the maximum comfort. The engine of **BC 241** models has been updated in terms of performance: constant torque and power output also at low speeds for improved working capacity.

	<b>A</b>		🏓 👔 🖉
Only available in certain markets	A second se	A second	L'
	AT CENTRE OF THE	A CONTROL OF CONTROL O	A CONTRACTOR OF
	SPARTA 25 TR SPARTA 250 TR	SPARTA 250 S	SPARTA 25 SPARTA 250 T
Power/Displacement	1.0 HP - 0.8 kW/25.4 cm <sup>3</sup>	1.0 HP - 0.8 kW/25.4 cm <sup>3</sup>	1.0 HP - 0.8 kW/25.4 cm <sup>3</sup>
Tube diameter	22 mm	26 mm	26 mm
Grip	single	single	handlebar
Cutting components	105 mm dia. Tap&Go head with 2.00 mm dia. line	130 mm dia. Tap&Go head with 2.40 mm dia. line	130 mm dia. Tap&Go head with 2.40 mm dia. line 255 mm dia. disc with 3 blades
Harness	optional	single	single
Fuel tank capacity	0.75 L	0.75 L	0.75 L
Sound pressure/power level	94/107 dB(A)	97/109 dB(A)	97/109 dB(A)
h/rh vibration level	7.1/10.1 m/s <sup>2</sup>	8.4/8.1 m/s <sup>2</sup>	3.7/4.5 m/s <sup>2</sup>
Dry weight without cutting tools	4.5 Kg	5.6 Kg	6.2 Kg



Power/Displacement Tube diameter Grip Cutting components

Harness

Fuel tank capacity Sound pressure/power level Lh/rh vibration level Dry weight without cutting tools

BC 241 S	BC 241 I
1.2 HP - 0.9 kW/21.7 cm <sup>3</sup>	1.2 HP - 0.9 kW/21.7 cm <sup>3</sup>
24 mm	24 mm
single	handlebar
130 mm dia. Load&Go head with 2.40 mm dia. line 255 mm dia. disc with 3 blades	130 mm dia. Load&Go head with 2.40 mm dia. line 255 mm dia. disc with 3 blades
single	single with cushion
0.40 L	0.40 L
91.5/106 dB(A)	91.5/106 dB(A)
4.8/4.6 m/s <sup>2</sup>	1.5/2.5 m/s <sup>2</sup>
4.5 Kg	5.2 Kg

BC 241 S, BC 241 T available also with **Speed&Go** line head. See page 62 for more information. Power/Displacement

Shaft arm diameter

Handle

Tank capacity Weight of engine unit

#### **Multifunction petrol engine Brushcutters**

As the name suggests, multifunction brushcutters have multiple uses. Designed to satisfy the demands of both private and professional users, they combine the performance of different machines in a single tool. As well as pruning bushes, they are very useful for cutting the lawn, trimming hedges and blowing away leaves or debris. Thanks to the separately purchasable applications and the no-tools quick coupling system, changing the activity in the same work session can be done simply and rapidly. The models in the catalogue are available with two engine displacements, both compatible with the same applications.





### **Multifunction petrol engine Brushcutters**

Machine overall length Bar length Chain (pitch x gauge) Oil tank capacity Shaft arm diameter Sound pressure/power level Lh/rh vibration level Weight of application

Machine overall length Blade length Blades Blade pitch Shaft arm diameter Sound pressure/power level Lh/rh vibration level Weight of application

Cutting components

Shaft arm diameter Sound pressure/power level Lh/rh vibration level Application weight without cutting tools

#### क्षाइस्ट्रि Pruner

2.0 m	
25 cm/10"	
3/8"x .043"	
0.18 L	
26 mm	
91/102.5 dB(A)	
7.3/6.6 m/s <sup>2</sup>	
2.0 Kg	



#### tough

#### Hedgetrimmer 1.8 m

1.0 111
500 mm
adjustable through 12 positions from 0° to 180°
35 mm
26 mm
93.4/104.7 dB(A)
6.2/9.0 m/s <sup>2</sup>
2.7 Kg







### torstead

130 mm dia. Load&Go head with 2.40 mm dia. line 255 mm dia. disc with 3 blades
26 mm
91.5/106 dB(A)
5.4/5.4 m/s <sup>2</sup>
1.1 Kg





Air flow rate Air velocity Shaft arm diameter Sound pressure/power level Lh/rh vibration level Weight of application

Weight Shaft arm diameter Length



CUS (A

600 m³/h
60 m/s
26 mm
93.4/102 dB(A)
3.0/2.9 m/s <sup>2</sup>
1.5 Kg



#### Shaft extension

0.7 Kg 26 mm 750 mm





#### 4-stroke petrol engine Brushcutters

4-stroke brushcutters are sturdy and reliable, designed for work both in the garden and in rural surroundings. These tools guarantee solidity, efficiency and high performance: the 360° rotatable engine works easily in any position, with high torque even at low speeds. The aluminium shroud guarantees exceptional resistance through time, even with prolonged use.

#### Maximum care for the environment:

Sharp reduction of unburnt hydrocarbons and NOx emissions.

#### Maximum operating economy:

Savings of up to 50% on fuel; Ultra low oil consumption; Low maintenance and parts replacement costs.

#### Superior comfort:

No two-stroke fuel mixture required; Low-noise engine, much easier on the ear; Minimal vibrations; Easy starting; Few exhaust fumes, no smell.

#### High performance:

Displacement

Tube diameter

Grip

Harness

Fuel tank capacity

Engine tiltable through 360°; Runs smoothly in any position; High torque even at low crankshaft speeds; Aluminium recoil housing, for dependable long-term durability; 7 mm internal drive shaft offers unwavering top-level quality.





### **Medium power petrol engine Brushcutters**

Medium power brushcutters are reliable and can handle the tasks of higher power machines on an occasional basis. The SPARTA models are designed to guarantee high efficiency even when used continuously and in difficult environments. The robust technological solutions adopted guarantee consistently high quality over time.

Only available in certain markets		As a second seco
	Alwayson SPARTA 381 S	در السعيدي Alwayson SPARTA 381 T
Power/Displacement	1.8 HP – 1.3 kW/36.2 cm <sup>3</sup>	1.8 HP – 1.3 kW/36.2 cm <sup>3</sup>
Tube diameter	28 mm	28 mm
Grip	single	handlebar
Cutting components	130 mm dia. Load&Go head with 3.00 mm dia. line	130 mm dia. Load&Go head with 3.00 mm dia. line 255 mm dia. disc with 3 blades
Harness	single	double
Fuel tank capacity	0.75 L	0.75 L
Sound pressure/power level	99/112 dB(A)	99/112 dB(A)
Lh/rh vibration level	5.7/6.2 m/s <sup>2</sup>	3.7/5.4 m/s <sup>2</sup>
Dry weight without cutting tools	7.2 Kg	7.9 Kg
		And the second s
	SPARTA 441 S	SPARTA 441 T
Power/Displacement	2.1 HP – 1.6 kW/40.2 cm <sup>3</sup>	2.1 HP - 1.6 kW/40.2 cm <sup>3</sup>
Tube diameter	28 mm	28 mm

Grip Cutting components

Harness Fuel tank capacity Sound pressure/power level Lh/rh vibration level Dry weight without cutting tools single

single

0.75 L

7.3 Kg

98/107 dB(A)

6.0/5.5 m/s<sup>2</sup>

with 3.00 mm dia. line

#### handlebar 130 mm dia. Load&Go head 130 mm dia. Load&Go head with 3.00 mm dia. line 255 mm dia. disc with 3 blades double 0.75 L 98/107 dB(A) 5.1/5.8 m/s<sup>2</sup> 8.0 Kg

Only available in certain markets

speed@Go

BC 270 S, BC 270 T available

#### Medium power petrol engine Brushcutters

Models BC 270, BC 300 and BC 350 are recommended for use by experts engaged in intensive and continuous work, such as gardeners carrying out finishing operations or small grass cutting jobs. High efficiency even under strain, but never impairing the high level of operator comfort and easy handling.





	AlwaysOn	AlwaysOn
BC 300 T	BC 350 S	BC 350 T
1.5 HP - 1.1 kW/30 cm <sup>3</sup>	1.9 HP – 1.4 kW/36.3 cm <sup>3</sup>	1.9 HP – 1.4 kW/36.3 cm <sup>3</sup>
26 mm	26 mm	28 mm
handlebar	single	handlebar
130 mm dia. Load&Go line head with 2.40 mm line 255 mm dia. disc with 3 blades	130 mm dia. Load&Go line head with 3.00 mm dia. line 255 mm dia. disc with 3 blades	130 mm dia. Load&Go line head with 3.00 mm dia. line 255 mm dia. disc with 3 blades
single with cushion	single	double harness with quick release
0.58 L	0.6 L	0.6 L
97.7/111.2 dB(A)	91.5/106 dB(A)	91.5/106 dB(A)
4.1/4.1 m/s <sup>2</sup>	5.2/4.6 m/s <sup>2</sup>	4.4/4.4 m/s <sup>2</sup>
6.3 Kg	6.9 Kg	7.6 Kg

stan alwaysOn

Power/Displacement Tube diameter Grip

Cutting components

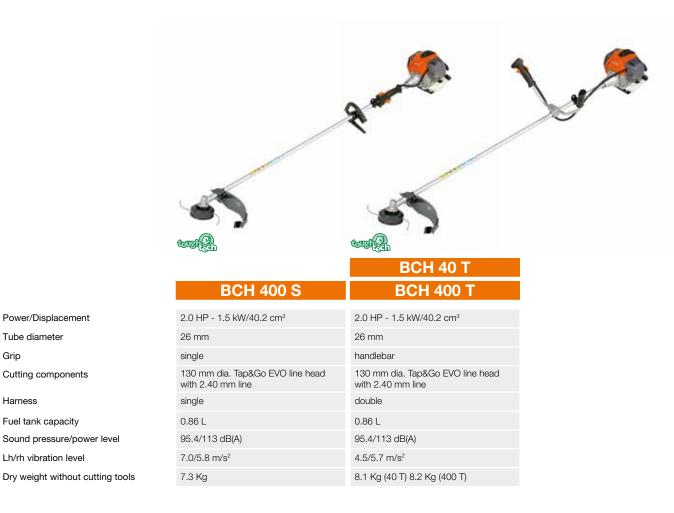
Harness

Fuel tank capacity Sound pressure/power level Lh/rh vibration level Dry weight without cutting tools



### H series medium power petrol engine Brushcutters

"H" series brushcutters are the entry models in the Oleo-Mac range, designed to provide the perfect compromise of performance and economy, for jobs around the home and on smallholdings.



Power/Displacement	2.0 HP - 1.5 kW/40.2 cm <sup>3</sup>
Tube diameter	26 mm
Grip	single
Cutting components	130 mm dia. Tap&Go EVO with 2.40 mm line
Harness	double
Fuel tank capacity	0.86 L
Sound pressure/power level	95.4/113 dB(A)
Lh/rh vibration level	4.6/3.3 m/s <sup>2</sup>
Dry weight without cutting tools	9.9 Kg (40 BP) 10.3 Kg (40

Tube diameter

Grip

Harness



DUN 40 DP
BCH 400 BP

10

26 mm	
single	
130 mm dia. Tap&Go EVO line head with 2.40 mm line	k
double	
0.86 L	
95.4/113 dB(A)	

9.9 Kg (40 BP) 10.3 Kg (400 BP)



#### **Professional petrol engine Brushcutters**

These tools are ideal for professionals and groundcare operators, even on extensive surface areas. Strong and sturdy, they are designed to handle intensive and continuous jobs, such as clearing rough grass, brushwood and shrubs, guaranteeing maximum constant quality over time. All models are equipped with a professional 3-tooth blade designed specifically for cutting back undergrowth. The technical features of our models ensure efficiency, high performance and maximum operator comfort in action.



Power/Displacement	2.5 HP – 1.83 kW/44 cm <sup>3</sup>	2.5 HP – 1.83 kW/44 cm <sup>3</sup>
Tube diameter	28 mm	28 mm
Grip	single	handlebar
Cutting components	130 mm dia. Load&Go line head with 3.00 mm line 255 mm dia. disc with 3 blades	130 mm dia. Load&Go line head with 3.00 mm line 255 mm dia. disc with 3 blades
Harness	single	double professional harness
Fuel tank capacity	0.75 L	0.75 L
Sound pressure/power level	102/108 dB(A)	102/108 dB(A)
Lh/rh vibration level	7.4/11.4 m/s <sup>2</sup>	4.1/4.1 m/s <sup>2</sup>
Dry weight without cutting tools	7.4 Kg	8.3 Kg



Power/Displacement	2.1 HP – 1.6 kW/40.2 cm <sup>3</sup>	2.5 HP - 1.8 kW/45.7 cm <sup>3</sup>
Tube diameter	28 mm	28 mm
Grip	handlebar	single
Cutting components	130 mm dia. Load&Go line head with 3.00 mm line 255 mm dia. disc with 3 blades	130 mm dia. Load&Go head with 3.00 mm dia. line 305 mm dia. disc with 3 blades
Harness	double	single
Fuel tank capacity	0.75 L	1.50 L
Sound pressure/power level	98/107 dB(A)	91/104 dB(A)
Lh/rh vibration level	3.7/5.4 m/s <sup>2</sup>	5.7/5.5 m/s <sup>2</sup>
Dry weight without cutting tools	7.9 Kg	7.4 Kg



### **Professional petrol engine Brushcutters**

Only available in certain markets	обрание и конструкции и констру и конструкции и конструкции и констру и конструкции и конструкции и констру и констру и констру и конструпни и констру и конструпни и констру и констру и конструпни и констру и конструпни и констру и констру и конструпни и констри	Тоби и странатирания и с По странатира и страна	
Power/Displacement	2.5 HP - 1.8 kW/45.7 cm <sup>3</sup>	2.8 HP - 2.1 kW/52.5 cm <sup>3</sup>	
Tube diameter	32 mm	32 mm	
Grip	handlebar	handlebar	
Cutting components	130 mm dia. Load&Go head with 3.00 mm dia. line 305 mm dia. disc with 3 blades	130 mm dia. Load&Go head with 3.00 mm dia. line 305 mm dia. disc with 3 blades	
Harness	double professional harness	double professional harness	
Fuel tank capacity	1.50 L	1.50 L	
Sound pressure/power level	91/104 dB(A)	93/105 dB(A)	
Lh/rh vibration level	3.7/5.4 m/s <sup>2</sup>	2.6/3.7 m/s <sup>2</sup>	
Dry weight without cutting tools	8.1 Kg	8.2 Kg	



Power/Displacement Tube diameter Grip Cutting components


Harness Fuel tank capacity Sound pressure/power level Lh/rh vibration level Dry weight without cutting tools

#### 2.8 HP - 2.1 kW/52.5 cm<sup>3</sup> 32 mm handlebar 160 mm dia. Tap&Go head with 3.50 mm dia. line 305 mm dia. disc with 3 blades double professional harness 1.50 L 93/105 dB(A) 3.7/4.0 m/s<sup>2</sup>

8.5 Kg

#### Professional petrol engine Brushcutters

Designed to meet the needs of green care professionals accustomed to tackling the toughest maintenance schedules, in terms of both intensity and of duration: clearing of extensive areas, both on flat ground and in hard to access locations, maintenance of green assets in rural areas and, more generally, clearing agricultural land. The new Euro 2 engine is designed to deliver maximum power output under any conditions and guarantee unwavering performance over time, especially during periods of continuous and heavy-duty use. The machines incorporate the very latest engineering solutions to guarantee high standards, in terms of both comfort — like the EasyOn starting system, AlwaysOn control handgrip, professional harness and Load&Go line head - and of minimal and simplified maintenance, like the paper air filter element with fuel anti-backflow device, and the engine protection grille.





3.3 HP - 2.4 kW/52.5 cm<sup>3</sup>

32 mm handlebar

130 mm dia. Load&Go ExtraLife head (with metal reinforcement) with 3.00 mm dia. line 300 mm dia. disc with 3 blades

double professional harness 1.00 L 103.5/113.6 dB(A) 3.5/5.8 m/s<sup>2</sup> 9.9 Kg



Power/Displacement Tube diameter Grip Cutting components

Power/Displacement

Cutting components

Fuel tank capacity

Lh/rh vibration level

Tube diameter

Grip

Harness

Harness Fuel tank capacity Sound pressure/power level I h/rh vibration level Dry weight without cutting tools



#### **Backpack petrol engine Brushcutters**

The backpack brushcutters are designed to be carried on the shoulders like a backpack, to distribute the weight evenly. They are the ideal tool for professionals seeking a working machine that combines high performance with maximum comfort. These models use an engine housed in a frame and have a longer shaft than the other brushcutters, allowing them to be used even on terrain that is particularly inaccessible or difficult to reach. Thanks to the ergonomic backpack with height-adjustable shoulder straps and lumbar support in breathable material, the operator can enjoy unparalleled freedom for working near ditches, escarpments and undergrowth.



Power/Displacement	2.1 HP - 1.6 kW/40.2 cm <sup>3</sup>	2.5 HP – 1.83 kW/44 cm <sup>3</sup>	2.5 HP - 1.8 kW/45.7 cm <sup>3</sup>
Tube diameter	26 mm	26 mm	26 mm
Grip	single	single	single
Cutting components	130 mm dia. Load&Go head with 3.00 mm dia. line 255 mm dia. disc with 3 blades	130 mm dia. Load&Go line head with 3.00 mm line 255 mm dia. disc with 3 blades	130 mm dia. Load&Go head with 3.00 mm dia. line 255 mm dia. disc with 3 blades
Harness	double integrated with backpack	double professional integrated with backpack	double professional integrated with backpack
Fuel tank capacity	0.75 L	0.75 L	1.50 L
Sound pressure/power level	96.5/107 dB(A)	100/109 dB(A)	91/104 dB(A)
Lh/rh vibration level	1.7/2.1 m/s <sup>2</sup>	2.6/2.1 m/s <sup>2</sup>	2.5/3.1 m/s <sup>2</sup>
Dry weight without cutting tools	9.5 Kg	9.4 Kg	10.8 Kg

#### Only available in certain markets



2.8 HP - 2.1 kW/52.5 cm <sup>3</sup>	3.3 HP - 2.4 kW/52.5 cm <sup>3</sup>	Utility tote Tool tote to attach to the brus backpack.
26 mm	26 mm	
single	single	
130 mm dia. Load&Go head with 3.00 mm dia. line 255 mm dia. disc with 3 blades	130 mm dia. Load&Go ExtraLife head (with metal reinforcement) with 3.00 mm dia. line 300 mm dia. disc with 3 blades	Dilen-Ma
double professional integrated with backpack	double professional integrated with backpack	Contraction of the second
1.50 L	1.00 L	
93/105 dB(A)	103.4/113.1 dB(A)	
2.5/3.1 m/s <sup>2</sup>	2.1/3.4 m/s <sup>2</sup>	
11.0 Kg	12.3 Kg	Utility tote 6

#### Power/Displacement

Tube diameter Grip Cutting components

Harness

Fuel tank capacity Sound pressure/power level Lh/rh vibration level Dry weight without cutting tools

#### BCF 530 accessories



61400258

# Additional tools for Brushcutters - Pruner / Adjustable hedgetrimmers

#### Pruner EP 90

Adaptable to models **SPARTA 25** and **SPARTA 250**. Same characteristics as model **EP 100**. Product number **63069002C** 



#### Pruner EP 100

Implement for brushcutters with shaft diameter of 24 mm, 26 mm (excluding models **SPARTA 25** and **SPARTA 250**) and 28 mm. Extremely easy and quick to fit, with no tools required: replaces the cutting head. The automatic oil pump mounted on the cutting implement ensures that an ideal flow is delivered to bar and chain at all times. The special profile of the fine, lightweight chain is designed to protect against the effects of kickback, thus offering maximum operator safety. Product number **63069001E** 



EP 120

#### Pruner EP 120

Professional model for intensive use, available with 10" guide bar and chain, adaptable to brushcutters with shaft arm diameter of 26 mm\* (except for models **SPARTA 25** and **SPARTA 250**).

Product number for version with 10" bar 63090032B

\* In order to use the attachment on **BC 320** models it is necessary to replace flexible coupling shaft p/n **61280064AR**, with rigid adapter p/n **61280104** (can be ordered individually).

#### Swivel hedgetrimmers

Compatible with rigid and backpack brushcutters with shaft arm diameter 26 mm (excluding models **SPARTA 25** and **SPARTA 250**).

Model EH 50 (48 cm blade) is particularly suitable for hedge maintenance and can rotate through 270° with numerous fixed positions in between. Also available for pruner **PPX 271**.

Model EH 25 (25 cm blade) is designed for cutting grass and tidying flowerbeds. Furthermore, the special blade locking device means that it can be folded over the arm, thus keeping overall dimensions to a minimum. Also available for pruner **PPX 271**.

Model EH 48 is applicable to brushcutter BC 241.

EH 25 p/n **58059005B\*** for shafts Ø 26 mm can be fitted to **BC 320** model with adapter p/n **61280104** 

EH 48 p/n **58059012A** for shafts Ø 24 mm can be fitted to **BC 280** model with adapter p/n **61280095** 

EH 50 p/n **58059001B** for shafts Ø 26 mm can be fitted to **BC 320** model with adapter p/n **61280104** 





\* available while stocks last.



# Additional tools for Brushcutters - Pruner / Adjustable hedgetrimmers

			Pruner			Swivel hedgetrimmers		
Machines	Shaft arm outer Ø	Bevel gear Ø	EP 90	EP 100	EP 120	EH 25	EH 48	EH 50
TR 61 E	22	M8 male						
TR 91 E	22	M8 male						
BCi 30	_	-						
SPARTA 25 TR / SPARTA 250 TR	22	M8 male						
SPARTA 250 S	26	M8 female	0					
SPARTA 25 / SPARTA 250 T	26	M8 female	0					
SPARTA 381 S	28	M10 male		0				
SPARTA 381 T	28	M10 male		0				
SPARTA 441 S	28	M10 male		0				
SPARTA 441 T	28	M10 male		0				
SPARTA 441 BP	26	M10 male		0	0	0		0
BC 241 S	24	M10 male		0			0	
BC 241 T	24	M10 male		0			0	
BC 270 S	26	M10 male		0	0	0		0
BC 270 T	26	M10 male		0	0	0		0
BC 300 S	26	M10 male		0	0	0		0
BC 300 T	26	M10 male		0	0	0		0
BC 241 D	24	M10 male		0			0	
BC 300 D	26	M10 male		0	0	0		0
BC 350 S	26	M10 male		0	0	0		0
BC 350 T	28	M10 male		0				
BCH 400 S	26	M10 male						
BCH 40 T / BCH 400 T	26	M10 male						
BCH 40 BP / BCH 400 BP	26	M10 male						
BC 400 S	28	M10 male		0				
BC 400 T	28	M10 male		0				
741	28	M10 male		0				
746 S	28	M10 male		0				
746 T	32	M10 male						
753 T	32	M10 male						
755 MASTER	32	M10 male						
BC 530 S	28	M10 male		0				
BC 530 T	32	M10 male						
BC 550 MASTER	32	M10 male						
BCF 430	26	M10 male		0	0	0		0
446 BP ERGO	26	M10 male		0	0	0		0
453 BP ERGO	26	M10 male		0	0	0		0
BCF 530	26	M10 male		0	0	0		0
BC 360 4S	26	M10 male		0	0	0		0
BC 360 4T	26	M10 male		0	0	0		0
DISCONTINUED MODELS								
BC 430 S	28	M10 male		0				
BC 430 TL	28	M10 male		0				
753 S	28	M10 male		0				
∘ compatible tools								

o compatible tools



[	Tap&Go with 2 nylon lines									
Destauration				Ø						
Part number	60012020A	61062023A	63029008A	63080011A	4199040CR					
	Ø 105 mm, M8x1.25 left hand female shaft thread, anti-clockwise rotation	Ø 105 mm, M8x1.25 left hand female shaft thread, anti-clockwise rotation	Ø 105 mm, M8x1.25 left hand male shaft thread, anti-clockwise rotation	Ø 109 mm, M8x1.25 left hand female shaft thread, anti-clockwise rotation	Ø 130 mm, M8x1.25 left hand female shaft thread, anti-clockwise rotation					
		·	·	Reel and line 63080012R	Reel and line <b>4199045R</b>					
line diameter	1.65 mm	2.00 mm	2.00 mm	1.60 mm	2.00 mm					
TR 61 E	•									
TR 91 E	0			•						
BCi 30										
SPARTA 25 TR / SPARTA 250 TR		•								
SPARTA 250 S			0							
SPARTA 25 / SPARTA 250 T			0							
SPARTA 381 S										
SPARTA 381 T										
SPARTA 441 S										
SPARTA 441 T										
SPARTA 441 BP										
BC 241 S										
BC 241 T										
BC 270 S										
BC 270 T										
BC 300 S										
BC 300 T										
BC 241 D										
BC 300 D										
BC 350 S										
BC 350 T										
BCH 400 S										
BCH 40 T / BCH 400 T										
BCH 40 BP / BCH 400 BP										
BC 400 S										
BC 400 T										
741										
746 S										
746 T										
753 T										
755 MASTER										
BC 530 S										
BC 530 T										
BC 550 MASTER										
BCF 430										
446 BP ERGO										
453 BP ERGO										
BCF 530										
BC 360 4S										
BC 360 4T										
DISCONTINUED MODELS										
BC 430 S										
BC 430 TL										
753 S										



e President and space parts

### Accessories for Brushcutters - Line heads

	Tap&G	o EVO	Tap&Go with 2 nylon lines	Universal multi-line	with 4 and 8 lines
	19	19		)	X
Part number	61459100	61459102	61112061A	63119013	4180057
	Ø 130 mm, M8x1.25 left hand male shaft thread,+ M10x1.25 left hand female shaft thread, anti-clockwise rotation	Ø 130 mm, M10x1.25 left hand female shaft thread, anti-clockwise rotation	Ø 160 mm, M10x1.25 left hand female shaft thread, anti-clockwise rotation	Ø 4.7"/120 mm, 4 lines Platin-Cut, 20-25.4 mm bore "Multiline Pro Head" in aluminium	Ø 3.15"/80 mm, 8 four-lobed trimmer lines 20-25.4 mm hole "superpro" aluminium
0	Reel without line 63120010R	Reel without line 63120010R	Reel and line 63032003BR		
	Plastic knob 63120011R	Plastic knob 63120011R		Set of 50 lines, four-lobed sectio 41809	966C
line diameter	2.40 mm	3.00 mm	3.50 mm	3.50 mm	3.50 mm
TR 61 E					
TR 91 E					
BCi 30					
SPARTA 25 TR / SPARTA 250 TR					
SPARTA 250 S	0				
SPARTA 25 / SPARTA 250 T	0				
SPARTA 381 S	0	0		0	0
SPARTA 381 T	0	0		0	0
SPARTA 441 S	0	0		0	0
SPARTA 441 T	0	0		0	0
SPARTA 441 BP	0	0		0	0
BC 241 S	0				
BC 241 T	0				
BC 270 S	0				
BC 270 T	0				
BC 300 S	0				
BC 300 T	0			0	0
BC 241 D	0				
BC 300 D	0				
BC 350 S	0	0	0	0	0
BC 350 T	0	0	0	0	0
BCH 400 S	•	0		0	0
BCH 40 T / BCH 400 T	•	0		0	0
BCH 40 BP / BCH 400 BP	•	0		0	0
BC 400 S		0		0	0
BC 400 T		0		0	0
741	0	0	0	0	0
746 S	0	0		0	0
746 T	0	0	0	0	0
753 T	0	0	0	0	0
755 MASTER	0	0	•	0	0
BC 530 S	0	0		0	0
	0	0			0
BC 530 T			0	0	
BC 550 MASTER	0	0	•	0	0
BCF 430	0	0	0	0	0
446 BP ERGO	0	0		0	0
453 BP ERGO	0	0		0	0
BCF 530	0	0		0	0
BC 360 4S	0				
BC 360 4T	0				
DISCONTINUED MODELS					
BC 430 S	0	0	0	0	0
BC 430 TL	0	0	0	0	0
753 S	0	0		0	0





# **Speed&Go**: the revolutionary system that allows you to refill with line in just **10 seconds** a world first, revolutionary in terms of convenience, speed and ease of filling.

The head can be refilled using a ready-to-use pre-wound line disk featuring easy opening without using tools. For brushcutters from 20 to 40 cc.

#### The pack contains:

- Speed&Go head
- Line disk M (Ø 2.4 mm)
- Adapter M10x1.25 lh female thread

#### Technical specifications:

- Speed&Go easy line refilling system
- Tap&Go line feed system
- Replaceable aluminium eyelets
- Replaceable low profile cap
- Fibreglass reinforced structure

#### Just 10 seconds and 3 simple steps to refill



**Open with a click...** by pressing the two side tabs - with no need for tools.



**Insert the disk...** on the aluminium plate and feed the two line ends through the eyelets.



**Close!** by realigning the two halves and gently pressing them together **& GO...** 

# The innovative disk type refilling system is available in 2 sizes:

- M: Ø 2.4 mm / .095" (7 m / 275" of line) - L: Ø 3.0 mm / .118" (5.5 m / 216" of line)



Head	Part code	Line		Refill	Part code
			(A)	3 pcs Ø 2.4 mm – M line	63040300
<b>G</b> 100 mm	62120001		10 pcs Ø 2.4 mm – M line	63040302	
Ø 130 mm 63139001 Ø 2.4 mm	Ø 2.4 mm		3 pcs Ø 3.0 mm – L line	63040301	
				10 pcs Ø 3.0 mm – L line	63040303









# The smart line head: **twenty** seconds to refill, **zero** tools required, **zero** difficulties encountered.

Extra life available with the optional metal reinforced cap.

The pack contains	Ø 103 mm	Ø 110 mm	Ø 130 mm	Ø 130 mm	Technical specifications:
Load&Go head	•	•	•	•	
2.0 mm line	Pro-Silent	-	-	-	- Load&Go easy line refilling system
2.4 mm line	-	Greenline	Greenline	0	- Tap&Go line feed system
3.0 mm line	-	-	Greenline	First	- Interchangeable reinforced aluminium eyelets
M10x1.25 adapter, Ih female thread	•	•	•	•	<ul> <li>Reinforced cap with hex socket*</li> </ul>
Plastic knob	•	•	•	0	- Reinforced plastic body
Metal knob	-	-	0	•	

• standard equipment o compatible tools

### Just 20 seconds and 3 simple steps to refill







Load....

align the eyelets. Insert the line in the head through one eyelet and feed it out through the opposite one until obtaining two tails of identical length.

#### &...

turn the profiled knob counter-clockwise.

**Go!** the head is now ready for use.



\* When line thickness and length call for more

effort to rewind the line.



Insert the spark plug wrench into the Turn clockwise. corresponding hex socket.



Ø 103 mm	Knob	Code	Line	Standard adapters	Minimum quantity	Engine
	Plastic	63149001	Ø 2.0 mm	M8x1.25 lh female thread	20	20 – 25 cc
Spare parts available	e	-				
	Knob	63140005R	-	-	5	
0	Reel without line	63100020R	-	-	1	
Ø 110 mm	Knob	Code	Line	Standard adapters	Minimum quantity	Engine
()	Plastic	63109002	Ø 2.4 mm	M10x1.25 lh female thread	20	20 – 30 cc
Spare parts available	e	_				
<b>e</b>	Knob	63100007R	-	-	5	
0	Reel without line	63100020R	-	-	1	
Ø 130 mm	Knob	Code	Line	Standard adapters	Minimum quantity	Engine
	Plastic	63129008	Ø 2.4 mm + Ø 3.0 mm	M10x1.25 lh female thread	20	20 – 55 cc
	Metal	63129015	Ø 3.0 mm	M10x1.25 lh female thread	20	30 – 55 cc
Spare parts available	e					
	Knob	63120007AR	-	-	5	
0	Reel without line	63120020AR	-	-	1	
<b></b>	Reinforced knob	63120030AR	-	-	5	



#### Adapters kit for Speed&Go and Load&Go line heads

The case contains 120 adapters (12 type of insert, different in terms of drive pin characteristics and thread pitch). The compatibility table allows fast identification of the type of line head adapter required in accordance with the make and model of brushcutter, guaranteeing total compatibility with the majority of models produced by the various makers and present on the world market. Dealers can re-order the most popular part codes with a minimum quantity of 10 items.

	Adapt	Part code	
	Complete kit of 12 adapters co mo	63120021B	
Spare parts available			
	Standard adapters	Part code	Minimum quantity
	M8x1,25LHF	63120046	10
	M10x1LHF	63120047	10
	M10x1,5LHF	63120050	10
	M12x1,25LHF	63120051	10
	M12x1,5LHF	63120052	10
	M10x1,25LHM	63120048	10
	M10x1,5LHM	63120049	10
ê	M7x1LHM	63120045	10
	3/8-24FLHF	63120054	10
	M12x1,75LHF	63120053	10
	M14x1,5LHF 63120055		10
	M8x1,25LHM	63120042R	10
Available without case in 10-piece kits:			
	M10x1,25LHF	63120041R	10

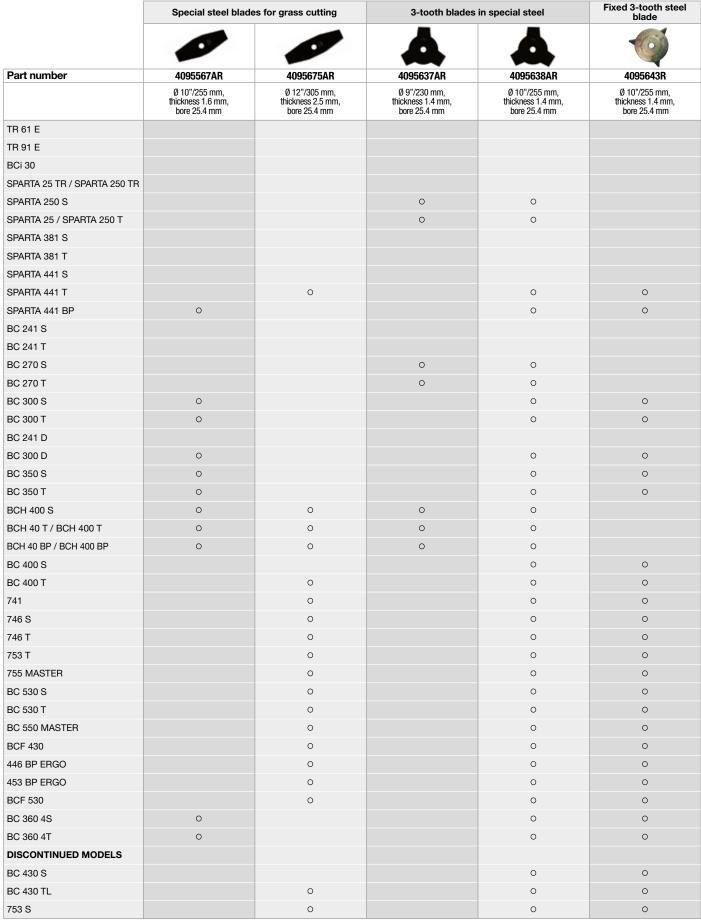


eridensi and space parts

### **Accessories for Brushcutters - Line heads**

		Universal with 12-adapter kit case										
		Tap&G	io EVO	Spee	d&Go	Load&Go with plastic cap, metal knob and rapid line refill system						
		1	Ð					-	9			
Part numbe	r	61459100	61459102	6313	39001	63149001	63109002	6312	9008	63129015		
		Ø 130 mm, M8x1.25 left hand male shaft thread, + M10x1.25 left hand female shaft thread, anti-clockwise rotation	Ø 130 mm, M10x1.25 left hand female shaft thread, anti-clockwise rotation	left hand fema	i, M10x1.25 ale shaft thread, vise rotation	Ø 103 mm, M8x1.25 left hand female shaft thread, anti-clockwise rotation	Ø 110 mm, M10x1.25 left hand female shaft thread, anti-clockwise rotation	left hand female sha insert, Ø 2.40 a	alastic knob, 1 aft thread M10x1.25 nd 3.00 mm line, vise rotation	Ø 130 mm, metal knob, 1 left hand female shaft thread M10x1.25 insert, Ø 3.00 mm line, anti-clockwise rotation		
۲	0	Reel without line 63120010R		3 M refills 63040300	3 L refills 63040301	Reel without line 63100020R	Reel without line 63100020R		hout line 020AR	Reel without line 63120020AR		
۲	-	Plastic knob 63120011R	Plastic knob 63120011R	10 M refills 63040302	10 L refills 63040303	Plastic knob 63140005R	Plastic knob 63100007R		c knob <b>007AR</b>	Plastic knob 63120007AR		
	۲								netal knob <b>030AR</b>	Standard metal knob 63120030AR		
line diamete	er	2.40 mm	3.00 mm	2.40 mm	3.00 mm	2.00 mm	2.40 mm	2.40 mm	3.00 mm	3.00 mm		
TR 61 E												
TR 91 E												
BCi 30						•						
SPARTA 25 TR / S	PARTA 250 TR					0						
SPARTA 250	S	0		0		0		0				
SPARTA 25 / SI	PARTA 250 T	0		0		0		0				
SPARTA 381		0	0	0	0				•	0		
SPARTA 381	т	0	0	0	0				•	0		
SPARTA 441	S	0	0		0				•	0		
SPARTA 441		0	0		0				•	0		
SPARTA 441	BP	0	0		0				•	0		
BC 241 S		0		0		0		•				
BC 241 T		0		0		0		•				
BC 270 S		0		0			0	•				
BC 270 T		0		0			0	•				
BC 300 S		0		0			0	•				
BC 300 T		0		0			0	•				
BC 241 D		0		0		0	•	0				
BC 300 D		0		0			0	•				
BC 350 S		0	0	0	0			0	•	0		
BC 350 T		0	0	0	0			0	•	0		
BCH 400 S		•	0									
BCH 40 T / B	CH 400 T	•	0									
BCH 40 BP / E	3CH 400 BP	•	0									
BC 400 S			0						•			
BC 400 T			0						•			
741		0	0		0			0	•	0		
746 S		0	0						•	0		
746 T		0	0						•	0		
753 T		0	0						•	0		
755 MASTER		0	0						0	0		
BC 530 S		0	0						0	•		
BC 530 T		0	0						0	•		
BC 550 MAS	TER	0	0						0	0		
BCF 430		0	0		0			0	•	0		
446 BP ERGO		0	0						•	0		
453 BP ERGO		0	0						•	0		
BCF 530		0	0						•	0		
BC 360 4S		0		0				•	0	0		
BC 360 4T		0		0				•	0	0		
DISCONTINUE	D MODELS											
BC 430 S		0	0		0			0	•	0		
BC 430 TL		0	0		0			0	•	0		
		0	0						•	0		

### **Accessories for Brushcutters - Blades**



and sparse parts



### **Accessories for Brushcutters - Blades**



	3-tooth blades i	n tempered steel	4-to	ooth blades in tempered s	steel
	Å		M		
Part number	4095673BR	4095674AR	4095681AR	4095568AR	4095563AR
	Ø 10"/255 mm, thickness 1.8 mm, bore 25.4 mm	Ø 12"/305 mm, thickness 2.4 mm, bore 25.4 mm	8"/200 mm dia., thickness 2.0 mm, bore 25.4 mm	Ø 9"/230 mm, thickness 1.4 mm, bore 25.4 mm	Ø 10"/255 mm, thickness 1.4 mm, bore 25.4 mm
TR 61 E					
TR 91 E					
BCi 30					
SPARTA 25 TR / SPARTA 250 TR					
SPARTA 250 S	0	0	0	0	0
SPARTA 25 / SPARTA 250 T	•	0	0	0	0
SPARTA 381 S	0				
SPARTA 381 T	•				
SPARTA 441 S	•				
SPARTA 441 T	•	0			0
SPARTA 441 BP	•	0			0
BC 241 S	•		0	0	0
BC 241 T	•		0	0	0
BC 270 S	•	0		0	0
BC 270 T	•	0		0	0
	•				0
BC 300 S	•	0		0	
3C 300 T	•	0		0	0
3C 241 D	•				
3C 300 D	•	0		0	0
BC 350 S	•	0			0
3C 350 T	•	0			0
BCH 400 S	0	0	0		0
BCH 40 T / BCH 400 T	0	0	0		0
BCH 40 BP / BCH 400 BP	0	0	0		0
BC 400 S	•	0			0
BC 400 T	•	0			0
741	•	0			0
746 S		0			0
746 T		0			0
753 T		0			0
755 MASTER		0			0
BC 530 S		0			0
BC 530 T		0			0
BC 550 MASTER		0			0
BCF 430	•	0			0
446 BP ERGO		0			0
146 BP ERGO		0			0
	•				
BCF 530	•	0			0
BC 360 4S	•	0			0
BC 360 4T	•	0			0
DISCONTINUED MODELS					
BC 430 S	•	0			0
3C 430 TL	•	0			0
753 S		0			0

### **Accessories for Brushcutters - Blades**

	8-tooth blades i	n tempered steel	22-tooth blades in tempered steel	60-tooth blades	in tempered steel
	0	0	0	0	0
Part number	4095565AR	4095065AR	4095666AR	4095636AR	4095635AR
	Ø 9"/230 mm, thickness 1.4 mm, bore 25.4 mm	Ø 10"/255 mm, thickness 1.4 mm, bore 25.4 mm	Ø 8"/200 mm, thickness 1.6 mm, bore 25.4 mm	Ø 9"/230 mm, thickness 1.4 mm, bore 25.4 mm	Ø 10"/255 mm, thickness 1.4 mm, bore 25.4 mm
TR 61 E					
TR 91 E					
BCi 30					
SPARTA 25 TR / SPARTA 250 TR					
SPARTA 250 S	0				
SPARTA 25 / SPARTA 250 T	0				
SPARTA 381 S					
SPARTA 381 T					
SPARTA 441 S					
SPARTA 441 T	0	0	0	0	0
SPARTA 441 BP				0	0
BC 241 S		0			
BC 241 T		0			
BC 270 S	0				
BC 270 T	0				
BC 300 S	0	0			
BC 300 T	0	0			
BC 241 D					
BC 300 D	0	0			
BC 350 S	0	0		0	0
BC 350 T	0	0		0	0
BCH 400 S					
BCH 40 T / BCH 400 T					
BCH 40 BP / BCH 400 BP					
BC 400 S	0	0	0	0	0
BC 400 T	0	0	0	0	0
741	0	0	0	0	0
746 S		0	0		0
746 T		0	0		0
753 T		0	0		0
755 MASTER		0	0		0
BC 530 S		0	0		0
BC 530 T		0	0		0
BC 550 MASTER		0	0		0
BCF 430		0			0
446 BP ERGO		0	0		0
453 BP ERGO		0			0
BCF 530		0			0
	0			0	
BC 360 4S	0	0		0	0
BC 360 4T	0	0		0	0
DISCONTINUED MODELS					
BC 430 S	0	0	0	0	0
BC 430 TL	0	0	0	0	0
753 S		0	0		0



Providence in the second

### **Accessories for Brushcutters - Blades**

	80-tooth blades	in tempered steel	3-tooth brush blade	s in tempered steel	Shredder blades with 2 curved teeth in special steel
	0	0	$\mathbf{A}$		
Part number	4095564AR	4095066AR	4095641BR	4095665BR	4095677AR
	Ø 9"/230 mm, thickness 1.4 mm, bore 25.4 mm	Ø 10"/255 mm, thickness 1.4 mm, bore 25.4 mm	Ø 10"/255 mm, thickness 3.0 mm, bore 25.4 mm	Ø 12"/305 mm, thickness 3.0 mm, bore 25.4 mm	Ø 12"/305 mm, thickness 3.0 mm, bore 25.4 mm
TR 61 E					
TR 91 E					
BCi 30					
SPARTA 25 TR / SPARTA 250 TR					
SPARTA 250 S					
SPARTA 25 / SPARTA 250 T					
SPARTA 381 S					
SPARTA 381 T					
SPARTA 441 S					
SPARTA 441 T	0	0	0		
SPARTA 441 BP	0	0	0	0	
BC 241 S					
BC 241 T					
BC 270 S					
BC 270 T					
BC 300 S			0		
BC 300 T			0		
BC 241 D			0		
			0		
BC 300 D	<u>^</u>				
BC 350 S	0	0	0		
BC 350 T	0	0	0		
BCH 400 S			0	0	
BCH 40 T / BCH 400 T			0	0	
BCH 40 BP / BCH 400 BP			0	0	
BC 400 S	0	0	0		
BC 400 T	0	0	0	0	0
741	0	0	0	0	0
746 S		0	0	•	0
746 T		0	0	•	0
753 T		0	0	•	0
755 MASTER		0	0	•	
BC 530 S		0	0	•	0
BC 530 T		0	0	•	0
BC 550 MASTER		0	0	•	
BCF 430		0	0	0	0
446 BP ERGO		0	0	0	0
453 BP ERGO		0	0	0	0
BCF 530		0	0	0	0
BC 360 4S	0	0	0	Ŭ	Ŭ
BC 360 4S	0	0	0		
	U		0		
DISCONTINUED MODELS	2				
BC 430 S	0	0	0		
BC 430 TL	0	0	0	0	0
<ul> <li>753 S</li> <li>• standard equipment ○ compa</li> </ul>		0	0	•	0

### **Accessories for Brushcutters - Guards**



					Plastic	guards					Metal	guards
				3							Par	(Par
		~						- Al-				Contract of
Part number	60022007R	54042007R	4198115C	61062012	61370632	61102032BR	61030197	61450295AR	61380125	61280332	4174280	4174279
		For BCi	For	For petrol		_	_		_			Ø 255 metal
	For 600 W electric trimmer	battery- powered brushcutters	850 W/1000 W electric trimmer	engine trimmer SPARTA TR	For BC 220/240 brushcutters	For 725 Ergo brushcutters	For SPARTA brushcutters	For BCH brushcutters	For 38/46/53 cc brushcutters	For 25/30/34/38 cc brushcutters	Ø 200 metal guard for 22-tooth blade	guard for
TR 61 E	•											
TR 91 E			•									
BCi 30		•										
SPARTA 25 TR / SPARTA 250 TR				•								
SPARTA 250 S				•			•					
SPARTA 25 / SPARTA 250 T							•					
SPARTA 381 S							-		0	•		0
SPARTA 381 T									0	•		0
SPARTA 441 S									0	•		0
SPARTA 441 T									0	•		0
SPARTA 441 T									Ŭ	•		0
BC 241 S					•					-		U
BC 241 S BC 241 T												
BC 270 S					•							
					0	•						
BC 270 T					0	•						
BC 300 S										•		
BC 300 T					-					•		
BC 241 D					•							
BC 300 D					•				_	•		
BC 350 S									•			0
BC 350 T									•			0
BCH 400 S								•				
BCH 40 T / BCH 400 T								•				
BCH 40 BP / BCH 400 BP								•				
BC 400 S									•		0	0
BC 400 T									•		0	0
741									•		0	0
746 S									•		0	0
746 T									•		0	0
753 T									•		0	0
755 MASTER									•		0	0
BC 530 S									•		0	0
BC 530 T									•		0	0
BC 550 MASTER									•		0	0
BCF 430										•		0
446 BP ERGO										•		0
453 BP ERGO										•		0
BCF 530										•		0
BC 360 4S									•			0
BC 360 4T									•			0
DISCONTINUED MODELS												
BC 430 S									•		0	0
BC 430 TL									•		0	0
753 S									•		0	0



artigical and seessories seessories gave parts

### **Accessories for Brushcutters - Harnesses**

	Single	harness	Harness	with cushion	Double	harness	Professional harness
		$\mathcal{O}$		Æ			A
Part number	4160463AR	60010143R	4179164R	4179172R	61200106R	63050018AR	63070003AR
	with snap hook	without snap hook	with cushion	with "comfort" cushion	double	double with quick release	professional
TR 61 E		0					
TR 91 E		•					
BCi 30	•	0					
SPARTA 25 TR / SPARTA 250 TR	0	0					
SPARTA 250 S	•	0					
SPARTA 25 / SPARTA 250 T	•		0	0	0	0	0
SPARTA 381 S	•					-	
SPARTA 381 T	-				•		
SPARTA 441 S	•				•		
					•		
SPARTA 441 T					•		
SPARTA 441 BP							
BC 241 S	•						
BC 241 T			•				
BC 270 S	•	0					
BC 270 T			•	0	0	0	0
BC 300 S	•	0					
BC 300 T			•	0	0	0	0
BC 241 D							
BC 300 D	•	0					
BC 350 S	•	0					
BC 350 T			0	0	0	0	•
BCH 400 S	•						
BCH 40 T / BCH 400 T			0	0	•	0	0
BCH 40 BP / BCH 400 BP							
BC 400 S	•	0					
BC 400 T	-	Ŭ			0	0	•
741					•	0	0
	•	0			•	0	0
746 S	•	0					
746 T							•
753 T							•
755 MASTER							•
BC 530 S	•	0					
BC 530 T							•
BC 550 MASTER							•
BCF 430							
446 BP ERGO							
453 BP ERGO							
BCF 530							
BC 360 4S	•	0	0	0			
BC 360 4T					0	•	0
DISCONTINUED MODELS							
BC 430 S	•	0					
BC 430 TL					0	0	•
753 S	•	0				, in the second se	•
		0					

					Ô						
Line	Туре	Diar	neter	Length (m)	Mini blister	Length (m)	Blister pack 1 lb-0.450 kg	Length (m)	Spool 4 lbs-1.8 kg	Length (m)	Spool 22 lbs-10
		mm	inches		Code		Code		Code		Code
8			↓ ↑	section. S vibration le power abs	y line compos lices through evels. Especia orption whilst specifications	the air w ally suitabl ensuring l	ith minimal r le for battery nigh cutting s	esistance, -powered peed and l	leading to re or mains ma	educed nois chines, this	se and lo line redu
Pro-Silent	spiral	1,6	.065"	15	63040310						
		2,0	.080"	15	63040311	123	63040313				
					v line made of specifications						
		1,6	.065"	15	63040224A						
		2,0	.080"	15	63040225A	07	600404045	0.40	600404074	1050	00040
Greenline	round	2,4 2,7	.095" .106"	15 15	63040226A 63040182A	87 72	63040104B 63040181A	349 280	63040107A 63040240	1950 1540	63042 63042
dicemme		rouna	3,0	.119"	15	63040182A	56	63040101A	200	63040240 63040108A	1250
		3,5	.139"	12	63040228A	41	63040174B	164	63040175A	920	63042
		4,0	.157"			31	63040256A				
				45	C00400004		COD 40005 A				
		2,4 2,7	.095" .106"	15 15	63040229A 63040277A	69 56	63040235A 63040276A	217	63040279	920	630420
Greenline	square	3,0	.119"	15	63040277A	44	63040276A	175	63040279	720	63042
		3,5	.139"			32	63040201B	129	63040273		
	6		↓ ↑	strength and convention Technical	al line comp nd optimal tou nal lines. specifications cutting speed.	ighness fo	r high abrasio	on resistan	ce. More than	1 30% longe	r-lasting
		2,4	.095"	15	63040231A	87	63040238A				
					000					1250	630420
First	round	3,0	.119"	15	63040280A	56	63040138B	223	63040271 62040266		
First	round		.119" .139" .157"		63040280A 63040288A		63040138B 63040140B 63040258A	223 164 123	63040271 63040266 63040260	920	
First	round	3,0 3,5 4,0	.139" .157" ↓ ↑	15 12 Profession breakage a high break Technical		56 41 31 Jarantees the line has a, while the tideal for g	63040140B 63040258A the maximun s a double lay outer sheaf rass, weeds, so	164 123 n performa yer cross s provides w crub and bro	63040266 63040260 Ince in terms section: the co ear resistance ushwood, even	920 of resistant ore assures a. in the vicinity	630420 t to abra exception y of stones
First	round	3,0 3,5 4,0 3,0	.139" .157" ↓ ↓ .119"	15 12 Profession breakage a high break Technical	63040288A al line that gr and sticking; t ing resistance specifications	56 41 31 Jarantees the line has be line has the line has the line has the line has the line has the line has the line has	63040140B 63040258A the maximun s a double lay outer sheaf rass, weeds, so 63040208B	164 123 n performa ver cross s provides w crub and bro 168	63040266 63040260 Ince in terms fection: the co ear resistance ushwood, even 63040212A*	920 of resistant ore assures a. in the vicinity 1250	630420 t to abra exceptio y of stones 630420
		3,0 3,5 4,0	.139" .157" ↓ ↑	15 12 Profession breakage a high break Technical walls; high o	63040288A al line that gu and sticking; t ing resistance specifications outling speed.	56 41 31 Jarantees the line has the line has the line has the line has the line has	63040140B 63040258A the maximum s a double lay outer sheaf rass, weeds, so 63040208B 63040209B	164 123 n performa yer cross s provides w prub and bro 168 123	63040266 63040260 Ince in terms ection: the cc ear resistance ushwood, even 63040212A* 63040213A*	920 of resistant ore assures a. in the vicinity 1250 920	630420 t to abrase exception y of stones 630420 630420
		3,0 3,5 4,0 3,0	.139" .157" ↓ ↓ .119"	15 12 Profession breakage a high break Technical a walls; high o Profession top-of-the- tion: the c wear resis Technical a	63040288A al line that gu and sticking; t ing resistance specifications outling speed. al line with an rrange durabil ore provides v tance. Excelle specifications	56 41 31 Jarantees the line has the line has the line has	63040140B 63040258A the maximum s a double lay outer sheaf j rass, weeds, so 63040208B 63040209B e profile that o 40% longer preakage resi sistance to te	164 123 n performa yer cross s provides w prub and bri 168 123 ensures than conv stance, wh mperature	63040266 63040260 Ince in terms ection: the co ear resistance ushwood, even 63040212A* 63040213A* he maximum entional lines ile the outer s of up to 280	920 of resistant ore assures a. in the vicinity 1250 920 cutting perf . Double lay sheath impa °C.	630420 t to abra exceptio y of stones 630420 630420 630420 formance rer cross arts very
		3,0 3,5 4,0 3,0	.139" .157" ↓ ↓ .119"	15 12 Profession breakage a high break Technical a walls; high o Profession top-of-the- tion: the c wear resis Technical a	63040288A al line that gu and sticking; t ing resistance specifications butting speed. al line with ar rrange durabil ore provides v tance. Excelle	56 41 31 Jarantees the line has the line has the line has	63040140B 63040258A the maximum s a double lay outer sheaf j rass, weeds, so 63040208B 63040209B e profile that o 40% longer preakage resi sistance to te	164 123 n performa yer cross s provides w prub and bri 168 123 ensures than conv stance, wh mperature	63040266 63040260 Ince in terms ection: the co ear resistance ushwood, even 63040212A* 63040213A* he maximum entional lines ile the outer s of up to 280	920 of resistant ore assures a. in the vicinity 1250 920 cutting perf . Double lay sheath impa °C.	630420 t to abra exceptio y of stones 630420 630420 630420 formance rer cross arts very
Titanium	round	3,0 3,5 4,0 3,0 3,5	.139" .157" ↓ .157" ↓ .119" .139" ↓ .139"	15 12 Profession breakage a high break Technical walls; high of Profession top-of-the- tion: the c wear resis Technical s walls; high of	63040288A al line that guand sticking; t ing resistances specifications sutting speed. al line with an rrange durabil ore provides v tance. Excelle specifications sutting speed.	56 41 31 Juarantees the line has be line has be be line has be be be line has be be be line has be be be line has be be be line has be be be be line has be be be be be be be be be be be be be	63040140B 63040258A the maximum s a double lag outer sheaf rass, weeds, so 63040208B 63040209B re profile that o 40% longer preakage resi sistance to te rass, weeds, so	164 123 n performa yer cross s provides w prub and bri 168 123 ensures than conv stance, wh mperature	63040266 63040260 Ince in terms ection: the co ear resistance ushwood, even 63040212A* 63040213A* he maximum entional lines ile the outer s of up to 280	920 of resistant ore assures a. in the vicinity 1250 920 cutting perf . Double lay sheath impa °C.	630420 t to abras exceptio y of stones 630420 630420 630420 formance rer cross arts very
	round	3,0 3,5 4,0 3,0 3,5 2,7 3,0 3,5	.139" .157" ↓ .119" .139" ↓ .106" .106" .139"	15 12 Profession breakage a high break Technical walls; high of Profession top-of-the- tion: the c wear resis Technical s walls; high of	63040288A al line that guand sticking; t ing resistances specifications sutting speed. al line with an rrange durabil ore provides v tance. Excelle specifications sutting speed.	56 41 31 Juarantees the line has by while the i ideal for g 56 41 the innovativity ity of up to rery high to nt weld ree : ideal for g 57 44 32	63040140B 63040258A the maximum s a double lag outer sheaf j rass, weeds, so 63040208B 63040209B to 40% longer preakage resi sistance to te rass, weeds, so 63040242A 63040244A 63040249A	164 123 n performa yer cross s provides w crub and bri 168 123 ensures ti than conv stance, wh mperature crub and bri 175 128	63040266 63040260 Ince in terms section: the co ear resistance ushwood, even 63040212A* 63040213A* he maximum entional lines. ille the outer s of up to 280 ushwood, even 63040246 63040252	920 of resistant ore assures a. in the vicinity 1250 920 cutting perf . Double lay sheath impa °C.	630420 t to abras exception y of stones 630420 630420 630420 formance rer cross arts very
Titanium	round	3,0 3,5 4,0 3,0 3,5 2,7 3,0	.139" .157" ↓ .119" .139" ↓ .139" ↓ .106" .119"	15 12 Profession breakage a high break Technical walls; high of Profession top-of-the- tion: the c wear resis Technical s walls; high of	63040288A al line that guand sticking; t ing resistances specifications sutting speed. al line with an rrange durabil ore provides v tance. Excelle specifications sutting speed.	56 41 31 Juarantees the line has be while the it ideal for g 56 41 the innovativity ity of up to rery high to nt weld ree : ideal for g 57 44	63040140B 63040258A the maximum s a double lay e outer sheaf j rass, weeds, so 63040208B 63040209B te profile that o 40% longer oreakage resi sistance to te rass, weeds, so 63040242A 63040244A	164 123 n performa yer cross s provides w proub and brin 168 123 ensures ti than conv stance, wh mperature crub and brin 175	63040266 63040260 Ince in terms ection: the co ear resistance ushwood, even 63040212A* 63040213A* he maximum entional lines ille the outer s of up to 280 ushwood, even 63040246	920 of resistant ore assures a. in the vicinity 1250 920 cutting perf . Double lay sheath impa °C. in the vicinity	630420 t to abras exceptio y of stones 630420 630420 630420 630420 630420 630420 630420
Titanium	round	3,0 3,5 4,0 3,0 3,5 2,7 3,0 3,5	.139" .157" ↓ .119" .139" ↓ .106" .106" .139"	15 12 Profession breakage a high break Technical walls; high of Profession top-of-the- tion: the c wear resis Technical walls; high of 15 Innovative Reinforceo Technical diameters u	63040288A al line that guand sticking; t ing resistances specifications sutting speed. al line with an rrange durabil ore provides of tance. Excelle specifications sutting speed. 63040234A professional sawtooth pro specifications pto 12 mm; hig	56 41 31 Juarantees the line has by while the i ideal for g 56 41 n innovativ ity of up to nt weld rei i ideal for g 57 44 32 25 Jine that of line for the s: clean an	63040140B 63040258A the maximum s a double lag outer sheaf j rass, weeds, so 63040208B 63040209B e profile that o 40% longer roteakage resi sistance to te rass, weeds, so 63040242A 63040262A	164 123 n performa yer cross s provides w crub and bri 168 123 ensures ti than conv stance, wh mperature crub and bri 175 128 99 the utmos i deal for s	63040266 63040260 Ince in terms ection: the co ear resistance ushwood, even 63040212A* 63040213A* he maximum entional lines. lie the outer s of up to 280 ushwood, even 63040246 63040252 63040264 et flexibility a ormance. scrub, brushwo	920 of resistant ore assures a. in the vicinity 1250 920 cutting perf Double lay sheath impa- °C. in the vicinity 780 and abrasio	630420 t to abras exception y of stones 630420 630420 formance rer cross arts very y of stones 630420 formance rer cross arts very y of stones 630420
Titanium	round	3,0 3,5 4,0 3,0 3,5 2,7 3,0 3,5	.139" .157" ↓ .119" .139" ↓ .106" .106" .139"	15 12 Profession breakage a high break Technical walls; high of Profession top-of-the- tion: the c wear resis Technical walls; high of 15 Innovative Reinforceo Technical diameters u	63040288A al line that guand sticking; t ing resistance specifications butting speed. al line with an erange durabil ore provides of tance. Excelle specifications butting speed. 63040234A professional sawtooth pro specifications	56 41 31 Juarantees the line has by while the i ideal for g 56 41 n innovativ ity of up to nt weld rei i ideal for g 57 44 32 25 Jine that of line for the s: clean an	63040140B 63040258A the maximum s a double lag outer sheaf j rass, weeds, so 63040208B 63040209B e profile that o 40% longer roteakage resi sistance to te rass, weeds, so 63040242A 63040262A	164 123 n performa yer cross s provides w crub and bri 168 123 ensures ti than conv stance, wh mperature crub and bri 175 128 99 the utmos i deal for s	63040266 63040260 Ince in terms ection: the co ear resistance ushwood, even 63040212A* 63040213A* he maximum entional lines. lie the outer s of up to 280 ushwood, even 63040246 63040252 63040264 et flexibility a ormance. scrub, brushwo	920 of resistant ore assures a. in the vicinity 1250 920 cutting perf Double lay sheath impa- °C. in the vicinity 780 and abrasio	63042 t to abra exceptic y of stone 63042 63042 formance rer cross arts very y of stone 63042 n resista



	)	Recomm		displac	ement			(	0	D	mmended	() head	1			Baco	mmended app	lication	
electric trimmers	22.00	25 cc				44 cc	more than 50 cc	Tap&Go Ø 105	Tap&Go Ø 109		Load&Go	Load&Go Ø 110	Load&Go Ø 130	Multiline	Grass	Weeds, scrub		Undergrowth	Paver car p
•	•							•	•		•				•				
•	•	•						•	•	•	•	•			•				
•	•		•	•				•	•	•	•	•	•		•				
		•	•	•	•	•	•			•		•	•	•	•	•	•	•	
									1										
	•		•	•	•	•	•		•			•	•	•	•				
				•	•	•	•	•		•	•	•	•	•	•	•	•	•	
						•	•			•			•	•	•	•		•	
				•	•	•	•			•		•	•	•	•	•	•	•	(
			•	•	•	•	•			•		•	•	•	•	•	•	•	
				1									•	-				-	
				•	•	•	•			•		•	•	•	•	•	•	•	

# Lawnmowers for any grassed area, plus bespoke solutions.

## **Technology and comfort**

**Oleo-Mac** offers a range of machines for mowing different types of grassed areas. The push-type lawnmower was developed for use in confined spaces, where the agility of the machine is more important; in contrast propulsion-type lawnmowers are more suitable for the maintenance of larger size lawns. Our models are diversified also in terms of their technical features so they can meet all possible requirements: cutting height can be independently adjusted on each wheel or adjusted via a centralised control, starting can be manual or electric, and motive power can be provided by a battery, petrol engine or mains power cable. The professional lawnmowers are distinguished by their superior productivity on larger size areas, including irregular terrain, thanks to the steel transmission and front bumper, aluminium wheels, and reinforced deck.



1 Cutting height adjustment system, operated by means of a handy lever with pushbutton (ALLROAD EXA 4, ALLROAD ALUMINIUM, ALUMINIUM PRO).

2 Large-size wheels, ideal for even the roughest terrain (ALLROAD PLUS 4, ALLROAD EXA 4, ALLROAD ALUMINIUM, ALUMINIUM PRO).

**3** Engine with "Instart" battery-powered starting (**G 48 TBXE ALLROAD PLUS 4, G 53 TBXE ALLROAD PLUS 4, MAX 53 TBXE ALLROAD ALUMINIUM**).

4 -cutting device: cutting system that includes mulching, collection and side discharge as standard with deflector for rear discharge (ALLROAD PLUS
4, ALLROAD EXA 4).

**5 LUX 55** and **ALUMINIUM PRO** line, equipped with aluminium wheels: the maximum strength also when facing the heaviest work.

**6 EXA 4** line featuring new ergonomic handlebar with central joint: adjustable to suit the operator's stature and foldable for storage.

**7** Professional grade 3-speed transmission to modulate the ground speed to suit the type of work and the terrain (**LUX 55 TBI, LUX 55 HXF**).

8 The full bag indicator alerts the operator when the grass catcher needs emptying, thus eliminating constant stops to check the level and preventing spillage caused by overfilling (COMFORT PLUS combustion engine, ALLROAD PLUS 4, ALLROAD EXA 4, ALLROAD ALUMINIUM, ALUMINIUM PRO).



#### Lawnmowers



### **Guide to selection**

		HOME	COUNTRYSIDE	URBAN
	Electric Lawnmowers	K 35 P / K 40 P G 44 PE COMFORT PLUS G 48 PE COMFORT PLUS		
	Battery-powered Lawnmowers	Gi 44 P / Gi 48 P / Gi 48 T		
	COMFORT PLUS push-type Lawnmowers	G 44 PK / G 44 PB G 48 PK / G 48 PBQ		
	COMFORT PLUS self-propelled Lawnmowers	G 44 TK / G 48 TK / G 48 TKE / G 48 TBQ / G 48 TBX G 53 TK / G 53 TKE / G 53 TBX		
CUTTING THE GARDEN LAWN	ALLROAD PLUS 4 self-propelled Lawnmowers	G 48 TK / G 48 TKE / G 48 TBR / G 48 TBXE G 53 TK / G 53 TBX / G 53 TBXE / G 53 THX / G 53 VK		
	ALLROAD EXA 4 self-propelled Lawnmowers	G 53 TK /	G 53 TBX	
	ALLROAD ALUMINIUM self-propelled Lawnmowers	MAX 53 TK / MAX 53 TBX / M	MAX 48 TK MAX 53 TBXE / MAX 53 VBD / N	IAX 53 THX
	ALUIMINIUM PRO self-propelled Lawnmowers	MAX	53 TK / MAX 53 VBD	
	LUX 55 self-propelled professional Lawnmowers	LUX 55 TBD	/ LUX 55 TBI / LUX 55 HXF	

### **Proper maintenance**

- Periodically, check the **oil level** and **the fuel level** (models with petrol engine).
- Make certain that the cutting area (under the deck), the grass catcher, and the machine in general, are cleaned regularly and thoroughly.
- Check the sharpness of the blade periodically.
- Inspect and clean the **air filter** periodically (in the case of models with combustion engine).
- Check the engine oil periodically and renew if necessary, inspect the drive belts and pulley of the transmission system, clean the variable speed unit thoroughly, and inspect the wheel bearings, lubricating if necessary.

#### **Electric Lawnmowers**

Maintenance of the open spaces around your home calls for versatile and practical tools, able to provide durable service and withstand prolonged use over time. The electric lawnmowers are ideal for looking after small and medium size areas. These mowers work efficiently in gardens and grassed areas, allowing simple, functional and low noise grass cutting. Unlike petrol engine models, electric lawnmowers provide a threefold advantage: no need for top-ups, zero pollutant emissions and major reduction in noise levels.



## G 44 PE COMFORT PLUS G 48 PE COMFORT PLUS

steel	steel
1.5 kW	1.6 kW
41 cm	46 cm
push-type	push-type
independent	independent
from 28 to 75 mm	from 28 to 75 mm
60 L	60 L
not available/not available	not available/not available
21.0 Kg	24.0 Kg

Deck

Deck

Propulsion

Electric motor power Cutting width

Cutting adjustment

Grass box capacity

Mulching/Side discharge

Cutting height

Weight

Electric motor power



#### **Battery-powered Lawnmowers**

The transition to a battery power source has produced significant benefits also for lawnmowers, leaving little to be desired with respect to classic petrol engine machines. With the **Gi 44** and **Gi 48**, this latter model available also in a self-propelled version, mowing duties benefit from ease of use, reduced noise levels and the complete elimination of exhaust gas. The need to empty the fuel tank to prepare for winter storage, replace the spark plug, clean the air filter, and the possible deterioration of stored fuel-oil mixture are nothing more than a distant memory with a modern battery-powered motor, with all the power needed to ensure high performance levels. The **Gi 44** and **Gi 48** are both equipped with a double battery housing, making it possible to extend running time with up to two 5 Ah batteries to tackle larger mowing surface areas. Both machines feature a steel deck, with centralised cutting height adjustment, generously sized grass catcher and, for **Gi 48** models, 4 in 1 cutting function, for cutting without pick-up, with mulching system or side discharge.



	500-800 m <sup>2</sup>	CHOINE PLUE 500-1000 m²	Files Plan 500-1000 m²
	Gi 44 P	Gi 48 P	Gi 48 T
Motor type	Brushless	* ** Brushless	Brushless
Voltage	40 V	40 V	40 V
Max no. of batteries	up to 2	up to 2	up to 2
Operating batteries	Bi 2,5 OM / Bi 5,0 OM	Bi 5,0 OM	Bi 5,0 OM
Maximum motor power	750 W	1250 W	1250 W
Deck material	steel	steel	steel
Propulsion	push-type	push-type	self-propelled
Cutting diameter	41 cm	46 cm	46 cm
Cutting height	from 28 to 75 mm	from 28 to 75 mm	from 28 to 75 mm
Grass catcher capacity	70	701	70
Mulching mode	no	yes	yes
Side discharge	no	yes	yes
Operation without grass catcher	yes	yes	yes
Wheels diameter	200/200 mm	200/280 mm	200/280 mm
Sound pressure / power level	80/91.6 dB(A)	80/91.6 dB(A)	80/91.6 dB(A)
Lh/rh vibration level	< 2.5 m/s <sup>2</sup>	< 2.5 m/s <sup>2</sup>	< 2.5 m/s <sup>2</sup>
Running time			
AREA 1 x 2.5 Ah	≤ 200 m <sup>2</sup>	-	-
AREA 2 x 2.5 Ah	≤ 400 m <sup>2</sup>	-	-
AREA 1 x 5.0 Ah	≤ 400 m <sup>2</sup>	≤ 600 m <sup>2</sup>	≤ 500 m²
AREA 2 x 5.0 Ah	≤ 800 m <sup>2</sup>	≤ 1200 m <sup>2</sup>	≤ 1000 m <sup>2</sup>
Weight without batteries	23 Kg	27 Kg	29 Kg
Charging time	110' (2.5 Ah) / 220' (5.0 Ah)	110' (2.5 Ah) / 220' (5.0 Ah)	110' (2.5 Ah) / 220' (5.0 Ah)
	available from spring 2019.	** available from summer 2019.	** available from summer 2019.

#### **COMFORT PLUS push-type Lawnmowers**

Push-type lawnmowers are an excellent solution for home users dealing with maintenance of grassed areas no larger than 1,400 m<sup>2</sup> in size. The **COMFORT PLUS** series of lawnmowers was developed with special attention focused on ergonomics and functional styling. The steel deck imparts greater strength and ruggedness to this model.



Deck Displacement Engine make/model Cutting width Propulsion Cutting adjustment Cutting height Grass box capacity Mulching/Side discharge Weight



## G 48 PK COMFORT PLUS G 48 PBQ COMFORT PLUS

steel	steel
140 cm <sup>3</sup>	140 cm <sup>3</sup>
Emak K 600 OHV	Briggs & Stratton 550 E series
46 cm	46 cm
push-type	push-type
independent	independent
from 28 to 75 mm	from 28 to 75 mm
70 L	70 L
optional/not available	optional/not available
25.4 Kg	24.4 Kg

Displacement Engine make/model Cutting width Propulsion Cutting adjustment Cutting height

Deck

Grass box capacity Mulching/Side discharge Weight



#### **COMFORT PLUS self-propelled Lawnmowers**

Self-propelled lawnmowers are the most suitable option for working on sloping lawns with overgrown areas. The main characteristic of self-propelled lawnmowers is the coupling between the wheels and the engine or motor. Thanks to this solution, the machine is accompanied rather than pushed and cutting performance is optimised. The COMFORT PLUS series, with single speed propulsion system, is the ideal solution for larger areas and for uneven or gently sloping ground. Also available: TKE models with battery starting for smooth and effortless start-up.



1000-1200 m<sup>2</sup> Home 達 Emak

Deck Displacement

Engine make/model Cutting width

Propulsion (speed)

Cutting adjustment Cutting height

Grass box capacity

Weight

Mulching/Side discharge

1400-1800 m<sup>2</sup>

Emak Epice Plus 1400-1800 m² 達 Emak *⊈iK-GO* 

#### G 44 TK COMFORT PLUS G 48 TK COMFORT PLUS G 48 TKE COMFORT PLUS

Deck	steel	steel	steel
Displacement	139 cm <sup>3</sup>	139 cm <sup>3</sup>	166 cm <sup>3</sup>
Engine make/model	Emak K 605 OHV	Emak K 605 OHV	Emak K 655i OHV - electric start
Cutting width	41 cm	46 cm	46 cm
Propulsion (speed)	self-propelled (3.6 km/h)	self-propelled (3.6 km/h)	self-propelled (3.6 km/h)
Cutting adjustment	central	central	central
Cutting height	from 28 to 75 mm	from 28 to 75 mm	from 28 to 75 mm
Grass box capacity	70 L	70 L	70 L
Mulching/Side discharge	not available/not available	optional/not available	optional/not available
Weight	28.3 Kg	30.4 Kg	31.5 Kg

\* available from summer 2019.



steel 140 cm<sup>3</sup> Briggs & Stratton 550 E series 46 cm self-propelled (3.6 Km/h) central from 28 to 75 mm 70 L optional/not available 28.4 Kg



79

Deck

Displacement

Cutting width

Cutting height

Weight

Engine make/model

Propulsion (speed) Cutting adjustment

Grass box capacity Mulching/Side discharge

#### **COMFORT PLUS self-propelled Lawnmowers**





1600-2000 m<sup>2</sup> Emak *IK-GO* 



1252.6 START BLEMPHONE **G 53 TBX COMFORT PLUS** 

#### **G 53 TKE COMFORT PLUS**

steel	steel
166 cm <sup>3</sup>	150 cm <sup>3</sup>
Emak K 655i OHV - electric start	Briggs & Stratton 625 E OHV series
51 cm	51 cm
self-propelled (3.6 Km/h)	self-propelled (3.6 Km/h)
central	central
from 28 to 75 mm	from 28 to 75 mm
70 L	70 L
optional/not available	optional/not available
32.9 Kg	31.6 Kg

Deck Displacement Engine make/model Cutting width Propulsion (speed) Cutting adjustment Cutting height Grass box capacity Mulching/Side discharge Weight

\* available from summer 2019.



#### **ALLROAD PLUS 4 self-propelled Lawnmowers**

In addition to rear pick-up mode, the **ALLROAD PLUS 4** series includes mulching operation and side discharge as part of the standard package. The single-speed propulsion system or propulsion with variable speed drive (model **VK**) combined with the large size of the wheels, make for smoother progress, even over uneven ground. Also available: **TBXE** and **TKE** models with battery starting for smooth and effortless start-up.

1400-1800 m <sup>2</sup>	1400-1800 m <sup>2</sup>	Plue plug 1400-1800 m <sup>2</sup>
Emak Ma Stuties	🖹 Emak. 🖉 i <b>K-GO</b> 🛛 🍕 🌆	
G 48 TK ALLROAD PLUS	G 48 TKE ALLROAD PLUS 4	G 48 TBR ALLROAD PLUS 4
steel	steel	steel
166 cm <sup>3</sup>	166 cm <sup>3</sup>	140 cm <sup>3</sup>
Emak K 655 OHV	Emak K 655i OHV - electric start	Briggs & Stratton 575 EX OHV series
46 cm	46 cm	46 cm
self-propelled (3.6 Km/h)	self-propelled (3.6 Km/h)	self-propelled (3.6 Km/h)
central	central	central
from 28 to 75 mm	from 28 to 75 mm	from 28 to 75 mm
70 L	70 L	70 L
standard/standard	standard/standard	standard/standard

#### Deck

Displacement Engine make/model Cutting width Propulsion (speed) Cutting adjustment Cutting height Grass box capacity Mulching/Side discharge Weight



36.0 Kg

\* available from summer 2019.

37.1 Kg

33.2 Kg

#### Deck Displacement Engine make/model Cutting width Propulsion (speed) Cutting adjustment Cutting height Grass box capacity Mulching/Side discharge Weight

steel 163 cm<sup>3</sup> Briggs & Stratton 675 iS OHV series 46 cm self-propelled (3.6 Km/h) central from 28 to 75 mm 70 L standard/standard 36.0 Kg

G 48 TBXE ALLROAD PLUS

Deck

Displacement

Cutting width

Cutting height

Weight

Engine make/model

Propulsion (speed)

Cutting adjustment

Grass box capacity

#### **ALLROAD PLUS 4 self-propelled Lawnmowers**





POWERED by HONDA	1600-2000 m <sup>2</sup>



#### G 53 THX ALLROAD PLUS 4 G 53 VK ALLROAD PLUS 4

steel	steel
166 cm <sup>3</sup>	196 cm <sup>3</sup>
Honda GCVx 170 OHV	Emak K 805 OHV
51 cm	51 cm
self-propelled (3.6 Km/h)	propulsion with variable speed control (from 2.5 to 4.5 km/h)
central	central
from 28 to 75 mm	from 28 to 75 mm
70 L	70 L
standard/standard	standard/standard
34.0 Kg	38.6 Kg

Deck Displacement Engine make/model Cutting width

Propulsion (speed)

Cutting adjustment Cutting height

Grass box capacity

Mulching/Side discharge

Weight



#### **ALLROAD EXA 4 self-propelled Lawnmowers**

Deck

Displacement

Cutting width

Cutting height

Weight

The ALLROAD EXA 4 series is equipped with all the necessary devices to ensure more comfortable, versatile and efficient gardening for discerning home users. The cutting height adjustment system, with its practical handle and button, makes cutting height adjustment even easier and absolutely effortless. The ergonomic handlebars with central joint can be adjusted to match the stature of the user, while the practical release levers allow the handlebars to be folded completely for minimum storage space requirements.



### **ALLROAD ALUMINIUM self-propelled Lawnmowers**

The **ALLROAD ALUMINIUM** models are a paradigm of ruggedness: with their 46 or 51 cm deck in 4 mm gauge diecast aluminium, the structure is designed to withstand impact and corrosion. The high capacity mulching blade and the streamlined shape of the deck assure optimal cutting performance and perfect bag filling, while the wheels with shielded ball bearings allow the machine to progress smoothly over all types of terrain.



	MAX 48 TK ALLROAD ALUMINIUM	MAX 53 TK ALLROAD ALUMINIUM
Deck	aluminium	aluminium
Displacement	166 cm <sup>3</sup>	196 cm <sup>3</sup>
Engine make/model	Emak K 655 OHV	Emak K 805 OHV
Cutting width	46 cm	51 cm
Propulsion (speed)	self-propelled (3.6 km/h)	self-propelled (3.6 km/h)
Cutting adjustment	central	central
Cutting height	from 28 to 75 mm	from 28 to 75 mm
Grass box capacity	80 L	80 L
Mulching/Side discharge	standard/not available	standard/not available
Weight	41.5 Kg	42.6 Kg



#### **ALLROAD ALUMINIUM self-propelled Lawnmowers**









HONDA

MAX 53 VBD ALLROAD ALUMINIUM MAX 53 THX ALLROAD ALUMINIUM

	aluminium
	166 cm <sup>3</sup>
tratton 750 OHV series	Honda GCVx 170 OHV
	51 cm
ed, variable speed drive o 4.5 km/h)	self-propelled (3.6 km/h)
	central
75 mm	from 28 to 75 mm
	80 L
ot available	standard/not available
	41.6 Kg

D	ec	×

Deck

Displacement

Cutting width

Cutting height

Weight

Engine make/model

Propulsion (speed)

Cutting adjustment

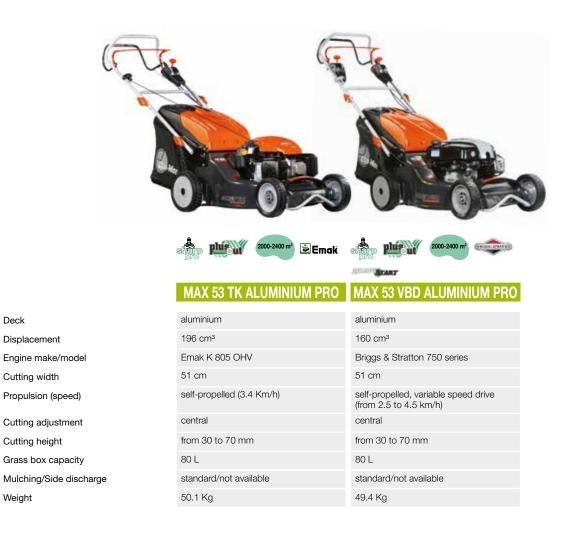
Grass box capacity

Mulching/Side discharge

Deck	aluminium
Displacement	160 cm <sup>3</sup>
Engine make/model	Briggs & Stratton 75
Cutting width	51 cm
Propulsion (speed)	self-propelled, varial (from 2.5 to 4.5 km/
Cutting adjustment	central
Cutting height	from 28 to 75 mm
Grass box capacity	80 L
Mulching/Side discharge	standard/not availab
Weight	45.5 Kg

#### **ALUMINIUM PRO self-propelled Lawnmowers**

These machines are ideal for large size spaces of more than 2,000 m<sup>2</sup>, also for continuous use; they ensure unvarying quality standards through time thanks to their technical solutions including the steel transmission, aluminium wheels and reinforced deck. The ergonomic two-piece handlebar allows easy manoeuvring of the mower. The cutting height adjustment system (handy knob in an easily accessible central position) and the plastic and fabric grass catcher (with full bag indicator) are just two of the solutions adopted for the maximum operator comfort.



Deck

Weight



#### LUX 55 self-propelled professional Lawnmowers

Extremely rugged and with high load capacity, even on wet grass, these models offer all the features required by groundcare professionals (professional-grade aluminium transmission, 80 I grass catcher and large diameter aluminium wheels). Ideal for large areas (exceeding 2,300 m<sup>2</sup>) and continuous or intensive use, these models offer exceptional reliability and consistently first-rate performance over time.

	COLLEVED MELAN START	Contraction States	POWERED by HONDA.
	LUX 55 TBD	LUX 55 TBI	LUX 55 HXF
Deck	aluminium	aluminium	aluminium
Displacement	160 cm <sup>3</sup>	190 cm <sup>3</sup>	163 cm <sup>3</sup>
Engine make/model	Briggs & Stratton 750 OHV series	Briggs & Stratton 850 OHV series	Honda GXV 160 OHV
Cutting width	53 cm	53 cm	53 cm
Propulsion (speed)	self-propelled (3.6 Km/h)	3 speeds (1ª: 2.2 – 2ª: 3.6 – 3ª: 4.5 Km/h)	3 speeds (1ª: 2.2 – 2ª: 3.6 – 3ª: 4.5 Km/h)
Cutting adjustment	central	central	central
Cutting height	from 20 to 75 mm	from 20 to 75 mm	from 20 to 75 mm
Grass box capacity	80 L	80 L	80 L
Mulching/Side discharge	optional/not available	optional/not available	optional/not available
Weight	53.3 Kg	51.3 Kg	63.3 Kg

#### Accessories for Lawnmowers

Part number		Machines							
	G 48 COMFORT PLUS *	G 53 COMFORT PLUS	G 48 ALLROAD PLUS 4	G 53 ALLROAD PLUS 4	G 53 ALLROAD EXA 4	MAX 48 ALLROAD ALUMINIUM	MAX 53 ALLROAD ALUMINIUM	MAX 53 ALUMINIUM PRO	LUX 55

#### Mulching kit


This kit serves to shred grass cuttings into very fine particles and distribute them around the base of the grass stems, leaving a perfectly clean lawn and ensuring a clean and uniform cut. (\*Not available for electric motor models or for models with 41 cm deck).

0											,
	Mulching kit	66110127R	0		٠						
		66070096R		0		$\bullet$	•				
		66090147R						•			
· · ·		66060372R							•	•	
	Mulching kit for <b>LUX</b> models (Blade + blade carrier hub + plug)	8203502AR									0

# All the power you need to tackle overgrown areas and woodland undergrowth.

## **Technology and comfort**

Equipped with professional blades and cutting units, **Oleo-Mac** flail mowers guarantee exceptional cutting quality also when tackling dense and thick stemmed vegetation or medium diameter brushwood. These machines are designed to withstand impact, thanks to the rotor held in reinforced bearings and the reinforced gearbox with 4-speed mechanical transmission (3FW+1REV) and oil-immersed gears. The wheel lock release, brakes and gear levers are ergonomically designed and readily accessible. The large size rear wheels ensure smooth progress even in the presence of depressions and irregularities in the terrain.



**1** The cutting unit rotor, mounted on reinforced and shielded bearings, ensures the entire assembly is balanced and resistant to impact.

2 Ergonomic control levers (wheel lock release, brakes and gears) neatly arranged within easy reach.

**3** Reinforced gearbox with 4-speed mechanical transmission (3FW+1REV) and oil-immersed gears.

**4** Large size rear wheels ensure smooth progress even in the presence of depressions and irregularities in the terrain.

**5** The handlebars with height and lateral adjustment provide the operator with the maximum adaptability and flexibility during work operations.

6 Easy cutting height adjustment by means of a worm screw lever.

**7** Lockable pivoting front wheels enable the desired cutting line to be maintained even on irregular surfaces (**WB 80 HR11**).

**8** Models with Honda GX 340 engine for guaranteed quality and high performance.



## **Flail mowers**



#### **Guide to selection**

		COUNTRYSIDE	WOODLAND
TRIMMING AND MOWING GRASS, WEEDS, INVASIVE VEGETATION	Professional Flail mowers	WB 65	K1100H 5 HR11 ) HR11

## **Correct maintenance**

- Before each use ensure that the **cooling intake area** and the **engine cylinder** are free from dirt.
- After each use clean the **cutter assembly housing** and clear the engine of any residual vegetation.
- Regularly check that the **cutting blade** is sharp, so to obtain the cleanest possible cut.
- Replace the **gasket of the blade brake** after every 100 hours of use.
- Lubricate the **bearings, axles, front/rear wheels and chain** after every 25 hours of use.
- Check the **oil level** after every 100 hours (minimum).
- Sharpen and balance the **blade** after every 20 hours of use.

#### **Professional Flail mowers**

Professional flail mowers are designed for professional and intensive work on grass, shoots, twigs and low vegetation, scrub and stubble. These machines are ideal for heavy-duty applications that are beyond the reach of conventional mowers, such as clearing of overgrown areas, roadside verges, steep slopes, brambles and undergrowth. The professional cutting unit with 38/46 Y-shaped flails offers exceptional cutting quality, while the pivoting and lockable front wheels, fitted on model **WB 80 HR11**, make it possible to maintain the required cutting trajectory also when working in the proximity of steeply sloping terrain. Technology proceeds hand in hand with ergonomics: these models have comfortable handlebars with height and lateral adjustment, and the wheel release, brakes and gearbox control levers all grouped together and within easy reach.



Dimensions

Wheels

Speed

Displacement

Cutting width

Transmission

Engine make/model

Cutting height adjustment

Handlebar adjustment

Weight



389 cm <sup>3</sup>
Honda GX 340
80 cm - 46 blades
3 forward speeds + reverse
centralised (20 - 80 mm)
4 height settings + 5 width settings
2 + 2 pivoting with brake
1 <sup>st</sup> : 1.2 - 2 <sup>nd</sup> : 2.2 - 3 <sup>rd</sup> : 3.4 Rev: 2.2 Km/h
1657x1092x964 mm
174 Kg



Engine make/model Cutting width Transmission Cutting height adjustment Handlebar adjustment Wheels

Displacement

Speed

Dimensions

Weight





# Tackle any lawn with comfort and power at the wheel of an **Oleo-Mac** garden tractor.

## **Technology and comfort**

A garden tractor is an invaluable helpmate for the management of large size gardens, grounds and public spaces. In situations of this type, the use of an agile and powerful garden tractor can make all the difference. Rugged and exceptionally manoeuvrable, **Oleo-Mac** garden tractors are equipped with agile steering systems that allow them to negotiate even the tightest turns. The ease of manoeuvring in the proximity of trees and shrubs makes for greater precision and speed for lawn finishing operations. The **Oleo-Mac** models are designed to adapt their progress to match the type of terrain. The hydrostatic transmission system means that direction of travel and speed can be controlled with a single pedal, without having to stop the machine. The engine – a decisive factor in relation to the tractive power of the machines and the cutters rotation system – comes in different power ratings for different models to ensure users can always find the right machine for the size of the garden or park to be managed.



**1 MISTRAL** model equipped with 4-cutting device: versatile cutting system that includes mulching, collection and side discharge as standard, with optional deflector for rear discharge.

**2** In **MISTRAL** models the electromagnetic clutch can be engaged rapidly and quietly by way of a handy dash-mounted button.

**3** The **MISTRAL** model can be rested upright: ideal for cleaning the cutting deck and blade and minimising space taken up in the garage or tool shed.

**4** New side-discharge lawn tractors with speed controlled by means of a double pedal that acts directly on the hydrostatic transmission. This solution allows reversal of the direction of travel and precise speed control during operation.

**5** The LCD display provides quick and intuitive consultation of the main information of the garden tractor, including working hours, battery voltage, and fuel level (**103/22 V**, **123/22 V**).

**6** Front axle cast in steel to withstand even the heaviest of duties and resist accidental impact (**106** model).

**7** Self-locking differential guarantees maximum grip on any type of soil and when working on slopes (**APACHE**).

**8** Mulch/collect "Change over" system: using a handy lever, the operator can close off the collection duct and switch automatically to mulching mode, without stopping (**106** model).



## **Garden Tractors**



#### **Guide to selection**

			URBAN	HOME	COUNTRYSIDE	WOODLAND
	Rider Mowers			72/12,5 K H L 72/13 H		
		Side-discharge Garden Tractors		OM 98 L/14,5 K OM 108 L/18,5		
	CUTTING THE LAWN GRASS ON A LARGE SCALE	Rear-discharge Garden Tractors		OM 84/14,5 K OM 92/13 H OM 93/16 K OM 93/16,5 OM 103/16 K OM 103/21 OM 103/22 V OM 106/22 H OM 123/22 V		
		Professional all-terrain Garden Tractors			APACHE APACHE 9	

#### **Proper maintenance**

- After every 25 hours operation, check that the blade is **fastened securely**, and sharp.
- Every 20 hours, check the adjustment of the propulsion brake, the state of the drive belts and the condition of the blade clutch: if worn, contact a service centre.
- Make a periodic inspection of all mechanical **fastenings and general** lubrication.
- Check the **level of the oil**, replacing after the first 10 hours operation and every 50 hours thereafter.
- Inspect the air filter and fuel filter, and replace if clogged excessively.
- Check the **pressure of the tyres**.

#### **Rider Mowers**

Rider mowers are designed to manage small and medium sized lawns of up to 4,000 m<sup>2</sup>. Small and compact, with engine power of up to 13 HP, the rider mowers are designed to move with ease and precision around gardens with a large number of trees, bushes and other obstacles. Several models are convertible for mulching operation, while the 4-cutting device model can be set up for side clippings discharge by fitting a deflector, supplied as standard. Rider mowers offer a comfortable and safe driving experience in all situations and on all types of terrain.





#### Side-discharge Garden Tractors

Side-discharge garden tractors are ideal for areas of up to 8,000 m<sup>2</sup>. These models feature hydrostatic transmission for smooth travel and easily accessible controls conveniently located on the dashboard. Thanks to an easy-to-install kit, certain models can be converted for mulching mode operation: the mulching system keeps the clippings circulating under the deck for longer, reducing them to a fine particulate so they can be returned directly to the terrain where they constitute a valuable nutrient for the lawn.

Only available in certain markets



	( <u>€13</u> (6000 m²) ≧Emak	
	OM 98 L/14,5 K	OM 108 L/18,5
Displacement	432 cm <sup>3</sup>	500 cm <sup>3</sup>
Engine make/model	Emak K 1450 AVD	B&S Powerbuilt 4185 AVS series
Cutting width	98 cm	108 cm
Cutting height	30-80 mm, 7 positions	30-80 mm, 7 positions
Propulsion	hydrostatic	hydrostatic
Speed	from 0 to 8.8 Km/h forward from 0 to 3.8 Km/h reverse	from 0 to 8.8 Km/h forward from 0 to 3.8 Km/h reverse
Turning radius	70 cm	65 cm
Overall dimensions	172x119x106 cm	172x132x106 cm
Mulching/Side discharge	standard/standard	standard/standard
Weight	160 Kg	171 Kg

#### **Rear-discharge Garden Tractors**

Rear-discharge garden tractors are the synthesis of strength and reliability, with elevated cutting and load capacity. Designed to manage areas of up to 9,000 m<sup>2</sup>, these machines are equipped with hydrostatic transmission and an electromagnetic clutch for cutter blades engagement; they can also be set up to operate in mulching mode. The OM 84/14,5 K rear-discharge garden tractor, with its 84 cm cutting width, is perfect for cutting with pick-up in smaller spaces. The entire range of rear-discharge garden tractors is designed to meet the needs of more demanding users seeking advanced mowing performance combined with unprecedented driving pleasure. They can be set up for grass collection, using the generously sized grass catcher (up to 320 litres), for rear-discharge onto the ground, or to chop the clippings into fine particles and return them to the lawn as a nutrient (mulching function).

Only available in certain markets



	(1000 m²) Emak	
	OM 84/14,5 K	OM 92/13 H
Displacement	432 cm <sup>3</sup>	344 cm <sup>3</sup>
Engine make/model	Emak K 1450 AVD	B&S Intek 3130 AVS series
Cutting width	84 cm	92 cm
Cutting height	30-80 mm, 7 positions	20-80 mm, 6 positions
Propulsion	hydrostatic	hydrostatic
Speed	from 0 to 8.8 Km/h forward from 0 to 3.8 Km/h reverse	from 0 to 9.0 km/h in forward drive from 0 to 7.0 km/h in reverse drive
Turning radius	90 cm	80 cm
Bag capacity	240 L	300 L
Overall dimensions	234x90x109 cm	248x95x112 cm
Mulching/Side discharge	standard/not available	optional/not available
Weight	180 Kg	255 Kg



#### **Rear-discharge Garden Tractors**



< 5000 m<sup>2</sup> tergi 達 Emak

452 cm<sup>3</sup>

#### OM 93/16 K



< 5000

terst

#### Displacement

Emak K 1600 AVD Engine make/model 92 cm Cutting width 25-80 mm, 7 positions Cutting height Propulsion hydrostatic from 0 to 8.8 km/h in forward drive Speed from 0 to 3.8 km/h in reverse drive 80 cm Turning radius 290 L Bag capacity Overall dimensions 249x96x114 cm standard/not available Mulching/Side discharge 198 Kg Weight

OM 93/16,5
500 cm <sup>3</sup>
B&S Intek 4165 OHV series
92 cm
25-80 mm, 7 positions
hydrostatic
from 0 to 8.8 km/h in forward drive from 0 to 3.8 km/h in reverse drive
80 cm
290 L
249x96x114 cm
standard/not available
203 Kg

OM 103/21

540 cm<sup>3</sup>



#### Displacement Engine make/model Cutting width Cutting height Propulsion Speed Turning radius Bag capacity Overall dimensions Mulching/Side discharge

Weight

	Emak K 1600 AVD	B&S Intek 5210 OHV series
	102 cm	102 cm
	25-80 mm, 7 positions	25-80 mm, 7 positions
	hydrostatic	hydrostatic
	from 0 to 8,8 km/h in forward drive from 0 to 3,8 km/h in reverse drive	from 0 to 8,8 km/h in forward drive from 0 to 3,8 km/h in reverse drive
	88 cm	88 cm
	290 L	290 L
	249x105x114 cm	249x105x114 cm
	standard/not available	standard/not available
	222 Kg	224 Kg

OM 103/16 K

452 cm<sup>3</sup>

#### 97

### **Rear-discharge Garden Tractors**



#### OM 103/22 V

Displacement
Engine make/model
Cutting width
Cutting height
Propulsion
Speed
Turning radius
Turning radius Bag capacity
0
Bag capacity

656 cm <sup>3</sup>
B&S Professional V-Twin series 7220
102 cm
30-90 mm, 7 positions
hydrostatic
from 0 to 8.8 Km/h forward from 0 to 4.5 Km/h reverse
96 cm
320 L
242x105x107 cm
standard/not available
225 Kg

656 cm <sup>3</sup>	
B&S Professional V-Twin series 7220	
102 cm	
30-95 mm, 7 positions	
hydrostatic	
from 0 to 9.0 Km/h forward from 0 to 4.5 Km/h reverse	
40 cm	
320 L	
242x106x116 cm	
optional/not available	
278 Kg	

OM 106/22 H





Displacement Engine make/model Cutting width Cutting height Propulsion Speed Turning radius Bag capacity Overall dimensions Mulching/Side discharge

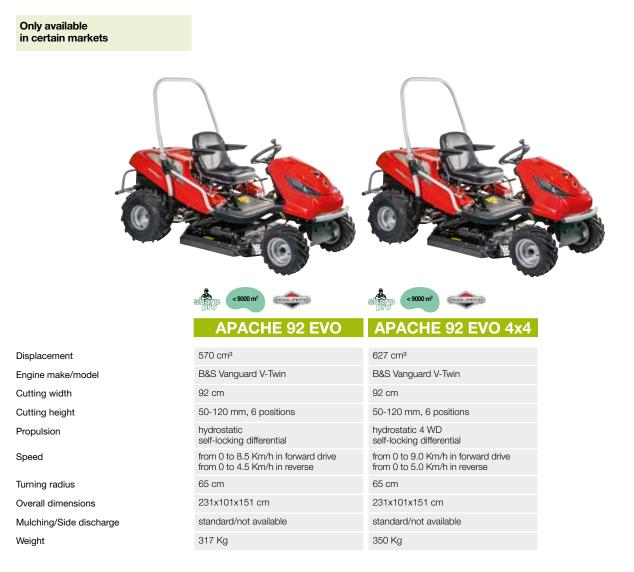
OM 123/22 V
656 cm <sup>3</sup>
B&S Professional V-Twin series 7220
122 cm
30-90 mm, 7 positions
hydrostatic
from 0 to 8.8 Km/h forward from 0 to 4.5 Km/h reverse
90 cm
320 L
242x105x107 cm
standard/not available
231 Kg

Weight




#### **Professional all-terrain Garden Tractors**

Rugged and reliable, professional all-terrain garden tractors are suitable for managing large size surface areas of up to 9,000 m<sup>2</sup>. These machines are designed for clearing and tidying overgrown areas with thick vegetation and on uneven and sloping ground where pick-up is not required. These garden tractors are equipped with various devices to facilitate the work of the operator, such as the hydrostatic transmission controlled by a single pedal for travel direction and speed, the self-locking differential and the cutter drive electromagnetic clutch.



#### **Accessories for Garden Tractors**



A T MARKED

#### Mulching kit

This kit serves to shred grass cuttings into very fine particles and distribute them around the base of the grass stems, leaving a perfectly clean lawn and ensuring a clean and uniform cut.

perfectly clean lawn and ensuring	a clean and uniform cut.															
		68130438	•													
		68132062		0												
		68050016			•											
		68050017				•										
		68050003					•									
		68120005A														
	Mulching kit	68120025						0								
	Mulching Kit	68050012								•						
		68050013									•					
		68040001										•				
		68050019											•			
		68120018												•		
		68050020													•	
		68050021														•
o discharge the grass cuttings or		68130404	0	0												
o discharge the grass cuttings of	nto the lawn surface when t			-												
- Carl		68050006					0									
		68120003						0								
	Rear deflector	68050011								0	0	0				
		68050022											0	0		
		68050023													0	0
	Side deflector	68130591	•													
	Side discharge conversion kit	68132044A		0												
Electrical grass catcher empty	ving kit			_												
Â	Electrical grass	68050014								0	0	•				
	catcher emptying kit	00000014														
Steering wheel knob ncreases ergonomic comfort whil ust one hand.	le driving the tractor or emp	otying the grass c	atche	r, al	lowi	ng th	ne c	oper	ato	r to	ste	ər tl	ne v	ehic	le v	/ith
0	Steering wheel knob	68130600	0													
Battery charger To keep the battery in good worki	ng order during periods of a	disuse, ensuring t	he op	otim	um	char	ge	leve	l an	ıd Ic	onge	er lif	etim	ıe.		

Battery charger	68130481 •	•	•	•	•	0	0	•	•	•	•	•	•	•	0
-----------------	------------	---	---	---	---	---	---	---	---	---	---	---	---	---	---



enternal and and spare par

## **Accessories for Garden Tractors**

		Part number	Machines														
			MISTRAL 72/13 H	<b>MISTRAL 72/12,5 K H</b>	98 L	108 L	84	92	106	95	105	125	93	103/16 K - 103/21	103/22 V	123	APACHE EVO 4x2 – 4x4
<b>Towing kit</b> Makes it possible to tow a small trailer.																	
		68130458 68050004	•	0	0	0											
	Towing kit	68050005 68120007 68050024					0						0	0			0
-		68050025													0	0	
Snow blade Extremely robust metallic blades, ideal f	or clearing snow from	n steps and pedes	trian	ac	cess	3 W8	ays.										
1	Snow blade with rubber edge	68120009A 68120026						0	0								0
	Snow blades complete with coupling flange	68050015								0	0	0					
CH III	Snow blade	68120031 68120015							0								0
	connection lange	68120027 68050008						0		0	0	0					
Snow chains	120 cm snow blade	68050027													0	0	
For enhanced grip and traction when w	orking on snow-cove	ered terrain. Easy fi	tting	and	d rei	mo١	val.										
	Snow chains for 20 x 10-8 wheels Snow chains for	68120014							0	0							
	23 x 10.50-12 wheels Snow chains for 18 x 8.50-8 wheels	68050009 68050026									0	0			0	0	
Bumper kit Fitted to the front of the machine for gre		on.												1			
	Bumper kit	68050018								0	0	0					
<b>Trailer</b> Lightweight and durable, ideal for transport bar. Dimensions: 72 x 103 x 28 cm. Ma	porting grass cuttings x load capacity appr	s, green waste or c ox. 230 Kg.	other	ma	iteria	al. C	Deta	icha	ble	stee	el fra	ame	wit	h re	info	rceo	ł
1.0	Trailer	68130005A	0	0	0	0	0	0	0	0	0	0	0	0	0	0	0
Lawn roller Lawn roller, perfect for soil compaction	after sowing.																
	Lawn roller	68050010	0	0	0	0	0	0	0	0	0	0	0	0	0	0	0

<sup>•</sup> standard equipment o compatible tools





## **Treatments and irrigation**

#### Water Pumps



**Backpack Mistblowers** 



**DISINFESTING PLANTS, VINEYARDS, ORCHARDS** 

**IRRIGATING PLANTS, VINEYARDS, ORCHARDS** 

**Backpack Sprayers** 



SPRAYING PLANTS, VINEYARDS, ORCHARDS

103

## Oleo-Mac water pumps: readily accessible water power to irrigate the soil.

## **Technology and comfort**

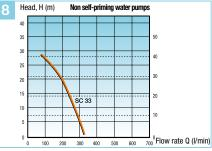
The complete range of **Oleo-Mac** water pumps complies both with the needs of home users and with those of professionals, for use in agriculture and on building sites. Lightweight and practical but simultaneously rugged and exceptionally reliable through time, these units are designed for the irrigation of plants, vineyards and allotments or for emptying duties. **Oleo-Mac** water pumps feature a high suction head to flow rate ratio for the utmost flexibility in all working conditions and optimal efficiency, also when located at a distance from water sources.



700 Flow rate Q (I/min)







1 The high flow rate and extended work cycle allow these pumps to offer top-quality, non-stop performance.

2 Thanks to its plastic body (**WP 300**), the machine is extremely light.

**3** Tough tubular steel frame facilitating transport of the machine and affording protection from accidental impact (**SA 30 TLA**).

4 Tough aluminium pump casing ensures maximum long-term durability (SA 30 TLA, SC 33).

**5** Steel crankshaft and piston with 2 rings guarantee prolonged service life.

**6** Generous capacity fuel tanks allowing long hours operation between refuelling stops.

**7** Self-priming water pumps:

**Oleo-Mac** models are characterised by an excellent Head/Flow Rate ratio.

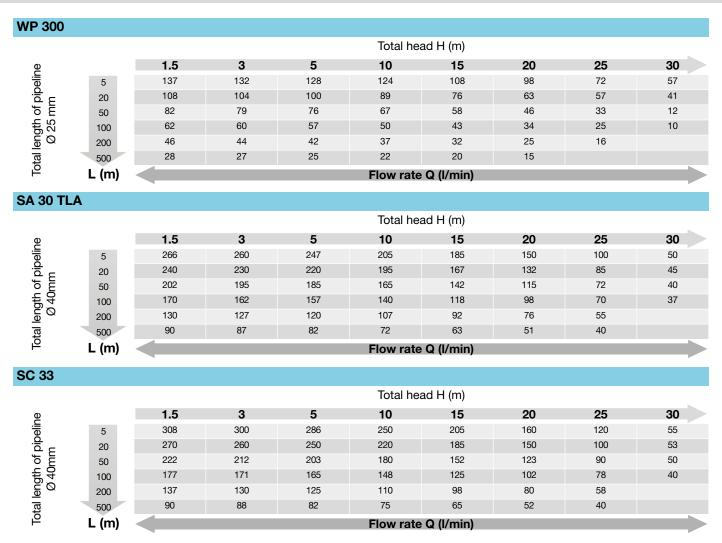
8 Non self-priming water pumps:

**Oleo-Mac** models are characterised by an excellent Head/Flow Rate ratio.



## Water Pumps

#### **Guide to selection**



#### **Proper maintenance**

#### Routine maintenance of self-priming/non self-priming water pumps

- After every 10 hours operation, clean the air filter (metal strainer version) with petrol, dry off and refit; for versions with foam or cloth air filter, shake the element out thoroughly and blow clean with compressed air. Replace if damaged.
- Periodically, check the condition of the fuel filter; on versions with float-type carburettor, the filter is located on the carburettor fuel line fitting and should be cleaned with petrol. For versions with diaphragm carburettor, replace the filter if dirty.
- Clean the spark plug periodically and check the electrode gap (0.5 mm); on 4-stroke versions, check the level of the oil after every 10 hours operation and renew after 50 hours.

#### **Major servicing**

- Every 300 hours, check the **suction/discharge** balance.
- At least once a year, inspect the **diaphragms** of the high-pressure pump and **replace** if necessary.
- **Renew the oil** and check the **tightness of the bolts** securing the pump assembly.

#### Self-priming Water Pumps

Self-priming water pumps are ideal for irrigation of gardens and small crop cultivation areas. Compact, extremely lightweight and reliable, these machines provide running time of one hour with a full tank. Model **WP 300** features significantly reduced noise levels and vibration thanks to the new engine configuration, with its lower speed operating setting. Model **SA 30 TLA** is designed to offer even greater resistance for intensive and prolonged use, with forged steel crankshaft and connecting rod.



#### Not self-priming Water Pumps

The non self-priming water pump is the optimal solution for handling high liquid flow rates, thanks also to its long operating time. This unit is equipped with a practical carry handle for easy transport and a solid tubular steel frame to protect it from accidental impact. The **SC 33** non self-priming water pump is designed to provide lasting operation with reduced wear, thanks to the rugged pump body in aluminium and the ceramic mechanical seals.



#### Power

Displacement	
Max. flow rate/Max. head	
Suction Ø/Delivery Ø/Suction head	
Pump type	
Fuel tank capacity	
Sound pressure/power level	
Total dry weight	



### **Accessories for Water Pumps**

Part number	ſ	Machines	5
	SA 30 TLA	8	
	30	WP 300	SC 33
	SA	≥	S

#### Fittings and water filler kit


Kit of reducer fittings complete with seals to ensure perfect watertightness and high performance. Allow easy connection between pump and the most commonly available rubber hoses.

pump and the most commonly available rubber noses.					
	1" fittings kit	34000002R	•	•	
	Water filter with 1" fitting	34000001R	•	•	
	Spiral hose Ø 1" length 4 m	340000031		0	
	1" 1/2 fittings kit	341000016A	•		•
	Water filter with 1" 1/2 fitting	341000017	•		
00	Optional curved fitting kit with 1" 1/2 to 1" reduction	341000102	•		
	Water filter with 1" 1/2 fitting and foot valve	332000010R			•

# Easy to handle, versatile and smart: high performance for your groundcare requirements.

## **Technology and comfort**

The backpack mistblowers are a paradigm of ergonomics and efficiency, combining top performance and operator comfort. The controls located on the handle are perfectly accessible, the tanks are generously sized, and the aluminium fan is safe and efficient. The petrol engine guarantees reliability and a long working life, while the adjustable jet allows the machine to be adapted to suit the type of treatment to be performed and the type of vegetation involved.



1 The opening angle of the jet can be adjusted rapidly and conveniently without having to stop working, enabling treatment to be customised according to each individual type of vegetation.

**2** Accessing the filter is extremely easy, and does not require the use of tools, for easier maintenance.

**3** The controls are readily accessible and the handle can be easily adjusted in accordance with the crops to be treated, also with a forward angle for the optimal wrist position when spraying with the tube positioned vertically.

**4** Machine equipped with optional booster pump to increase the liquid throw for better results on taller vegetation (**MB 800**).

**5** The optional ULV kit allows optimal atomisation of the sprayed liquid to ensure targeted treatment, eliminating overspray and wastage of product.

6 The booster pump for the **MB 900** mistblower maintains constant mixing of the solution of liquids in the tank and is available also in a boost and fill version to fill the tank without having to remove the backpack.

7 Maximum user comfort thanks to the ergonomic harness and vibration-damping system of the frame. Fastening the shoulder straps directly the tank on model **MB 900** has made it possible to lower the mistblower's centre of mass, thus minimising oscillation during movements.

**8** Easy-to-install powder kit affords numerous options for selection of the quantity delivered.



#### **Backpack Mistblowers**



#### **Guide to selection**

DISINFESTING PLANTS, VINEYARDS, ORCHARDS

Backpack Mistblowers

COUNTRYSIDE

MB 80 / MB 800 MB 90 / MB 900

URBAN

- Periodically, inspect the air filter, and replace if damaged; inspect the fuel filter, and replace if dirty.
- Check the **spark plug** periodically and check the **electrode gap** (0.5 mm).
- Clean the **fan cowl** periodically, freeing the grill of dirt and debris.
- Clean the cylinder fins periodically, removing dirt and debris with a brush and compressed air.
- Remove the **flame-trap mesh** from the exhaust silencer once a week, and clean off carbon deposits.
- Inspect the liquids filter, wash in clean detergent and dry off; clean the ULV filter by blowing compressed air through the six orifices.
- When using a mistblower to deliver notably aggressive chemicals, check and/or replace the **seals**.
- Clean the equipment thoroughly after each treatment.

#### **Backpack Mistblowers**

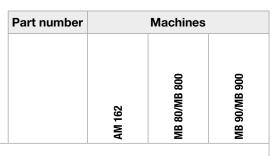
For treatment and pest control of crops, small plantations and nurseries. These machines can deliver liquids (such as fungicides and pesticides) or powders. The mistblowers have an ergonomic harness and frame mounted on a vibration-damping system for the maximum user comfort; specifically, on model **MB 90** / **MB 900** the shoulder straps are fastened directly to the tank, thus lowering the mistblower's centre of mass and minimising oscillation of the machine during movements.



- Power Displacement Max. air flow Air speed Liquid delivery rate Liquid tank capacity Sound pressure/power level Lh/rh vibration level
- Weight



#### **Accessories for backpack Mistblowers**



#### **Dusting kit**

Conversion kit for treatment based on microgranule chemical powder. Rather than entering into contact with the fan, the powder/ granules are conveyed directly into the blower tube.

	365200114		0	
Dusting kit	56022014	0		
	56062004			0

#### Diffusers kit

Allow the operator to direct or reduce the intensity of the liquid jet in accordance with application directions of the treatment liquids.

Double jet kit	365100062A	0	
Kit containing 3 diffusers	56062003		0

#### ULV kit

Provides optimal atomization of the sprayed liquid to ensure targeted treatment eliminating overspray and wastage of product. For model **AM 162** we recommend use in combination with the booster pump kit, code **365200273R**.

	- ULV kit	365200203A	•	0	
and the second		56062005			0

#### **Booster pump**

The booster pump keeps the solution of liquids in the tank thoroughly mixed, increasing and stabilizing the delivery flow rate of the product. The booster and filler version allows the tank to be filled without obliging the operator to take off the backpack.

I.	Booster pump kit	365200273CR	•	0			
)	Booster pump kit	56062001			0		
C.≱.∮	Booster and filler pump kit	56062002			0		
Kit for conversion of mistblower to blower Kit for easy conversion of backpack mistblower							
0 4 /. w	Conversion kit from mistblower to blower	56020129	0				
Extension tubes kit Extension tubes make it possible to change the blower tube terminal angle to adapt the jet for different treatment types.							
Extension tubes kit Extension tubes make it possible to change th	e blower tube terminal angle to adap	t the jet for diffe	rent treatme	ent types.			

# Practical and powerful: the backpack sprayers that know no limits.

#### **Technology and comfort**

Ideal for targeted and selective treatments without wastage of effort or chemicals, **Oleo-Mac** backpack sprayers offer the facility to adjust jet pressure and atomisation fineness by means of two practical knobs. The sprayers are very easy to start, thanks to the Primer and Lift Starter devices. They can also be equipped with multijet lances having from 1 to 5 holes, for differentiated treatments on large size crops or in situations in which different levels of pressurisation and atomisation are required. The 670 mm extension is invaluable for targeted treatments in hard-to-reach positions. More than one extension can be used at the same time.





#### **Backpack Sprayers**



#### **Guide to selection**

		HOME	COUNTRYSIDE	URBAN
SPRAYING PLANTS, VINEYARDS, ORCHARDS	Backpack Sprayers		SP 126	

- Inspect the **air filter**, and replace if clogged or damaged.
- Check the condition of the **fuel filter** periodically; if soiled excessively, discard and fit a replacement.
- Clean the **cylinder fins** periodically, removing dirt and debris with a brush and compressed air.
- Periodically, clean the **spark plug** and check the **electrode gap** (0.5 mm).

#### **Backpack Sprayers**

Long working time thanks to the high capacity tank and low fuel consumption. High mechanical strength also during prolonged operation in difficult conditions, thanks to the brass pump with its exceptional resistance to corrosion and extreme durability.

	SIPTO	
	SP 126	S
Power	1.2 HP - 0.9 kW	
Displacement	25.4 cm <sup>3</sup>	Res Co
Liquid tank capacity	25 L	
Max. delivery rate	8 L/min	AL A
Max. pressure	35 Kg/cm <sup>2</sup>	
Sound pressure/power level	93/101 dB(A)	
Vibration level	< 2.5 m/s <sup>2</sup>	
Weight	9.0 Kg	

#### **Accessories for backpack Sprayers**



	Part number	Machines
		SP 126
ension		
dular 670 mm extension (more than one can be used simultaneously) for tar	aeted treatment in hard-to-reach posit	ions

@	Extension	S0111000R	0
Jets			

Broad choice of jets with from 1 to 5 holes for differentiated treatments on large surface area crops or in situations in which different atomisation levels or pressures are required.

	Complete adjustable 1-hole jet Ø 1.4 mm	S0112000R	0
( G) and	Standard round jet Ø 1.4 mm	S0112002	0
	Optional round jet Ø 1.0 mm	56010021	0
	Optional round jet Ø 0.8 mm	56010022	0

#### **Fixed lances**

Vast range of lances for specific treatment of trees or vegetation that require increased product diffusion (available with 2 to 5 jets).

6	Fixed 2-jet lance with 0.5 mm diameter holes	S0113000	0
6-0	Fixed 3-jet lance with 0.5 mm diameter holes	S0114000	0
<b>6-0</b>	Fixed 4-jet lance with 0.5 mm diameter holes	S0115000	0
6-0-0-0-0-0	Fixed 5-jet lance with 0.5 mm diameter holes	S0116000	0

o compatible tools



# Accessories for backpack Sprayers

		Part number	Machines
			SP 126
Connections			
	Single jet kit with one 0.5 mm diameter hole	56012019	0
	Two-way connection with 0.5 mm diameter jets	56010023A	0
	0.5 mm diameter jet (for 2-way connection)	56010024A	0
Bell attachment for localized weed control deal for localized weed control treatment. Complete wit	h jet and connection.		
	Bell attachment for localized weed control	56010019R	0
<b>6</b>	Standard 0.15 mm diameter jet	56010020	0
<b>Complete spraygun</b> Complete adjustable spraygun with 1.7 mm diameter je of the liquid from diffused to a single powerful high-pr intermediate positions.	et. The handle can be operated progressively recision jet. The adjustable locking ring mak	to provide inter es it possible to	nsive atomization set a variety of
	Complete adjustable spraygun with 1.7 mm diameter jet	56010025	0
		56010025 56010026	0
	diameter jet Standard 1.7 mm diameter jet for complete		
Image: Constraint of a second lance for multiple treat	diameter jet Standard 1.7 mm diameter jet for complete spraygun Optional 1.4 mm diameter jet for complete spraygun	56010026	0
	diameter jet Standard 1.7 mm diameter jet for complete spraygun Optional 1.4 mm diameter jet for complete spraygun	56010026	0
	diameter jet diameter jet Standard 1.7 mm diameter jet for complete spraygun Optional 1.4 mm diameter jet for complete spraygun tments. Double outlet connection	56010026 56010027 \$0124000	0
Fitting for connection of a second lance for multiple treat  Professional handle for lance Professional handle for enhanced comfort and improve	diameter jet diameter jet Standard 1.7 mm diameter jet for complete spraygun Optional 1.4 mm diameter jet for complete spraygun tments. Double outlet connection	56010026 56010027 \$0124000	0
Fitting for connection of a second lance for multiple treat Professional handle for lance Professional handle for enhanced comfort and improve arriving from tank.	diameter jet         diameter jet         Standard 1.7 mm diameter jet for complete spraygun         Optional 1.4 mm diameter jet for complete spraygun         tments.         Double outlet connection         ed treatment precision. Equipped with filter         Professional handle for lance         ray lances. By means of a 2-way connection,	56010026 56010027 S0124000 to remove impu S0130000	C C Urities from liquid





# Preparing the grown



Earth Augers



SOWING AND CULTIVATING

DRILLING THE SOIL

# Rugged and reliable, **Oleo-Mac** rotary tillers prepare the terrain for small and large-scale landscaping projects.

#### **Technology and comfort**

**Oleo-Mac** rotary tillers are rugged and reliable, manoeuvrable and easy to use. Safe and made of materials capable of guaranteeing lasting strength, **Oleo-Mac** rotary tillers are a valid aid for gardeners, smallholders and landscapers working on medium sized plots. For higher levels of comfort, certain models are equipped with handlebars with height adjustment to adapt to the operator's stature, and lateral adjustment for easier working alongside crop rows without having to walk over previously tilled ground. Several accessories can be fitted to the machine, including an adjustable furrower and steel or tyred wheels, making it a multipurpose tool for use in the allotment and in the garden.



**1** The chain guard is reinforced to withstand flying stones and accidental impact.

**2** The front wheel is included for transport purposes, and can be raised when the machine engages the soil.

**3** All models are equipped with the latest generation OHV engines that offer optimal performance and reduced fuel consumption.

**4** External gear selector, ergonomically designed and easily accessible.

**5** The handlebars are fully adjustable: up and down, to adapt to the user's height and build, and sideways (offset), allowing the operator to walk alongside crops without treading on the freshly turned soil. (**MH 175**).

6 Towing hitch (MH 175, MH 198).

7 Oil-bath gear drive for high mechanical strength and reduced maintenance (MH 198).

8 Broad choice of accessories for use of the rotary tiller as a plough, scarifier or rotary brush (depending on the model).



#### **Rotary Tillers**



#### **Guide to selection**

		HOME	COUNTRYSIDE
	Compact Rotary Tillers	MH 130 MH 155 K	
SOWING AND CULTIVATING	Medium power Rotary Tillers	MH 175 RKS MH 198 RKS	

- Change the **engine oil** after every 6 months or 50 hours of use.
- Check the **fuel filter** periodically, replace if damaged or excessively soiled.
- Clean or replace the **air filter** periodically.
- Keep the cooling circuit clean, and clean or replace the spark plug periodically.
- Clean the **cylinder fins** periodically by brushing, or blasting with compressed air.
- Periodically lubricate the **mechanical linkages, control cables and belt tensioner pivot** with oil.
- Check the condition of the blades periodically and sharpen or replace as necessary.
- At least once during every season, **check the tightness of all nuts and bolts**, especially those of the blade rotor.
- Inspect and adjust the tensioner and propulsion control cables.

#### **Compact Rotary Tillers**

Ideal for home users with small allotments and gardens, the **MH 130** compact rotary tiller is designed for seedbed preparation (e.g. for lawns) and for digging furrows for planting flowers, shrubs and vegetables. Thanks to its versatility, this rotary tiller can extend its range of action: equipped with a roller brush can sweep up dust, cutting residues and trash from patios, pavements, covered walkways and steps, with the scarifier accessory the machine can remove moss and weeds from a lawn, while the plough accessory allows it to work the soil to greater depths. Model **MH 155 K** is ideal for home gardeners who need to prepare vegetable patches and flower beds for sowing, this model offers an excellent combination of manoeuvrability and ease of use.

			Accessories for	• MH 130
	NOR HONDA		Scarifier	68602003
	MH 130	MH 155 K	Roller brush	68602002
Engine make/model	Honda GX 25 OHV	Emak K 300 H OHV	Summary.	Samuel.
Displacement	25 cm <sup>3</sup>	80 cm <sup>3</sup>		
Gearbox	1 forward speed	1 forward speed	APPENDING TO	"anticestations"
Rotor	2+2 blades - 30 cm	3+3 blades - 46 cm	Plough	68602004
Handlebars	reversible	with vertical adjustment	4	No.
Transmission	in aluminium	in steel	1 1 1 1 1 1 1 1 1 1 1 1 1 1 1 1 1 1 1	2
Dimensions	125x100x30 cm	115x100x46 cm		*
Weight	14 Kg	27 Kg		

#### **Medium power Rotary Tillers**

Compact and lightweight, medium power rotary tillers are designed for the care and maintenance of allotments, gardens and plots of medium size, and also smaller spaces and around low height plants. Manoeuvrable, lightweight, and easy to use. The handlebars are adjustable to all positions so they can be adapted to match the preferences of any user or working situation; for model **MH 198 RKS** adjustment is achieved with a practical lever on the handlebars.



Engine make/model Displacement Gearbox Rotor Handlebars Dimensions

Weight



#### **Accessories for Rotary Tillers**

		Part number		М	achin	es	
			MH 175 RK	MH 175 RKS	MH 180 RKS	MH 198 RK	MH 198 RKS
Furrowers and ploughs Ideal for deep furrowing of hard and uncultivated t	errain and to prepare the grou	nd for tillage.					
	Adjustable furrowing tool with attachments	68600006			0		
	Adjustable furrower	69209081	1	1		2	2
	Adjustable plough	69209082	1	1		2	2
	Potato digger	69209083	1	1		2	2
Wheels Lateral transpot wheels to easily move the machin	e on hard surfaces in case of	different activities on	the soil				

	Lateral transport wheels Ø 420 mm	68600001			0		
0	Pair of tyred wheels 3.50-6"	69209089				0	0
<b>00</b>	Pair of tyred wheels 3.50-8"	69209114				0	0
<b>8-3</b>	Pair of metal wheels	69209084	0	0			
	Fair of metal wheels	69209116				0	0
	Pair of steel wheels dia. 280x50 mm	L0065000			0		

# Power, manoeuvrability and precision for drilling all types of terrain.

#### **Technology and comfort**

**Oleo-Mac** earth augers are ideal for drilling holes for vines or trees, greenhouse poles, fence uprights and lamp posts. Our models offer high stress resistance under the most extreme conditions and in all working environments.



#### **Guide to selection**

DRILLING THE SOIL

Medium power Earth Augers

MTL 51

HOME

- Clean the air filter every 10 hours of operation; replace the filter if excessively soiled or damaged.
- Check the state of the fuel filter periodically, and replace if necessary.
- To ensure efficient cooling, clean the cylinder fins by brushing, or blasting with compressed air.
- Clean the **spark plug periodically** and check the **electrode gap**.
- After every 100 hours of use, change the grease in the gear case.
- Inspect the bit regularly for signs of wear and damage.
- Check the flight and the pilot tip, sharpening or replacing as necessary.





#### **Medium power Earth Augers**

Power Displacement Reduction ratio Bit diameter

Sound pressure/power level Lh/rh vibration level Weight without bit

A medium-power earth auger is ideal for small drilling operations on rural terrain, such as for planting vines or trees, or for drilling holes for greenhouse poles or fence uprights. In this case the job can be done by just one operator. Model **MTL 51** is particularly safe and comfortable: all the controls are combined on the ergonomic handgrip, including a safety lever to protect against uncontrolled acceleration.

teresteen	
MTL 51	
2.1 HP - 1.6 kW	
50.2 cm <sup>3</sup>	
40 : 1	
8-10-15-20 cm	
100/108 dB(A)	
13.5/13.5 m/s <sup>2</sup>	
9.1 Kg	



#### **Accessories for Earth Augers**



		Part number	Mac	hines
			MTL 51	MTL 85 R
	s (double flutes ensure more efficient penetration an o ensure top performance and excellent resistance		narge of ear	th). Equippe
	Single flute bit ø 8x100 cm	375100028A	0	0
-	Single flute bit ø 10x100 cm	375100029A	0	0
4444	Single flute bit ø 15x100 cm	375100030A	0	0
	Single flute bit ø 20x100 cm	375100031A	0	0
NI A A .	Single flute bit ø 25x85 cm (*)	53030061		0
	Single flute bit ø 30x85 cm (*)	53030062		0
	Double flute bit ø 25x100 cm	028200297		0
	Double flute bit ø 30x100 cm	028200298		0
	Double flute bit ø 40x100 cm	028200306		0
	Double flute bit ø 50x100 cm	028200253		0
xtensions o obtain greater drilling depth.				
Constant of the second s	60 cm extension for single flute bit ø 25-30-35 cm	028200287		0
	38 cm extension for double flute bits	028200289		0
(manufacture)	30 cm extension with cotter pin	375100115	0	
et al a a a a a a a a a a a a a a a a a a	Connection adapter + plugs	028200354		0

\* does not require connection adapter + plug kit, product number 028200354 o compatible tools





# Cleaning

**Blowers and Vacuum Cleaners** 



**High-pressure Washers** 



#### BLOWING AND COLLECTING LEAVES

#### **BLOWING OLIVES, HAZELNUTS**

WASHING THE CAR, WASHING THE OUTSIDE FLOORING

Air to keep your outdoor spaces clean, from the garden to the drive: a solution for home users and professionals alike.


#### **Technology and comfort**

Silent, lightweight and easy to use, **Oleo-Mac** blowers and vacuum cleaners are valid, reliable work companions. Powerful and efficient tools designed to clear leaves, olives, hazelnuts and small debris from any surface: in private settings, to clear small areas (handheld blowers), and for professional use on farmland and in large urban spaces (backpack blowers).





#### **Blowers and Vacuum Cleaners**



#### **Guide to selection**

		HOME	COUNTRYSIDE	WOODLAND	URBAN
BLOWING AND COLLECTING	Battery-powered Blowers	BVi 60			
LEAVES	Handheld Blowers and Vacuum Cleaners	BV 300			
BLOWING OLIVES, HAZELNUTS	Backpack Blowers			BV 162 BV 900 / BV 901	

- After every 10 hours operation, clean the **air filter** by shaking out thoroughly; replace if damaged or worn.
- Check the condition of the **fuel filter** periodically; if soiled excessively, discard and fit a replacement.
- Clean **the cylinder fins** regularly, using a brush or compressed air.
- Periodically, clean the **spark plug and check the electrode gap** (0.5 mm).
- Check the condition of the exhaust silencer; in the case of the 62 cm<sup>3</sup> version, remove the flame-trap mesh from the silencer after every 30/40 hours operation and clean off carbon deposits.

#### **Battery-powered Blowers**

With the leaf blower having become an essential piece of equipment for clearing work in the yard and garden, the BVi 60 is the most modern and practical version thanks to its battery operation, ideal power output for various duties, and air velocity control.

	BVi 60
Motor type Brushl	less
Voltage 40V	
Operating batteries Bi 2,5	i OM / Bi 5,0 OM
Maximum motor power 620 W	V
Max outlet air velocity 40 m/s	's
Adjustable air velocity yes, sp	pecific command (roller)
Sound pressure/power level 81/94.	1.1 dB(A)
Vibration level < 2.5 r	m/s <sup>2</sup>
Running time, maximum speed 15' (2.	.5 Ah) / 30' (5.0 Ah)
Running time, minimum speed 40' (2.	.5 Ah) / 90' (5.0 Ah)
Weight without battery 3.3 Kg	g
Charging time 110' (2	2.5 Ah) / 220' (5.0 Ah)

#### Handheld Blowers and Vacuum Cleaners

Ideal to clear the garden of leaves and other small debris or grass cuttings, the handheld blower is designed to get the job done quickly and efficiently. Model BV 300 combines high performance with silent operation, so it can be used in built-up residential areas. This model also features very low vibration levels, thanks to the rubber-clad handle and VibCut professional antivibration system, to ensure the maximum operator comfort at all times. With the dedicated conversion kit, which is available to order, the appliance can be converted into a handy vacuum cleaner with a 36 litre collection bag to create a practical tool for the removal of leaves, grass cuttings or light debris.

	Vib Cut
	BV 300
Power	1.3 HP - 1.0 kW
Displacement	30.5 cm <sup>3</sup>
Max air volume	12.0 m³/min - 720 m³/h
Max air speed	70 m/sec
Collection bag capacity	36 L
Sound pressure/power level	88.5/99 dB(A)
Vibration level	3.5 m/s <sup>2</sup>
Dry weight, without blower tube	4.5 Kg





#### **Backpack Blowers**

Backpack blowers are designed to operate readily and accurately, ensuring superior performance levels while optimising job completion times. Models **BV 162**, **BV 900** and **BV 901** are designed for use in rural areas for clearing spaces such as farmyards and forecourts, and in the city, for clearing parks, stadiums, flowerbeds and roads. They are also ideal for moving and compacting fruit and other produce as it falls from the tree. Low weight plus high air velocity and air delivery volume mean these tools can guarantee practicality, power and high performance.



#### **Accessories for Blowers and Vacuum Cleaners**



		Part number	Mac	hines
			BV 300	BV 162
Harnesses Single harness for hand-held blower.				,
	Single harness with double snap hook	61140011R	0	
Blower tube Optional tube with duckbill end section	n: enhances directionality and effecti	veness of the air	jet.	
	Tube with duckbill end section.	56552002A	0	
Conversion kit from blower to vacu Kit allowing simple conversion of hand		cleaner.		,
200	Conversion kit from blower to vacuum	56552001A	0	
<b>Conversion kit from blower to mist</b> Kit allowing simple conversion of back		wer for spraying	fungicides.	
	Conversion kit from blower to mistblower	56020119C		0

# Cleaning anywhere, in all conditions: cleanliness and hygiene take centre stage with **Oleo-Mac** high-pressure washers.

#### **Technology and comfort**

Combining the power of water and pressure produces amazing results. **Oleo-Mac** high-pressure washers are technologically advanced machines designed to clean and sanitise all types of surfaces. While the cold water high-pressure washers are perfect for cleaning duties around the home, the hot-water models are more suitable for use in industrial surroundings or for cleaning very large areas, including courtyards and covered walkways.





#### **High-pressure Washers**



#### **Guide selection**

		HOME	COUNTRYSIDE	URBAN
WASHING THE CAR, WASHING THE OUTSIDE FLOORING	Cold water High-pressure Washers	PW 136 C / PW 175 C /	/ PW 125 C / PW 145 C / PW 190 C 200 C	
	Hot water High-pressure Washers		PW 300 HC	

- Check the **power cable, high pressure hose, fittings and lance hose.**
- Periodically check the **level of oil in the pump**, and change the oil when necessary.
- Clean the water inlet filter periodically.
- Clean the **jet nozzle** periodically, using the special pin provided.
- Check the **inlet and outlet valves** of the pump.
- Check the pump control valve.
- Check the **tightness of the pump screws**.
- Inspect the safety devices.

#### **Cold water High-pressure Washers**

The range of cold water high-pressure washers meets the needs of home users engaged in either occasional or intensive cleaning activities. These machines are designed to assist with cleaning of areas outside the home, in the garden, and of objects and vehicles. Packed with features for different types of use, these machines incorporate several devices aimed at maximising user comfort such as the large wheels for ease of transport and the generously sized recesses for stowing accessories and the power cable.





PW 115 C

125 bar

360 L/h

aluminium

hose reel

fixed brush

140 bar

410 L/h

aluminium

(Securfix)

hose reel

fixed brush

foaming lance

2.0 kW (230 V/50 Hz)

gun with protection

8 m thermoplastic hose

lance with adjustable nozzle head

1.75 kW (230 V/50 Hz)

gun with protection

rotary nozzle head

8 m, thermoplastic

detergent nozzle head

built-in detergent tank

lance with nozzle head fitting adjustable nozzle head

150 bar

500 L/h

2.35 kW (230 V/50 Hz)

aluminium

gun with protection lance with nozzle head fitting adjustable nozzle head rotary nozzle head detergent nozzle head hose reel 8 m, thermoplastic integral detergent tank fixed brush





#### **PW 145 C**

150 bar

480 L/h

2.3 kW (230 V/50 Hz)

brass

gun with protection lance with adjustable nozzle head (Securfix) foaming lance hose reel 8 m thermoplastic hose fixed brush

Pressure Flow rate Rated power Pump Standard equipment



#### Pressure Flow rate Rated power Pump Standard equipment



#### **Cold water High-pressure Washers**

PW 175 C	PW 190 C	PWX 200 C
150 bar	160 bar	200 bar
510 L/h	600 L/h	720 L/h
2.4 kW (230 V/50 Hz)	2.9 kW (230 V/50 Hz)	-
-	-	6 HP
brass	brass	brass, self-priming with control valve
gun with protection angled lance with adjustable nozzle 8 m rubber hose built-in detergent tank	gun with protection angled lance with adjustable nozzle angled lance with swivel nozzle hose reel 12 m rubber hose built-in detergent tank fixed brush	gun with protection lance with detergent head 8 m rubber hose

#### Hot water High-pressure Washers

High-pressure washer model **PW 300 HC** is an indispensable aid for cleaning activities on large size surfaces, such as courtyards and covered walkways. In industrial surroundings this machine is ideal for cleaning large areas of flooring and for all situations calling for the cleaning and sanitizing power of hot water.



Pressure
Flow Rate
Engine power
Pump
Hot water temperature
Standard equipment

Pressure Flow rate Rated power Rated power Pump

Standard equipment

# Accessories for High-pressure Washers



		Part number				N	lac	hine	es	1		
			PW 110 C	PW 115 C	PW 121 C	PW 125 C	PW 136 C	PW 145 C	PW 175 C	PW 190 C	PWX 200 C	
Gun Gun with protection.				1	1	1	1	1	1	1		
		68500027	•									
		68500059		•		•						
	Gun	68500028			•		•	•				
		68500029							•	•		
		68500030									•	
Lance with nozzle head fitting		68500031										
Lance designed to accept adjustable or rotating	nozzle heads.											_
	Lance with nozzle head											
	fitting	68500061		•		•						
<b>Coaming lance</b> .ance with integral detergent dispenser for more	e efficient washing.											
		68500063		•		•						[
		68500048	•									
	Foaming lance	68500049			•		•	•	0	0		
		68500050 68500051									0	
This tool is specially designed for washing floors	and surfaces on which proje	68500014A 68500004A	avoi		0		0	0	0	0		
Rotojet lance		68500070		0		0						
ncreases effectiveness thanks to the pressure-g	enerated turbine effect.							1				
		68500045	•									
	Rotojet lance	68500046 68500047							0	•	0	
		68500013A								•	Ŭ	
Lance with adjustable nozzle		COCOUTOR										
Allows the force of the water jet to be adjusted to	o match requirements.	68500032	•									Γ
		68500033			•		•	•				
									•			
	Lance with adjustable	68500036										
	Lance with adjustable nozzle	68500036 68500037								•		
	-									•	•	
Sandhlast lance	-	68500037								•	•	
	nozzle	68500037 68500038 68500039	ted	dep	ositi	S.				•	•	
Sandblast lance Highly practical and easy to use, the sandblast la	nozzle	68500037 68500038 68500039	ted	dep	ositi	s.	0	0	0	•	•	
	nozzle	68500037 68500038 68500039	ted	dep		S.	0	0	0		•	



eriginal accessories space parts

# Accessories for High-pressure Washers

	_	Part number			Machines							
			PW 110 C	PW 115 C	PW 121 C	PW 125 C	PW 136 C	PW 145 C	PW 175 C	PW 190 C	PWX 200 C	
Adjustable nozzle head Allows the force of the water jet to be adjusted to	match requirements						_	_				
		68500069		•								
		68500040			•							
	Adjustable nozzle head	68500068				•						
		68500058					•					
Rotary nozzle head		68500042						•				
Increases effectiveness thanks to the pressure-ge	enerated turbine effect.											
		68500062		•		•						
	Rotary nozzle head	68500043			0		٠					
		68500044						•				
<b>Brush</b> Driven by the pressure of the water jet. Made of r	natural bristles, the brushes are	e designed for cle	anino	g de	elica	te s	urfa	ces				
		68500065		0		0						
	Rotary brush	68500002A			0		0	0	0	0		l
	Professional rotary brush	68500010A									0	l
	Fixed brush	68500064		•		•						
		68500003A			0		•	•	0	•	0	
High-pressure hose Flexible and strong, this hose connects the unit to	o the gun with protection											
		68500018	•									ſ
		68500019			•							ŀ
		68500020					•	•				ŀ
	High-pressure hose	68500023							•			l
		68500024								•		ľ
		68500025									•	l
		68500026										ĺ
Extension hose												
A pressure hose for the maximum range of action	6 m extension hose	68500067		0		0						1
	o m extension nose	68500060		•		•						ł
		68500012A		•	0		0	0	0			ŀ
	8 m extension hose	68500006A			-		-	-	-		0	l
		68500052								0		l
Drain clearing attachment												
Unblocks drains and pipelines rapidly.												_
	10 m drain clearing attachment	68500066		0		0						
	15 m drain clearing attachment	68500005A			0		0	0	0	0		l
	25 m drain clearing attachment	68500011A							0	0		
Nozzle for drain clearing attachment Compatible with specific models based on flow r	ate in litres.											
<b></b>	Drain clearing nozzle (6-9 L/min)	68500056			0		0	0	0	0		
🖤 🐃 🝈 🚛	Drain clearing nozzle (10-15 L/min)	68500057							0	0		ŀ
Water filter kit Water filter for protecting the pump and nozzles f	from impurities in the water											
	-	605000104	0		0		0	0	0	0	0	
× 20	Water filter kit	68500016A	0		0		0	0	0	0	0	






# Transporting



# The maximum loading performance and exceptional stability: **Oleo-Mac** transporters fear no rivals.

#### **Technology and comfort**

Ideal for use in building construction and agriculture, **Oleo-Mac** transporters are designed to carry bulky and heavy loads, also over steep and uneven terrain. Designed in compliance with the highest quality standards, these machines offer optimum performance in terms of load capacity, reliability through time, and safety. The load capacity ranges from 450 to 550 kg, allowing these machines to be used in rural surroundings, in the garden and around the farm or on building sites.



1 Equipped with power take-off for attachment of accessories (CR 450, CR 560).

**2** Telescoping flat body optimises transport operations, even with bulky loads.

- **3** Tipping angle of up to 50°.
- **4** Wide crawler tracks ensure solid grip on any type of terrain.
- **5** Tight turning radius for ease of manoeuvre on building sites or in greenhouses and vineyards.
- **6** Rugged undercarriage with track tensioner sprocket, perfectly balanced for correct weight distribution and excellent grip on all types of terrain.
- 7 Rear metal guard to maximize operator safety.

8 Rugged steel chassis. A low centre of gravity provides optimal stability during the job, also when working on steep gradients. The high position of the engine and transmission facilitates maintenance tasks.



#### **Transporters**



#### **Guide to selection**

		HOME	COUNTRYSIDE	WOODLAND
TRANSPORTING LOADS,	Compact Transporters	CR 340 H CR 340 K		
WOOD, SOIL	Professional Transporters			450 560

- Check the **oil level** regularly and change the oil whenever necessary.
- Inspect and clean the **air filter** periodically, replacing as necessary.
- Keep the **cooling circuit** clean, and clean or replace the **spark plug**.
- Change **the transmission** oil after the first 50 hours of use and then after every 100 hours of use.
- Inspect and clean the **brake assembly** periodically.
- Adjust the side-mounted halfshaft release and brake levers.
- Check the **track tension adjustment** periodically.

#### **Compact Transporters**

Compact and manoeuvrable, small transporters facilitate the transport of materials of various types, from firewood to fruit. Thanks to their features, these machines are perfect for use in rural areas for transporting loads in confined spaces and on sloping terrain. Their tight turning radius (700 mm), not only makes the transporters easier to manoeuvre, it also helps protect the surrounding vegetation during transit of the machine.

Only available in certain markets		
	Homa Honda	
	CR 340 H	CR 340 K
Displacement	160 cm <sup>3</sup>	166 cm <sup>3</sup>
Engine make/model	Honda GCV 160 OHC	Emak K 655 OHV
Gearbox	2 + 2	2 + 2
Speed	1 <sup>st</sup> : 1.60 - 2 <sup>nd</sup> : 3.60 1 <sup>st</sup> Rev: 1.40 - 2 <sup>nd</sup> Rev: 3.40	1 <sup>st</sup> : 1.60 - 2 <sup>nd</sup> : 3.60 1 <sup>st</sup> Rev: 1.40 - 2 <sup>nd</sup> Rev: 3.40
Lift/dump	manual	manual
Minimum turning radius	700 mm	700 mm
Dump angle	45°	45°
Loading deck/Payload	telescoping / 350 Kg	telescoping / 350 Kg
Body length	93 - 106 cm	93 - 106 cm
Body width	52 - 90 cm	52 - 90 cm
Overall dimensions	153x60x90 cm	153x60x90 cm
Weight	140 Kg	140 Kg
	*version available with B&S DOV 750 engine wh	nile stocks last.

#### **Professional Transporters**

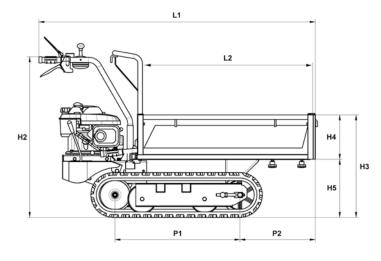
The professional transporters are designed in compliance with stringent quality standards to provide elevated performance in terms of load capacity and the maximum reliability through time. These machines are ideal for easy manoeuvring around building sites or in greenhouses and vineyards. Thanks to the wide tracks on these machines, the operator can travel in safety also on the steepest slopes, with perfect grip of the machine on all types of terrain.

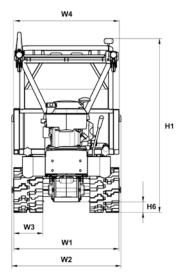
with peneor grip of the machine of		
Only available in certain markets		
	CR 450	CR 560
Displacement	163 cm <sup>3</sup>	163 cm <sup>3</sup>
Engine make/model	Honda GX 160 OHV	Honda GX 160 OHV
Gearbox	3 + 1R	4 + 2R
Speed	1 <sup>st</sup> : 1.88 - 2 <sup>nd</sup> : 4.13 - 3 <sup>rd</sup> : 7.00 Rev: 1.86	1 <sup>st</sup> : 1.88 - 2 <sup>nd</sup> : 3.16 - 3 <sup>rd</sup> : 4.13 - 4 <sup>th</sup> : 7.00 - 1 <sup>st</sup> Rev: 1.86 - 2 <sup>nd</sup> Rev: 3.13
Lift/dump	manual	manual
Minimum turning radius	700 mm	700 mm
Dump angle	50°	50°
Loading deck/Payload	telescoping / 450 Kg	telescoping / 550 Kg
Body length	93 - 106 cm	100 - 118 cm
Body width	56 - 94 cm	65 - 110 cm
Overall dimensions	167x65x102 cm	175x73x102 cm
Weight	180 Kg	200 Kg

#### **Dimensions / Accessories for Transporters**









#### Transporters dimensions (in mm)

	CR 340 H CR 340 K	CR 450	CR 560
L1	1.530-1.665	1.670	1.745
L2	925-1.060	925-1.060	1.000-1.180
H1	965	1.020	1.020
H2	885	900	900
H3	570	590	590
H4	240	240	240
H5	330	339	339
H6	65	70	70
W1	590	620	620
W2	603-983	643	733
W3	170	-	-
W4	520-900	560-940	650-1.100
P1	690	785	785
P2	415-550	330	405

		Part number		Mach	nines	
			. CR 270	CR 340	CR 450	CR 560
High sides kit Conversion kit used to increase the height of	the sides, facilitating the transportation	of bulkier loads	5.			
		68722010	0	0		
	High sides kit	68722003			0	
· I		68722004				0

# Working calmly and efficiently: the peace of mind that comes from safety.



# **Protective Clothing**

N-X

-----

#### Size guide

size in the table.

INTERNATIONAL		XS		S		м		1		XL		KL	3XL	
INTERNATIONAL			•	<b>,</b>	-		-							
ITALY	38	40	42	44	46	48	50	52	54	56	58	60	62	64
FRANCE	34	36	38	40	42	44	46	48	50	52	54	56	58	60
GERMANY	42	44	46	48	50	52	54	56	58	60	62	64	66	68
SPAIN	34	36	38	40	42	44	46	48	50	52	54	56	58	60
U.K.	24	26	28	30	32	34	36	38	40	42	44	46	48	50
U.S.A.	24	26	28	30	32	34	36	38	40	42	44	46	48	50

Lengths in centimetres for each size (chain-resistant jackets and trousers)

INTERNAT	IONAL		XS	S	М	L	XL	XXL	3XL
S		1	84-88	95-96	100-104	108-112	116-120	124-128	132-136
		4	152-168	156-174	164-182	174-190	180-196	184-200	188-204
2 4	Æ	2	68-72	76-80	84-88	92-96	100-104	108-112	116-120
3		3	78	80	82	84	86	86	86
°L		4	152/168	156/172 160/174	164/178 170/182	174/186 178/190	180/192 182/196	184/198 186/200	188/200 190/204

Easily find your size Glove sizes table XL XXL S Μ 2 1 SIZE 2 1 XS 17 cm 17.5-19 cm S 18 cm 18.5-20 cm Μ 19 cm 19.5-21 cm cm 8 9 10 11 12 20.5-22 cm L 20 cm XL 21 cm 21-22.5 cm 22 cm 22-23.5 cm XXL To find the size quickly, align your right index finger with the red vertical Use a tape measure to measure the length of the red line and the line; the size is determined by the position of your little finger on the black circumference around the knuckles vertical line. then find the corresponding glove

Boots size table		Tip de Contraction						1 and a		
1		Forms	40	41	42	43	44	45	46	47
10	1	Length cm	26.8	27.5	28.2	28.9	29.6	30.3	31	31.7
2	2	Width cm	9.6	9.8	10	10.2	10.4	10.6	10.8	11

#### **Protective Clothing**



sherp

shin

slan

sing

terster

tersteen

terstean

terster

sign

Stere

alin

terster

CE

Jackets, trousers, leggings, dungarees, oversleeves and gloves Ultralight anti-cut protection Herrore Water-repellent Breathable Bi-stretch Multi-stretch Ventilation fabric zips Anti-cut protective zone Standard anti-cut protection Ultra-strong fabric Type approval Cut-resistance Description class 7 Z **COR**DURA -62 ÷ + sofly Jacket with anti-cut CE 1 • • • \_ protection Tree climbing • • • • • CE 1 . Trousers Professional comfort CE 1 . \_ • • • • • \_ \_ chain-resistant trousers Air-light professional CE 1 • \_ \_ • • . . • \_ . chain-resistant trousers CE Enerav k. 1 chain-resistant • • . \_ \_ \_ trousers CE Energy k.f leggings with • • • 1 --\_ \_ anti-cut protection CE Energy k.f dungarees 1 • • • with anti-cut protection **Oversleeves** with CE 0 • • • \_ anti-cut protection Universal CE \_ \_ \_ . • • \_ \_ \_ comfort jacket Professional CE brushcutter . • \_ . \_ \_ \_ \_ operator trousers 2 Mm Professional ഫി CE chain-resistant • • • • 1 . \_ -\_ aloves Universal

•



utility gloves



Premium Safety

# **Protective Clothing**

Boots														
	Description	Ultra-strong fabric	Standard anti-cut protection	Ultralight anti-cut protection	Performance fabric	<sup>9</sup> Water-repellent	Breathable	Bi-stretch fabric	Multi-stretch fabric	Ventilation zips	Type approval	Cut-resistance class	Anti-cut protective zone	
				sofly	CORDURA									
M	Chain resistant forestry boots	•	•	-	-	•	•	-	-	-	CE	2		Sheiro
	H <sub>2</sub> OUT chain- resistant forestry boots with impermeable membrane	•	•	-	-	Impermeable H2OUT	-	-	-	-	CE	2		Sheiro
1	Chain resistant forestry boots	-	•	-	-	•	-	-	-	-	CE	3		Sheiro

### Helmets, ear defenders, protective glasses and face shields

	Description	Material Shell structure	Face shield material	Noise protection	Frame material	Lenses	Type approval	
1	Professional protective helmet	ABS	Nylon mesh	26 dB	-	-	CE	sterp
1	Protective helmet	ABS	Metal mesh	23 dB	-	-	CE	terstein
	Professional protective and noise-filtering ear defenders	Plastic	-	32 dB	-	-	CE	Stellip
٥ <u>م</u>	Noise filtering ear defenders	Plastic	-	30 dB	-	-	CE	ters (2)
	Noise filtering ear defenders	Plastic	-	27 dB	-	-	CE	territen
53-	Protective spectacles	-	-	-	Clear plastic	In antifogging polycarbonate	CE	terret (2)
	Dark protective spectacles	-	-	-	Rigid plastic	Dark wrap-around, anti-scratch and anti-glare in sunlight	CE	ters (2)
~	Clear protective spectacles	-	-	-	Polycarbonate	Wrap-around, anti-scratch, clear	CE	ters (2)
A.	Super-professional mesh face shield	Plastic	Metal mesh	-	-	-	CE	ship
	Super-professional polycarbonate face shield	Plastic	Polycarbonate	-	-	-	CE	entine
2	"Plus" polycarbonate face shield	Plastic	Polycarbonate	-	-	-	CE	territen
5	"Plus" mesh face shield	Plastic	Metal mesh	-	-	-	CE	terrat (2)



#### Jacket with anti-cut protection

Extremely lightweight and breathable comfort model chain resistant jacket reinforced with abrasion resistant waterproof fabric in the areas most subject to wear. Slim fit.

	Safety	<ul> <li>Category 3 PPE</li> </ul>	ndards EN ISO 1368 inti-cut protection (se		1-11: 2003, Class 1.	
	Visibility	Large orange co visibility.	loured trim for the m	naximum daytime ar	nd night-time	sofly Land
	Fit	Excellent fit than	ks to the anti-cut fat	oric technology (sofl	y).	$\smile$
	Sizes	S	3155014A	XL	3155003A	
	01200	М	3155001A	XXL	3155004A	
		L	3155002A	XXXL	3155064	

#### **Tree climbing trousers**

Protective chain resistant trousers specifically designed and produced for tree climbing. Extremely lightweight and breathable with leg protection (180° front, 5 cm right inside leg, 5 cm left inside leg). Slim fit.



Safety	<ul><li>Category 3 PPE.</li><li>Anti-rip protection</li></ul>		EN 381-5: 1995 type ofly).	e A, Class 1.	Sherro pro Cordura
Fit		the tri-elastic stretcl om of movement.	n fabric for the maxir	mum comfort and	sofly.
Materials	• 94% polyamide,	ith SOFIGUARD tre 6% elastham (CORI ent: 50% polyamide		elastham.	
Sizes	42	3155051	50	3155055	
01200	44	3155052	52	3155056	
	46	3155053	54	3155057	
	48	3155054	56	3155058	

#### Professional comfort chain-resistant trousers

Extremely lightweight and breathable comfort model chain resistant trousers with abrasion resistant waterproof fabric in the areas most subject to wear. Leg protection (180° front, 5 cm right inside leg, 5 cm left inside leg). Slim fit.



Safety	<ul> <li>Category 3 PPE</li> <li>Anti-tear protect</li> </ul>			e A, Class 1.	Sheiro Dico Cor <mark>dura</mark>
Fit	Excellent fit than	iks to the use of bi-s	tretch fabric.		sofly
Materials		with SOFIGUARD tre 6% elastham (COR 100% polyester.			
Sizes	44	3155035	50	3155038	
01203	46	3155036	52	3155044	
	48	3155037			

### Air-light professional chain-resistant trousers

Extra lightweight and breathable professional chain-resistant trousers with 2 rear ventilation zips. Leg protection (180° front, 5 cm right inside leg, 5 cm left inside leg). Slim fit.



Safety	Category	oval, standards EN340 a y 3 PPE. 5-layer anti-cut protection		995 type A, Class 1.	
Fit	• Excellent	t fit thanks to the use of I	bi-stretch fabric		sofly.
Materials		pellent with SOFIGUARE yamide, 6% elastham.	) treatment.		
Sizes	S	3155095	XL	3155098	
	м	3155096	XXL	3155099	
	L	3155097			



#### **Energy chain-resistant trousers**

Protective trousers with 8-layer anti-cut protection. Comfortable fit. Leg protection (180° front, 5 cm right inside leg, 5 cm left inside leg). Side pockets, ruler pocket and spark plug wrench pocket.

	Safety	<ul> <li>CE EN340 and EN 381-5 approved: 1995 type A, Class 1.</li> <li>Category 3 PPE.</li> <li>Special 8-layer anti-cut protection.</li> </ul>	terreter
	Visibility	<ul><li>Orange abdominal part.</li><li>Side pockets, ruler pocket and spark plug wrench pocket, lumbar support.</li></ul>	
	Materials	<ul><li>Breathable and water repellent.</li><li>30% cotton, 70% polyester.</li><li>Certificate KWF STANDARD.</li></ul>	k.
	Sizes	S         3155090           M         3155091           L         3155092           XL         3155093           XXL         3155094	ĀĀ

#### Energy leggings with anti-cut protection

Anti-cut protective leggings designed for amateur users and for occasional chainsaw duties. Easy to put on, the waistband is adjusted by means of an elastic strip and the legs are fastened with zips at the rear. 8-layer anti-cut protection for the legs (180° front, 5 cm right inside leg, 5 cm left inside leg).



Safety	<ul> <li>CE approval, standards EN340 and EN 381-5: 1995 type A, Class 1.</li> <li>Category 3 PPE.</li> <li>Special 8-layer anti-cut protection.</li> </ul>	
Visibility	<ul><li>Orange abdominal part.</li><li>Detail of pocket.</li></ul>	Children of the second
Materials	<ul> <li>Breathable.</li> <li>33% cotton, 67% polyester.</li> <li>245 g/m<sup>2</sup>.</li> </ul>	
Sizes	Universal 001001359B	

#### Energy dungarees with anti-cut protection

Anti-cut protection dungarees, with classic workwear style and shape and 8-layer anti-cut protection. The practical bib incorporates a pocket to carry small objects and tools. Adjustable shoulder straps and side pockets.



Visibility       • Orange coloured bib. • Detail of pockets.         Materials       • Breathable, water repellent. • 30% cotton, 70% polyester.         Sizes       \$ 3155083       XL       3155086         M       3155084       XXL       3155087	Safety	Category 3 PF	CE approval, standards EN340 and EN 381-5: 1995 type A, Class 1. Category 3 PPE. Special 8-layer anti-cut protection.			
• 30% cotton, 70% polyester.	Visibility					Chuy
Sizes M 3155084 XXL 3155087	Materials					к.f ДД
M 3155084 XXL 3155087	Sizes	S	3155083	XL	3155086	
1 2155005 VVVI 2155000	01200	М	3155084	XXL	3155087	
		L	3155085	XXXL	3155088	

#### Oversleeves with anti-cut protection

Chain-resistant oversleeves designed for amateur users and for occasional chainsaw duties. The oversleeves can be donned with ease and they are adjusted by means of ties. Designed to withstand chain speeds of 16 m/sec, orange colour for high visibility and featuring anti-intrusion cuffs.



Safety	<ul><li>CE approval stan</li><li>Category 3 PPE.</li></ul>	ndard EN381-10: 1995, Class 0.	
Visibility	Orange coloured	d fabric.	
Materials	<ul> <li>Breathable.</li> <li>33% cotton, 67%</li> <li>245 g/m<sup>2</sup>.</li> </ul>	% polyester.	
Sizes	Universal	3255081	<b>F</b>



#### Universal comfort jacket

Extremely lightweight breathable comfort jacket with large orange coloured panels for optimal visibility. Excellent fit thanks to the tri-stretch fabric. Slim fit.



Safety	Category 1 PPE				ship
Visibility	<ul> <li>Large front and r night-time visibili</li> </ul>	rear orange colourec ity.	l trim for the maximu	um daytime and	Para
Materials	• 46% polyester, 3	wind-proof, breathal 37% polyamide, 15% vable sleeves, 5 pock	polyurethane, 2% e	elastham.	
Sizes	S M	3155039	XL XXL	3155042	
	M	3155040	XXL	3155043	

#### Professional brushcutter operator trousers

Protective trousers for brushcutter operators with rugged waterproofed outer fabric and front protection against impact with small size objects (such as stones, thorns, bark, and roots). 2 open hip pockets one closed side pocket.



Safety	<ul><li>Approval CE EN340.</li><li>Category 1 PPE.</li></ul>			s	
Visibility	Orange coloured	l trims.			
Materials	<ul> <li>Waterproofed fabric 33% cotton, 67% polyester.</li> <li>High strength protection at the front of the leg.</li> <li>Leg protection 30% cotton, 70% polyester.</li> </ul>				
Sizes	S	3155019	XL	3155022	
01200	М	3155020	XXL	3155023	
	L	3155021	XXXL	3155078	

#### Chain-resistant gloves

Designed to protect the most exposed parts of the body from the risk of cuts when using a chainsaw, approved class 1 (20 m/sec). Optimum fit around the fingers to facilitate control and movement. Suitable for use with other power tools (hedgetrimmers, pruners, pruning saws), thanks to thickness and materials that prevent the penetration of thorns, chips and oil.

	Safety	<ul> <li>CE approval stan</li> <li>Category 3 PPE.</li> <li>Class 1 (20 m/se</li> </ul>		EN 381-7/99.		shipp
	Materials	<ul> <li>Fingers with com</li> <li>Palm with antivibility</li> <li>Elasticized cuff w</li> <li>Reinforcement or</li> </ul>	fort stitching and st ration insert.	d wear resistance.	lm.	
•	Sizes	S-8	3155072	XL-11	3155075	
		M-9	3155073	XXL-12	3155076	
		L-10	3155074			

#### Universal utility gloves

Comfortable, made with chamois leather palm and comfort padding, back in stretch polyester. Knitted cuff and Velcro fastener for easy on/off, maximum comfort also when worn for long periods. No cut protection is provided, so these gloves are suitable for use exclusively with tools that do not call for specific anti-cutting properties (blowers, brushcutters, rotary tillers, etc.). CE approved, mechanical properties to EN 388: abrasion resistance 3, cut resistance 1, tear resistance 2, piercing resistance 2.

No the second se	Safety	<ul> <li>CE marking, compand directive 89/6</li> <li>category 1 PPE.</li> </ul>	teugh (H)			
	Materials	<ul> <li>Back in elasticized polyester and natural leather.</li> <li>Comfort padding on palm.</li> <li>Elasticated cuffs.</li> <li>Wrist strap with Velcro.</li> <li>High strength seams stitched with cotton faced nylon thread.</li> </ul>				
	Sizes	S-8	3155029	XL-11	3155032	
		M-9	3155030	XXL-12	3155033	
		L-10	3155031			



#### Chain resistant forestry boots

Combining the characteristics of trekking boots with the safety features required by specific PPE regulations. Chain resistant certified to EN ISO 17249 Class 2 (Category 3 PPE, able to resist chain speeds of up to 24 m/sec). Flexible and comfortable, these boots assure a high level of comfort during work activities, maximising control and mobility. The boots offer excellent grip thanks to the deep channel tread pattern of the sole in anti-oil, antistatic, non-slip nitrile rubber with heat resistance up to 300°C. The H<sub>2</sub>OUT version guarantees the maximum level of impermeability thanks to the "Tepor" membrane.

	Safety	<ul> <li>CE approval standards EN ISO 17249:2 HRO-SRC, Class 2.</li> <li>Category 3 PPE.</li> </ul>	013, EN ISO 20345:2011,CL2 S3-CI-HI-
	Materials	<ul> <li>Water-repellent leather upper.</li> <li>Lining in breathable nonwoven fabric.</li> <li>High-strength fabric anti-piercing sole</li> <li>8-ply chain protection from top of foc</li> </ul>	
		Standard version	H₂OUT version
Standard	Sizes	40 001001419A 44 001000978C	40 3655001 44 3655005
	01200	41 001000975C 45 001000979C	41 3655002 45 3655006
est Miste		42 001000976C 46 001001420A	42 3655003 46 3655007
H₂OUT		43 001000977C 47 001001421A	43 3655004 47 3655008 Standard H <sub>2</sub> OUT

#### Chain resistant forestry boots

Rugged high boots in rubber for safe use of chainsaws. Protection from cutting, crushing and piercing thanks to the steel toe cap, chain guard protection covering the entire upper and anti-piercing sole plate made of high strength fabric. The boots offer excellent grip thanks to the deep channel tread pattern of the sole in anti-oil, antistatic, non-slip nitrile rubber with heat resistance up to 300°C.

	Safety	<ul><li>CE approval stan</li><li>Category 3 PPE.</li><li>KWF PROF certification</li></ul>		7, EN 345-2 1996 SB	- E, Class 3.	shënp pro
	Materials	<ul> <li>Outer in rubber with non-slip rubber sole with deep cleated tread.</li> <li>Breathable fabric lining and absorbent felt footbed.</li> <li>Protective steel toecap, anti-piercing sole plate and ankle guard.</li> <li>Chain protection on top of foot and on shin.</li> </ul>				<b>E</b>
	Sizes	41	001001079A	44	001001082A	M
	0.200	42	001001080A	45	001001083A	
		43	001001081A			

#### **Professional protective helmet**

For the maximum protection of the head and face, ideal for jobs carried out at ground level. Lightweight, comfortable and ventilated. Adjustable face shield, side ventilation openings, integral rain channel and large-size pre-moulded nylon shield. Individually adjustable removable ear protectors.



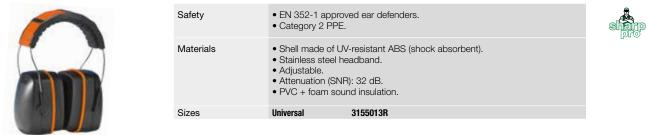
#### **Protective helmet**

Helmet with mesh face shield and ear defenders.



### Professional protective and noise-filtering ear defenders

Professional ear defenders for maximum hearing protection, 32 dB attenuation.



Premium Safety

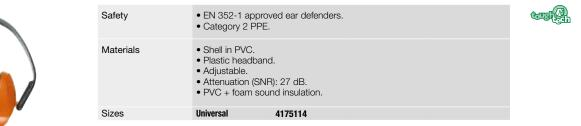
#### Noise filtering ear defenders

Ear defenders for excellent hearing protection, 30 dB attenuation.

	Safety	<ul><li>EN 352-1 approv</li><li>Category 2 PPE.</li></ul>		terreiten
10 p	Materials	<ul> <li>Shell in ABS.</li> <li>Plastic + stainles:</li> <li>Adjustable.</li> <li>Attenuation (SNF</li> <li>PVC + foam source</li> </ul>	3) 30 dB.	
	Sizes	Universal	001000835	
No.				

#### Noise filtering ear defenders

Ear defenders for excellent hearing protection, 27 dB attenuation.



#### **Protective spectacles**

Lightweight and ergonomic protective spectacles, wrap-around protection.



Safety	<ul><li> EN 166 approved</li><li> Optical class 1.</li></ul>	d protective spectacles.	tergitzah
Materials		rcarbonate lens, direct ventilation. Igth: Lens B - Frame F.	
Sizes	Universal	3055016	

#### **Dark protective spectacles**

Versatile, lightweight and ergonomic protective spectacles, dark lens.



Safety	<ul><li>EN 166 appr</li><li>Optical class</li></ul>	roved protective spectacles. s 1.	tergiten
Materials	soft silicone	d anti-scratch lens, dark, anti-glare in sunlight, nose pads. strength: Lens FT - Frame FT.	
Sizes	Universal	3155026R	



Premium Safety

## **Protective Clothing**

#### **Clear protective spectacles**

Versatile, lightweight and ergonomic protective spectacles, clear lens.

-		
	-	1
1		7

Safety	<ul><li> EN 166 approved</li><li> Optical class 1.</li></ul>	d protective spectacles.	te uzi (A
Materials	<ul> <li>Wrap-around clear temple arms.</li> <li>Mechanical strengt</li> </ul>	anti-scratch lens, anti-glare in sunlight, flexible silicone h: Lens S - Frame S.	
Sizes	Universal	3155027R	

#### Super-professional mesh face shield

Professional lightweight ergonomic face shield for the maximum safety, mesh shield.



Safety	• EN 1731-S ap	proved.	shanp
Materials	<ul><li> PVC structure,</li><li> Foam brow ba</li></ul>	, replaceable and adjustable metal mesh face shield. Ind.	DIQ
Sizes	Universal	001000939A	

#### Super-professional polycarbonate face shield

Lightweight professional ergonomic face shield for the maximum safety, polycarbonate shield.



Safety	<ul><li>EN 166 approve</li><li>Optical class 1, r</li></ul>	d. nechanical strength B.	Slap
Materials	<ul><li>PVC structure, polycarbonate face shield, antifogging, adjustable, replaceable.</li><li>Foam brow band.</li></ul>		
Sizes	Universal	001000940A	

#### "Plus" polycarbonate face shield

Lightweight ergonomic face shield for the maximum safety, polycarbonate shield.



Safety	<ul><li>EN 166 approved.</li><li>Optical class 1, mechanical strength B.</li></ul>		tersteen
Materials	<ul><li>PVC structure, polycarbonate face shield, antifogging, adjustable, replaceable.</li><li>Foam brow band.</li></ul>		
Sizes	Universal	001000942A	

#### "Plus" mesh face shield

Lightweight ergonomic face shield for the maximum safety, mesh shield.

ę

ſ



Safety	<ul><li>EN 1731-F approved.</li><li>Optical class 1, mechanical strength B.</li></ul>	
Materials	<ul><li>PVC structure, metal mesh face shield, adjustable, replaceable.</li><li>Foam brow band.</li></ul>	
Sizes	Universal 001000941A	

Nothing but the best consumables to keep your machines running smoothly.

Tleo-Mac

63

IIII



# Lubricants and sundry Accessories

NO.

### Lubricants



#### Alkilate petrol for 4 stroke engines and Special mixture for 2-stroke engines

**OLEO-Alkilate** is a highly refined petrol specifically formulated for 4-stroke engines. **OLEO-Mix Alkilate** is a mixture for 2-stroke engines made from alkylate petrol and biodegradable\* synthetic oil compliant with API TC, JASO FC and ISO L-EGD standards. This fuel is premixed and hence ready for use.

\* Tested to CEC-L-33-A-93 (80% in 21 days) and OECD 301E (64%).

These fuels contain 10 times less harmful substances than traditional petrol and less than 0.1% benzene and other harmful aromatic hydrocarbons and are therefore less hazardous for health and for the environment. The fuels guarantee: high performance and longer engine life. Extremely pure and stable, the fuels have a long shelf life (up to 4 years in sealed containers with no loss of performance).

	-0	OLEO-Mix Alkilate – 5 I container	3555004
Stand and a	-	OLEO-Alkilate – 5 I container	3555014
New Constant	Not available on all markets.		

#### **PROSINT 2 EVO special oil for 2-stroke engines**

Special synthetic ester-based lubricant, expressly formulated for high-performance 2-stroke engines. Special oil for use at 2% (50:1). Effective lubrication at high temperatures. Low emissions, reduced wear and clean engine. Exceeds API TC, JASO FC and ISO-L-EGD specifications Its pre-fluidified composition makes preparing the mixture easy. Colour: dark red. Pack: carton 20 pcs x 100 ml or 12 pcs x 1 l or 4 pcs x 5 l.



#### EUROSINT 2 EVO special oil for 2-stroke engines

Special oil with 100% synthetic esters. Used at 2% (50:1), this oil is ideal for the lubrication of competition or high performance two-stroke motors. High-resistance lubricating film at high temperatures and excellent anti-wear characteristics. Particularly indicated for exhaust catalysts by virtue of its low smokiness and ash content. Exceeds API TC, JASO FC/FD and ISO-L-EGD specifications. Colour: dark blue. Pack: carton 20+20 pcs x 100 ml or 12 pcs x 11.



1 I can	3555027
1 litre bottle with measure	3555028

#### Special oil for 4-stroke engines - SAE 10 W - 30

Highly refined SAE 10 W - 30 grade mineral oil, specifically formulated and developed for 4-stroke air- and water-cooled engines designed for gardening sector applications. Mineral type engine oil containing a special combination of additives that give excellent detergent/ dispersant, antioxidant, anticorrisive, and anti-wear properties. Exceeds API SG/CE, MIL - L - 2104 D, MIL - L - 46152 C specifications. Pack: carton 16 pcs x 600 ml. Minimum order: 1 carton.



001001550	600 ml can
3555024	200 l drum



# Lubricants



### CHAIN LUBE guide bar and chain protector

A compound formulated expressly for the protection of guide bars and chains, based on a balanced blend of oils which are specially resistant to low temperatures. Easily biodegradable. Special additives guarantee appreciable protection against wear and seizure. Good viscosity and pour point. Pack: carton of 12 pcs x 1 l or 4 pieces x 5 l. Minimum order: 1 carton.

		1 I can	3555010
		5 I can	3555009
Chinese Locher	Transfer States ()	20 l drum	3555015
		200 l drum	3455013
Aller Aller			

#### **Special grease**

Special high quality lithium grease with molybdenum bisulphide for bevel gear pairs, elastic couplings, hedgetrimmer transmissions, earth auger gear reducers. Recommended for use with all mechanical parts subject to high loads. Exceeds ISO 6743-9; DIN 51825 KPF 2K - 30 specifications. Special grease/125 g tube. Pack: carton. Quantity per carton: 24. Minimum order: 2 cartons. Each equipped with dispenser nozzle and slot for display fixture.

		125 g tube	001000677B
A.	10.0		
	-		

#### ADDITIX 2000 special additive for petrol and diesel fuels

Special additive, ideal for treatment of 2-stroke mixture and leaded or unleaded petrol. Prevents deterioration of fuel for at least 12 months and protects from oxidation. Facilitates engine starting, keeps fuel system clean, and protects against rust and corrosion. Pack of 24 x 125 ml bottles. One full doser cap is sufficient for 5 l of petrol.



#### Multipurpose concentrated degreasing detergent

High concentration detergent to obtain excellent results in the cleaning of heavily fouled surfaces such as mechanical parts, engines, tools for gardening, agriculture, and forestry, bicycles and motorcycles. 500 ml bottle with spray dispenser. Pack containing 12 pcs x 500 ml or 4 pcs x 5 l. Minimum order: 1 carton.



500 ml bottle	001101009A
5-litre can	001101222

### **Sundry Accessories**

#### 2-stroke mixture/oil hose

Resistant to UV radiation and deterioration caused by petrol. Pack: loose.

ø 3.2 x 6.4 mm - length 1 m	005100921A
ø 3 x 5 mm - length 1 m	005101079R

#### Starting rope spools

High-strength diamond braided nylon rope for maximum resistance to strain and fraying. Pack: loose.



ø 2.5 mm - 100 m	3503121
ø 3.0 mm - 100 m	3503015
ø 3.5 mm - 100 m	005101050
ø 4.0 mm - 100 m	006101034

#### Fuel/oil can

Fuel/oil can, BAM approved, for transporting in the car; red plastic dual purpose can: 6 | petrol + 3 | oil - professional type with graduated scale. Pack: loose.



#### Fuel/oil can

Fuel can

Fuel can, approved for transporting fuel on the road by the SNCH accreditation agency in compliance with the applicable United Nations standard. Equipped with a flexible extension spout for optimal refueling in all conditions and a "level band" for rapid identification of the remaining fuel level; max capacity 5L. Top quality fuel can, suitable for professional and private use. Pack: carton.



5 I fuel can

4175169A

3355004A

### Extension cords to (E - VDE - IMQ standards

Available in various different versions to work easily in the vicinity of the home using electric power tools. 250 V/10 A cable 25 m - 3 x 1 mm<sup>2</sup>. Pack: bag.



With Italian plug and Schuko receptacle	001000865
Schuko receptacle	3044102

#### Funnel

Plastic funr



nnel complete with filter mesh; protects the en	gine from impurities in the oil. Pack: bag.	
	Funnel	003401054R

#### **Combination wrenches**

To remove spark plugs. Also features screwdriver tip for chainsaw chain tensioning. Pack: loose.



	5	
19 mm with bar		301000129
17 x 19 mm		2304009R
14 x 21 mm		2304022
10 x 19 mm		2304029
13 x 16 mm		2304017
13 x 19 mm		2304073
19 x 21 mm		66060414



# **Sundry Accessories**



### Spark plugs

A comprehesive range of spark plugs, expertly developed for the full range of high performance 2 and 4 stroke engines. A combination of innovative materials and special manufacturing methods will guarantee optimum starting, efficient combustion and lower fuel consumption, prolonging the life of the engine and other moving parts. In addition, the use of high quality oils like **PROSINT 2 EVO** and **EUROSINT 2** ensures that there are fewer unburned residues from combustion, signifying improved performance and less maintenance.

			17 - 3									
<b>–</b> "		1	2	3	TORCH	N	ЗK	CHAN	IPION	EN	KER	Quantity
Family	Model	mm	pitch	mm	Model	Code	Model	Code	Model	Code	Model	Pack pcs
	925 - 935 - 936 - 937 - 938 - 940 - 941 - 946 951 - 956 - 962 - 970 - 971 - 999 - GS 260 GS 35 - GS 350 - GS 37 - GS 370 - GS 371 GS 410 - GS 411 - GS 45 - GS 451	19	M14 x 1,25mm	9,5		3055114	BPMR6A	3055101	RCJ-7Y			10
	GSH 51 - GSH 56 - GSH 510 - GSH 560	19	M14 x 1,25mm	9,5	L8RTF			3055104R	RCJ-6Y			10
	947 - 952 - GS 520	19	M14 x 1,25mm	9,5		3055115	BPMR7A	3055104R	RCJ-6Y			10
Chainsaws	932	19	M14 x 1,25mm	9,5				50030297R	RCJ-8Y			8
	GST 250 - GST 360 - GS 44 - GS 440	16	M10 x 1mm	9,5		3055120	CMR7A					10
	GS 650	19	M14 x 1,25mm	9,5		3055118	BPMR8Y		RCJ-4			10
	965 HD - 985 HD - 980 - 981 - GS 936 GS 720 - GS 820	19	M14 x 1,25mm	9,5		3055118	BPMR8Y					10
	GS 936 - GS 940	16	M10 x 1mm	9,5		3055113	CMR6A					10
Pruners	PP 250 - PPX 250	19	M14 x 1,25mm	9,5		3055115	BPMR7A	3055104R	RCJ-6Y			10
Pruners	PP 270 - PPX 270 - PPX 271	16	M10 x 1mm	9,5		3055120	CMR7A					10
	HT 26 - HT 26 S - HT 27 - HT 27 S - HT 27 L HC 260 XP - HC 275 XP - HCS 275 XP	19	M14 x 1,25mm	9,5		3055115	BPMR7A	3055104R	RCJ-6Y			10
Hedgetrimmers	HC 255 - HC 265 XP - HC 280 XP - HCS 280 XP BC 280 H - BC 240 H - BC 240 HL - HC 246 P HC 247 P - HCS 247 P	16	M10 x 1mm	12,7 *		3055112	CMR7H					10
Blowers	BV 162 - BV 300 - BV 270 - BV 270 BP	19	M14 x 1,25mm	9,5		3055114	BPMR6A	3055101	RCJ-7Y			10
Diowers	BV 126	19	M14 x 1,25mm	9,5		3055115	BPMR7A	3055104R	RCJ-6Y			10
Multimate	Engine unit	19	M14 x 1,25mm	9,5		3055115	BPMR7A	3055104R	RCJ-6Y			10
	725 - 725 D - 725 ERGO	19	M14 x 1,25mm	9,5		3055115	BPMR7A	3055104R	RCJ-6Y			10
	BC 400 - BC 430 - BC 431 - BC 450 - BC 530 BC 550 MASTER - BCF 430 - BCF 431 BCF 450 - BCF 530	19	M14 x 1,25mm	9,5		3055118	BPMR8Y					10
	BCH 40 - BCH 400	19	M14 x 1,25mm	9,5	L8RTF			3055104R	RCJ-6Y			10
	SPARTA 25	19	M14 x 1,25mm	9,5	Lonn	3055114	BPMR6A	3055101	RCJ-7Y	3055109	FSC75PR	10
	SPARTA 250	19	M14 x 1,25mm	9,5		3055118	BPMR8Y	0000101	RCJ-4	0000100	10070111	10
Brushcutters	BC 270 - BC 280 - BC 280 H - BC 300 BC 300 D - BC 320	16	M14 x 1,25mm M10 x 1mm	9,5 9,5		3055120	CMR7A		NUJ-4			10
	BC 22 - BC 24 - BC 220 - BC 240 - BC 250	16	M10 x 1mm	12,7 *		3055112	CMR7H					10
	730 - 735 - 740 - 741 - 750 - 746 - 753 - 755 MASTER BC 350 - BC 380 - BC 420 - 435 BP 440 BP - 441 BP - BCF 420 ERGO - 446 BP 453 BP ERGO - SPARTA 37 - SPARTA 38 SPARTA 42 - SPARTA 44 - SPARTA 370 SPARTA 380 - SPARTA 381 - SPARTA 440 SPARTA 441 - OM 36 - OM 43	19	M14 x 1,25mm	19		3055115	BPMR7A	3055104R	RCJ-6Y			10
Engines for:	B&S: 450 - 550 - 575EX - 675EXI - 675IS - 750 800 - 850	16	M14 x 1,25mm	19				3055122	RC12YC			10
Lawnmowers Flail mowers Garden Tractors	HONDA: GCV 160 - GXV 160 - GCV 190 GP 160 - GX 160 - GX 200 - GX 270 - GX 340	21	M14 x 1,25mm	19				3055123	RN9YC			10
Transporters Rotary Tillers	EMAK: K40 - K50 - K55 - K60 - K500 - K600 K650 - K700 - K800 - K800HC - K800HT	21	M14 x 1,25mm	19				3055123	RN9YC			10
	EMAK: K1250AVD - K1450AVD - K1600AVD	16	M14 x 1,25mm	19		0055116	DDL	3055122	RC12YC			10
Water Pumps	WP 30 - WP 300	19	M14 x 1,25mm	9,5		3055118	BPMR8Y		RCJ-4			10
	SA 18 - SA 30 TLA - SA 45 - SC 33 - C19/20	19	M14 x 1,25mm	9,5		3055114	BPMR6A	3055101	RCJ-7Y			10
Backpack	AM 162	19	M14 x 1,25mm	9,5		3055114	BPMR6A	3055101	RCJ-7Y			10
Mistblowers	MB 80 - MB 800	19	M14 x 1,25mm	9,5		3055115	BPMR7A	3055104R	RCJ-6Y			10
	AM 150 - AM 180 - AM 190	19	M14 x 1,25mm	9,5		3055114	BPMR6A	3055101	RCJ-7Y			10
Backpack Sprayers	SP 126	19	M14 x 1,25mm	9,5		3055115	BPMR7A	3055104R	RCJ-6Y			10
Wheelbarrow sprayers	SC 150 - SC 180	19	M14 x 1,25mm	9,5		3055114	BPMR6A	3055101	RCJ-7Y			10
	OS 250 - OS 250 L	19	M14 x 1,25mm	9,5		3055115	BPMR7A	3055104R	RCJ-6Y			10
Shakers	OS 530 ERGO - OS 550 ERGO	19	M14 x 1,25mm	9,5		3055114	BPMR6A	3055101	RCJ-7Y			10
Rotary Tillers	MH 150 RKS - MH 180 RKS - MH 170 RKS MH 175 RK - MH 197 RK	21	M14 x 1,25mm	19				3055123	RN9YC			10
	MTL 85 R	19	M14 x 1,25mm	9,5		3055118	BPMR8Y		RCJ-4			10
Earth Augers	MTL 40 - MTL 51 - MTL 81R	19	M14 x 1,25mm	9,5		3055114	BPMR6A	3055101	RCJ-7Y			10
Powercutters	962 TTA - 963 TTA - 983 TTA - 980 TTA	19	M14 x 1,25mm	9,5		3055118	BPMR8Y		RCJ-4			10

Standard Compatible

Data and illustrations published in the catalogue are not binding where specifications of materials are concerned, given that these will always be subject to technical improvement. Technical specifications given in the catalogue are subject to change without notice, as also are directions relating to general use of the equipment.

Certain items are not available in all countries, or are available only on request.





Subject to modifications. Some models one available for certain markets only. - Mod. 001102051A - 2019



It's an Emak S.p.A. trademark 42011 Bagnolo in Piano (RE) Italy www.myoleomac.com Ywitti www.youtube.com/MyOleoMac II www.facebook.com/OleoMacItalia II www.instagram.com/OleoMacItalia